



Private School Enrollment Report

2020-2021

Student Enrollment for the Hawai'i Private Schools: 2020-2021 School Year

200 N. Vineyard Blvd., Suite 401 • Honolulu HI, 96817
Tel. 808.973.1540 • www.hais.us

Table of Contents

<i>Hawai'i Independent School Enrollment Overview</i>	<i>4</i>
Statewide Overview	4
Preschool - Grade 12 Overview.....	4
By Island	4
Oahu	4
Neighbor Islands	5
Special Purpose Schools	5
<i>Preschool – Grade 12 Graphs</i>	<i>6</i>
State of Hawai'i Independent School Enrollment Trends (Preschool – Grade 12)	6
Oahu and Neighbor Island Comparison of Enrollment Trends (Preschool – Grade 12).....	6
Oahu Independent School Enrollment Trends by District (Preschool – Grade 12)	7
Neighbor Island Independent School Enrollment Trends (Preschool – Grade 12)	7
Special Purpose Independent School Enrollment Trends (Preschool – Grade 12).....	8
<i>Preschool Overview.....</i>	<i>9</i>
Statewide.....	9
Oahu	9
Neighbor Islands	9
<i>Preschool Graphs</i>	<i>10</i>
State of Hawai'i Independent School Enrollment Trends (Preschool).....	10
Oahu and Neighbor Island Comparison of Enrollment Trends (Preschool)	10
Oahu Independent School Enrollment Trends by District (Preschool)	11
Neighbor Island Independent School Enrollment Trends (Preschool).....	11
<i>Grades K-12 Overview.....</i>	<i>12</i>
Statewide.....	12
Oahu	12
Neighbor Islands	12
<i>Grades K-12 Graphs.....</i>	<i>13</i>
State of Hawai'i Independent School Enrollment Trends (K-12)	13
Oahu and Neighbor Island Comparison of Enrollment Trends (K-12)	13
Oahu Independent School Enrollment Trends by District (K-12)	14
Neighbor Island Independent School Enrollment Trends (K-12)	14
<i>Grades K-5 Overview.....</i>	<i>15</i>

Statewide.....	15
Oahu	15
Neighbor Islands	15
Grades K-5 Graphs.....	16
State of Hawai'i Independent School Enrollment Trends (K-5).....	16
Oahu and Neighbor Island Comparison of Enrollment Trends (K-5)	16
Oahu Independent School Enrollment Trends by District (K-5)	17
Neighbor Island Independent School Enrollment Trends (K-5).....	17
Special Purpose Independent School Enrollment Trends (K-5).....	18
Grades 6-8 Overview.....	19
Statewide.....	19
Oahu	19
Neighbor Islands	19
Grades 6-8 Graphs.....	20
State of Hawai'i Independent School Enrollment Trends (6-8).....	20
Oahu and Neighbor Island Comparison of Enrollment Trends (6-8)	20
Oahu Independent School Enrollment Trends by District (6-8)	21
Neighbor Island Independent School Enrollment Trends (6-8).....	21
Special Purpose Independent School Enrollment Trends (K-5).....	22
Grades 9-12 Overview.....	23
Statewide.....	23
Oahu	23
Neighbor Islands	23
Grades 9-12 Graphs	Error! Bookmark not defined.
State of Hawai'i Independent School Enrollment Trends (9-12).....	24
Oahu and Neighbor Island Comparison of Enrollment Trends (9-12)	24
Oahu Independent School Enrollment Trends by District (9-12)	25
Neighbor Island Independent School Enrollment Trends (9-12).....	25
Special Purpose Independent School Enrollment Trends (9-12).....	26
Appendix A: Schools by Geographic Region and Grade Levels Served	27
Appendix B: Enrollment by Grade Level and Geographic Region	28

Hawai'i Independent School Enrollment Overview

Statewide Overview

This report accounts for all HAIS member preschool through grade 12 schools, as well as two non-member schools. HAIS higher education members are not included. The 97 licensed and/or accredited schools included in the 2020-2021 report, account for a total enrollment of 32,849 students in preschool through 12th grade, which is a decrease of 1,013 students (-2.99%) from last year's total of 33,862. Preschools account for the largest enrollment loss, indicating a 22.57% decrease in enrollment largely due to the COVID-19 Pandemic and subsequent DHS Guidelines. Conversely, there is a slight increase in overall student enrollment of .07% in grades K through 12. Neighbor Island K-12 schools saw the greatest increase in student enrollment, experiencing an increase of 4.94%. The grade level analysis revealed that grades K-5 experienced the most significant overall increase of 3.14% across all islands, while grades 6-8 experienced a 3.06% overall decrease and grades 9-12 a .59% decrease in student enrollment.

The following schools from Oahu are not included in this year's report due to closure, change in nonprofit status or lack of data provided: Playmate Kindergarten Day Care Center & Grade School Ltd., St. John the Baptist Catholic School, Central Christian School, and Our Lady of Perpetual Help. 267 students were affected by these school closures.

Non-member schools included in this report include American Renaissance Academy and St. Anthony School, Maui

Preschool - Grade 12 Overview

By Island (A complete list of schools by geographic region and grade levels served can be found in Appendix A)

Oahu:	64 schools	Includes 2 special purpose schools
Hawai'i:	14 schools	
Maui:	13 schools	Includes 1 special purpose schools
Kauai:	5 schools	
Molokai:	1 school	
TOTAL:	97 schools	

Oahu

- Honolulu district reported 18,306 students, a decrease of 538 (-2.86%) from last year's total of 18,844.
- Central district reported 2,130 students, a decrease of 238 (-10.05%) from last year's total of 2,368.
- Leeward district reported 2,155 students, a decrease of 294 (-12%) from last year's total of 2,155.

- Windward district reported 2,393 students, a decrease of 82 (-3.31%) from last year's total of 2,475.

27 schools reported enrollment the same or increasing. 37 schools reported a decrease in enrollment.

Of Oahu Schools with decreasing enrollments:

- 12 had decreases of less than 5%
- 4 had decreases of 5.1% - 10%
- 12 had decreases of 10.1% - 20%
- 9 had decreases of more than 20%

In total, Oahu preschool – grade 12 schools reported enrollment of 24,984, down 1,152 students (-4.41%) from last year's total of 26,136.

Neighbor Islands

- Hawai'i reported 3,287 students, a decrease of 7 (-.21%) from last year's total of 3,294.
- Maui reported 3,287 students, a decrease of 4 (-.12%) from last year's total of 3,280.
- Kauai reported 912 students, an increase of 182 (24.93%) from last year's total of 730.
- Molokai reported 34 students, a decrease of 4 (-10.53%) from last year's total of 38.

20 schools reported enrollment remaining the same or increasing. 13 reported decrease in enrollment.

Of neighbor island schools with decreasing enrollments:

- 5 had decreases of less than 5%
- 0 had a decrease of 5.1%-10%
- 4 had decreases of 10.1% - 20%
- 4 had decreases of 20%

In total, neighbor island preschool – grade 12 schools reported enrollment of 7,509, up 167 students (2.27%) from last year's total of 7,342.

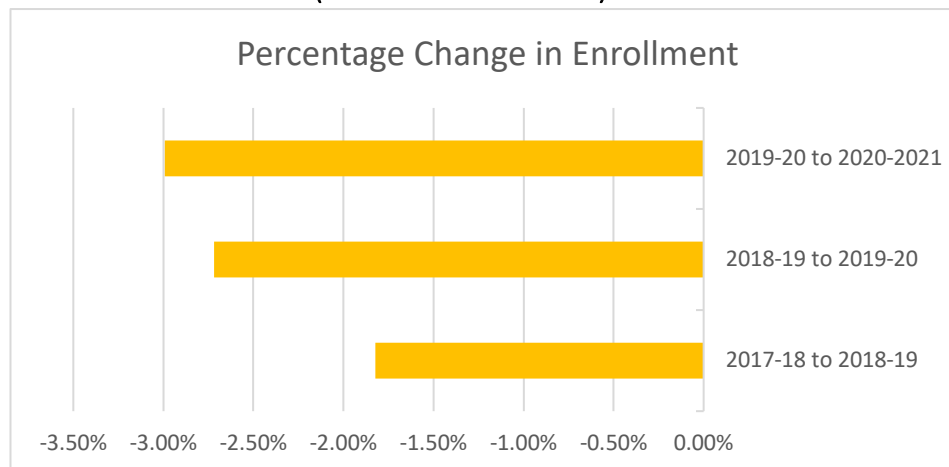
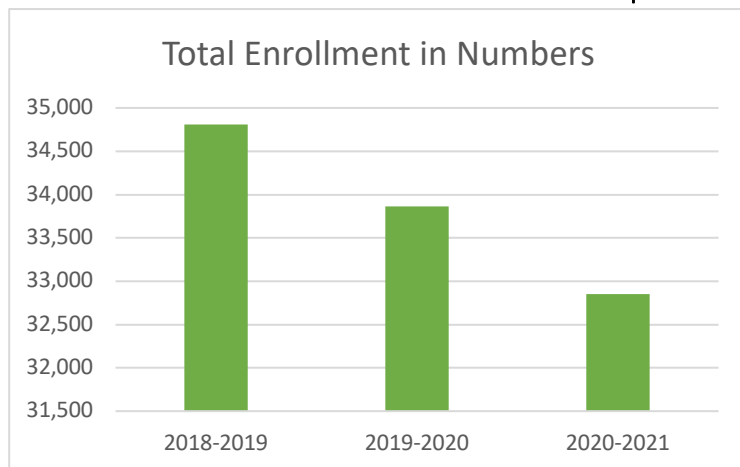
Note: Kauai Christian School was included on this year's enrollment report but was not included in previous years. This accounts for an additional 156 students.

Special Purpose Schools

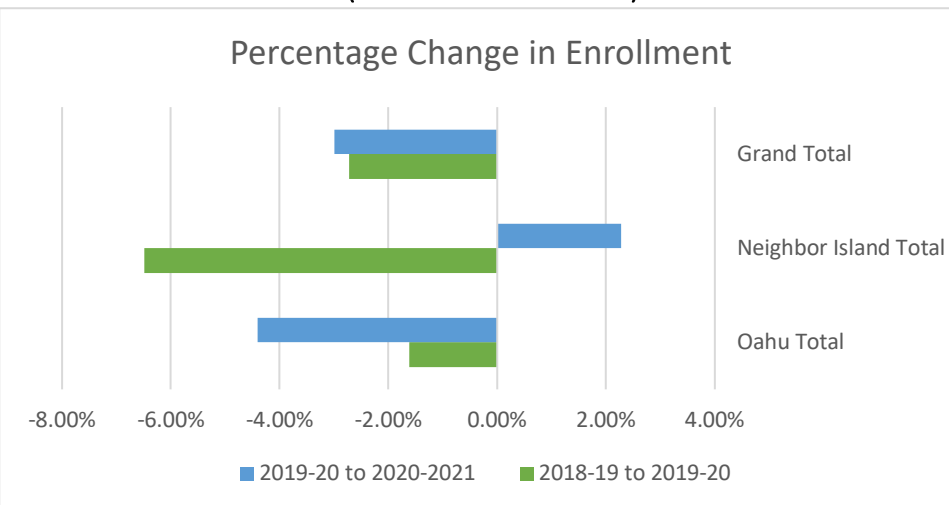
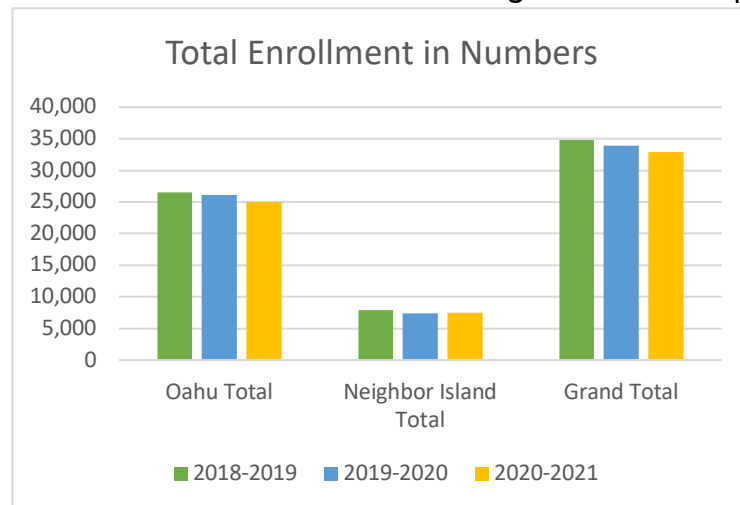
Three "special purpose" schools reported enrollment of 356 students, down 28 students (-7.29%) from last year's total of 384 students. These schools include Assets School (Oahu), Variety School (Oahu), Horizons Academy (Maui).

Preschool – Grade 12 Graphs

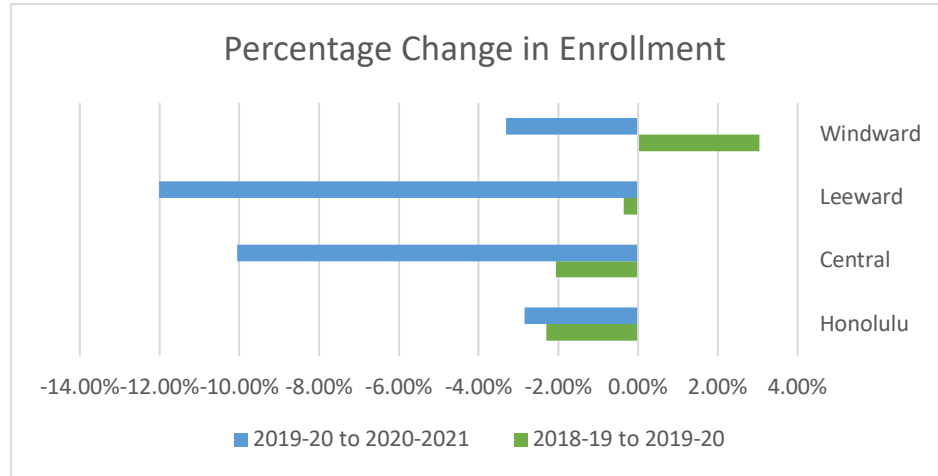
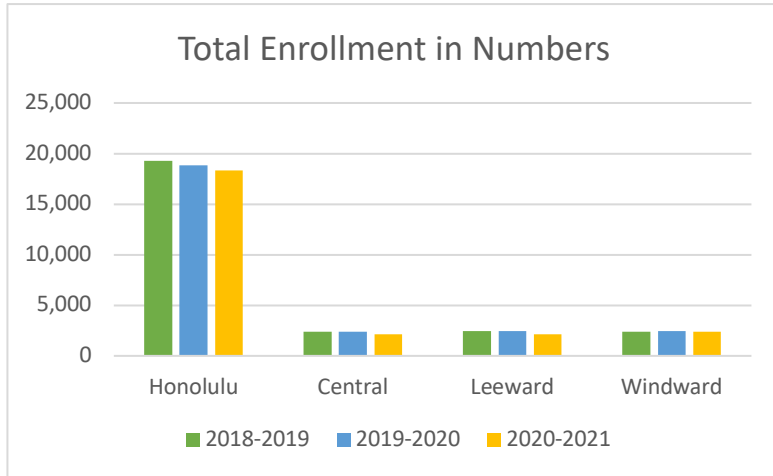
State of Hawai'i Independent School Enrollment Trends (Preschool – Grade 12)



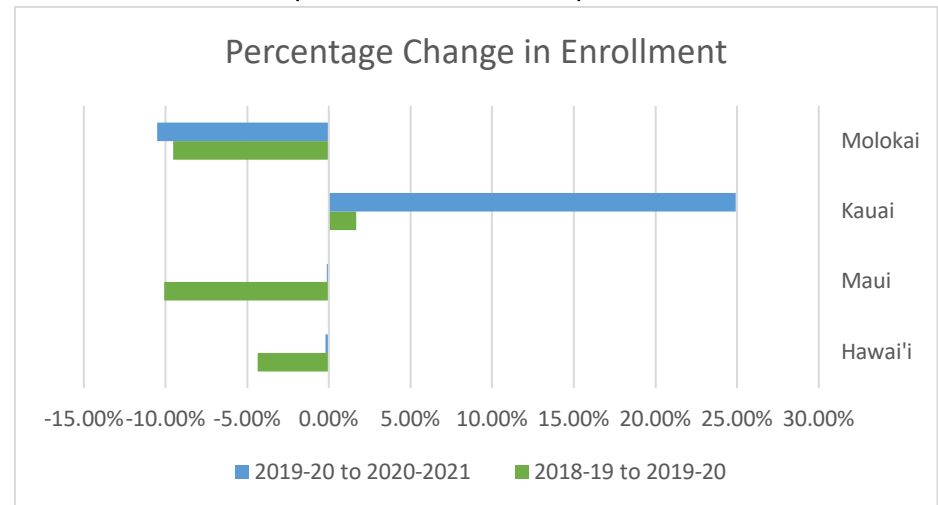
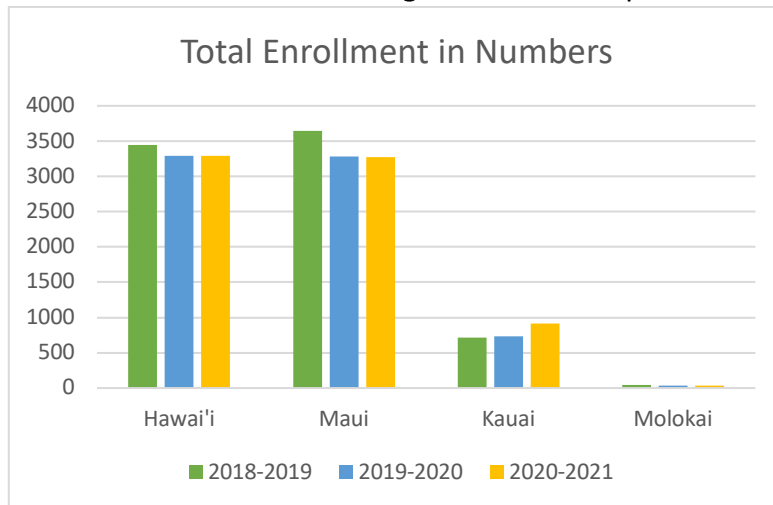
Oahu and Neighbor Island Comparison of Enrollment Trends (Preschool – Grade 12)



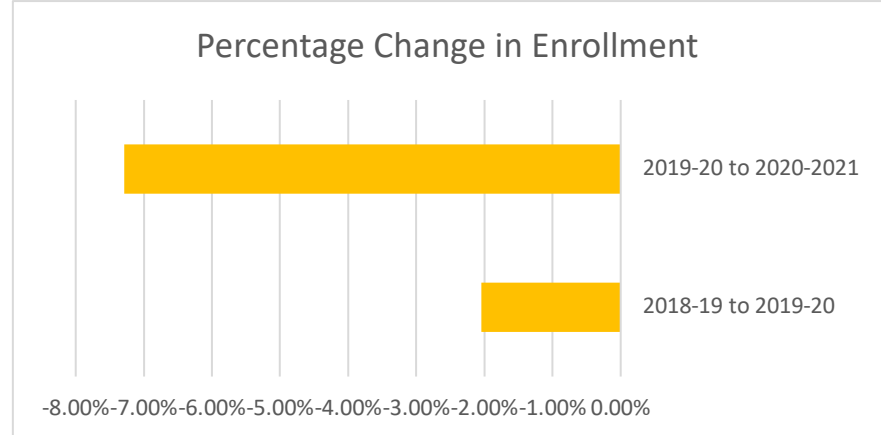
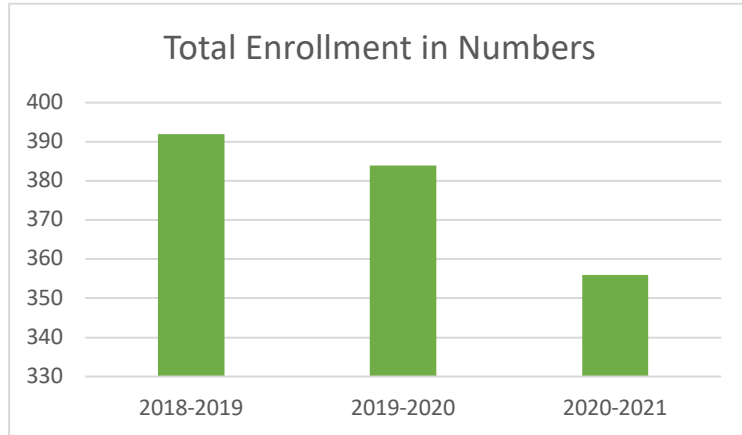
Oahu Independent School Enrollment Trends by District (Preschool – Grade 12)



Neighbor Island Independent School Enrollment Trends (Preschool – Grade 12)



Special Purpose Independent School Enrollment Trends (Preschool – Grade 12)



Preschool Overview

Statewide

During the 2020-2021 school year, Hawai'i's preschools reported a total enrollment of 2,542 students, down 741 (-22.57%) from last year's total of 3,283. The loss of preschool students was largely due to the impact of the COVID-19 Pandemic and subsequent regulations and DHS Guidelines.

Note: Only schools that were open during the 2020-2021 school year were included in this section of the report.

Oahu

- Honolulu district reported 1,008 students, a decrease of 230 (-18.58%) from last year's total of 1,238.
- Central district reported 354 students, a decrease of 123 (-25.79%) from last year's total of 477.
- Leeward district reported 280 students, a decrease of 146 (-34.27%) from last year's total of 426.
- Windward district reported 332 students, a decrease of 82 (-19.81%) from last year's total of 414.

In total, Oahu schools reported enrollment of 1,974 students, a decrease of 581 (-22.74%) from last year's total of 2,555.

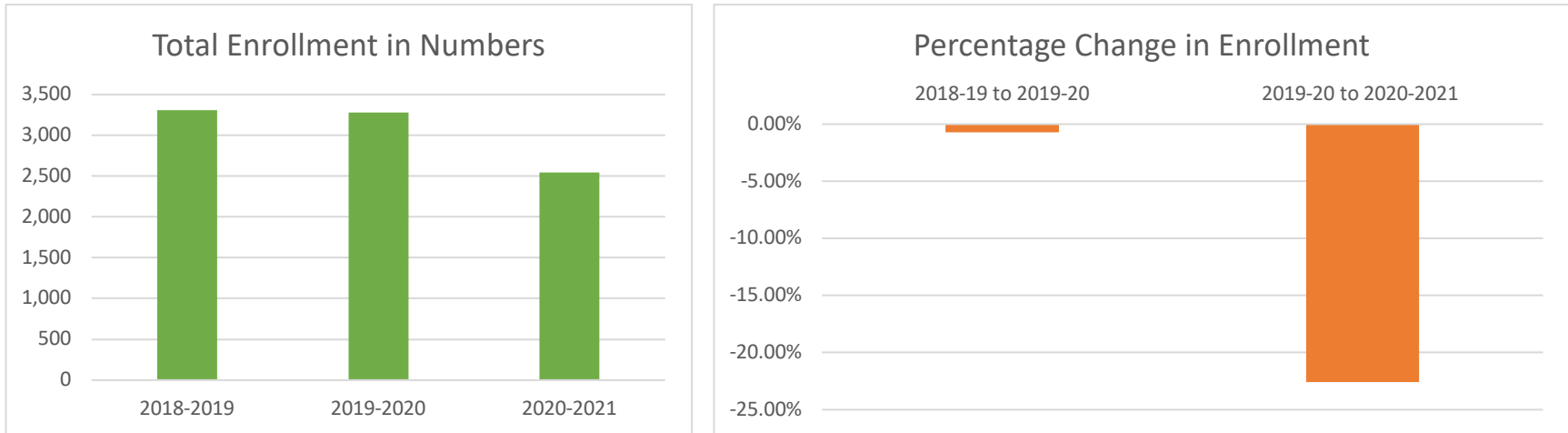
Neighbor Islands

- Hawai'i reported 178 students, a decrease of 96 (-35.04%) from last year's total of 274.
- Maui reported 254 students, a decrease of 81 (-24.18%) from last year's total of 335.
- Kauai reported 136 students, an increase of 17 students (14.29%) from last year's total of 119.

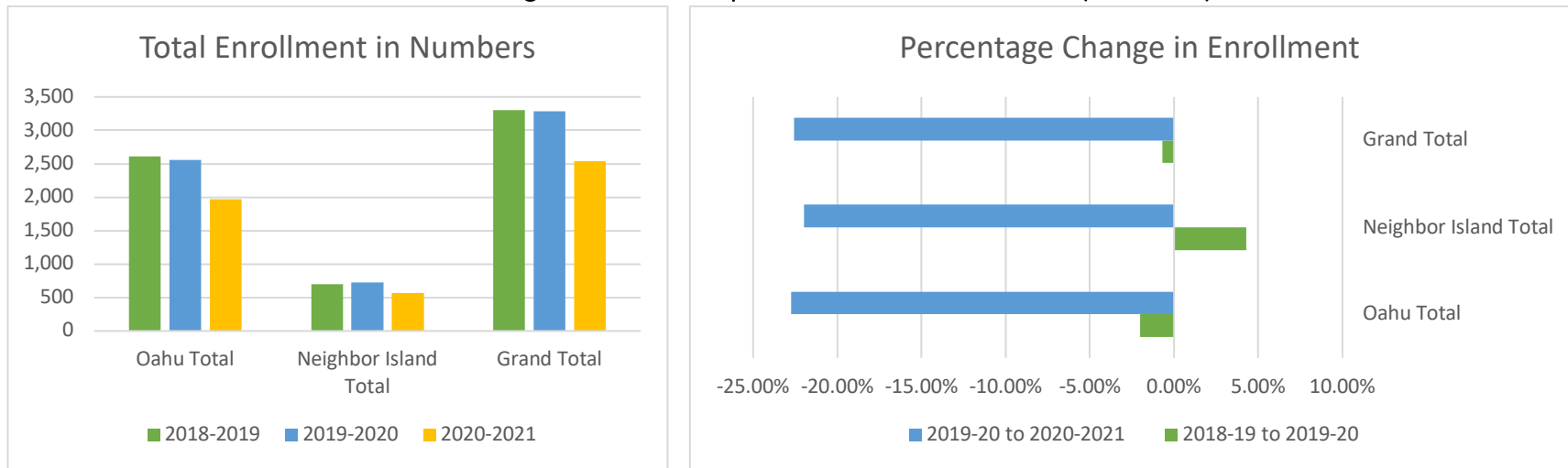
In total, neighbor island schools reported enrollment of 568, a decrease of 160 students (-12.98%) from last year's total of 728.

Preschool Graphs

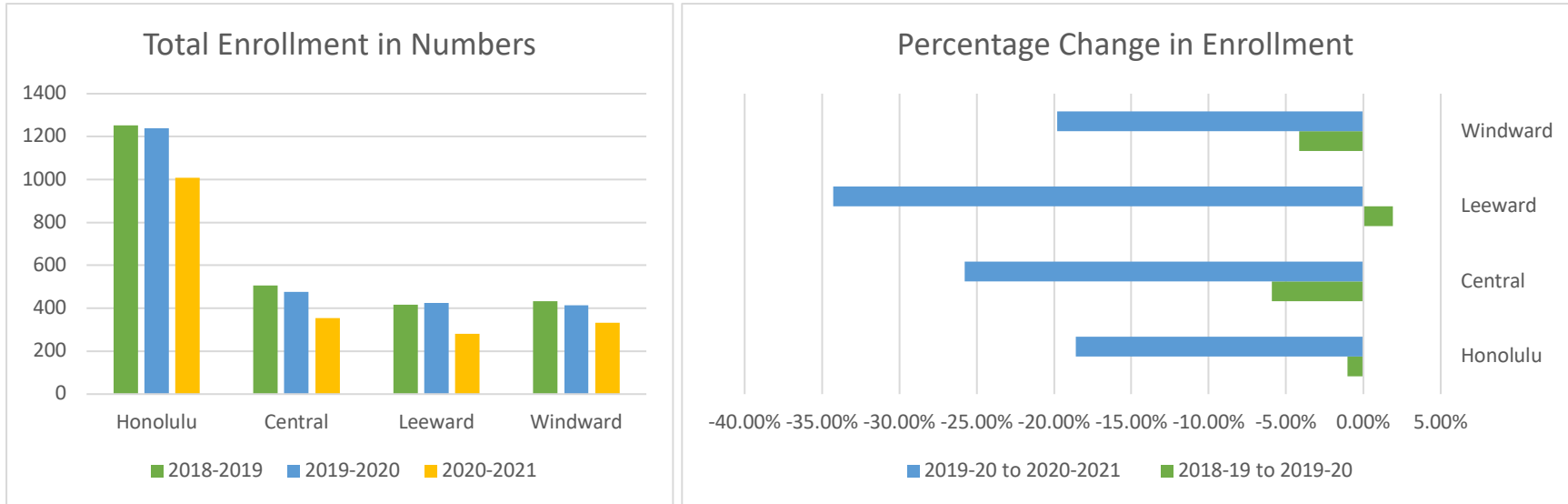
State of Hawai'i Independent School Enrollment Trends (Preschool)



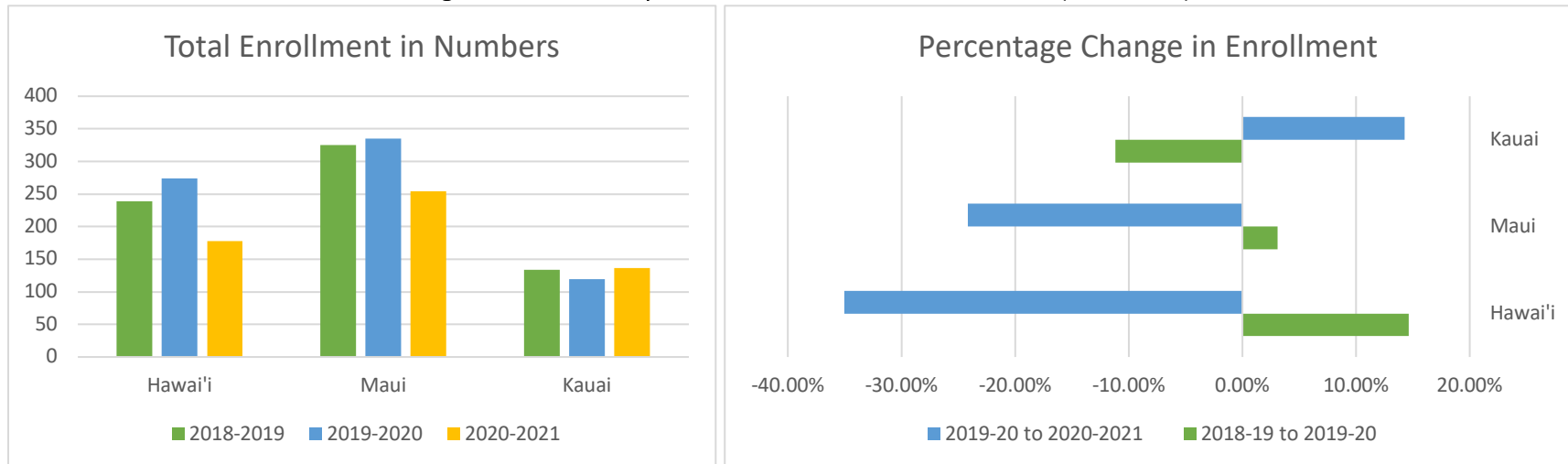
Oahu and Neighbor Island Comparison of Enrollment Trends (Preschool)



Oahu Independent School Enrollment Trends by District (Preschool)



Neighbor Island Independent School Enrollment Trends (Preschool)



Grades K-12 Overview

Statewide

During the 2020-2021 school year, Hawai'i's schools with grades K through 12 reported a total enrollment of 30,306 students, up 22 (.07%) from last year's total of 30,284. *Note: Only schools that were open during the 2020-2021 school year were included in this section of the report.*

Oahu

- Honolulu district reported 17,298 students, a decrease of 191 (-1.09 %) from last year's total of 17,489.
- Central district reported 1,776 students, a decrease of 51 (-2.79%) from last year's total of 1,827.
- Leeward district reported 1,875 students, a decrease of 34 (-1.78%) from last year's total of 1,909.
- Windward district reported 2,061 students, which is equal to last year's total of 2,061.

In total, Oahu schools reported enrollment of 23,010, down 276 students (-1.19%) from last year's total of 23,286.

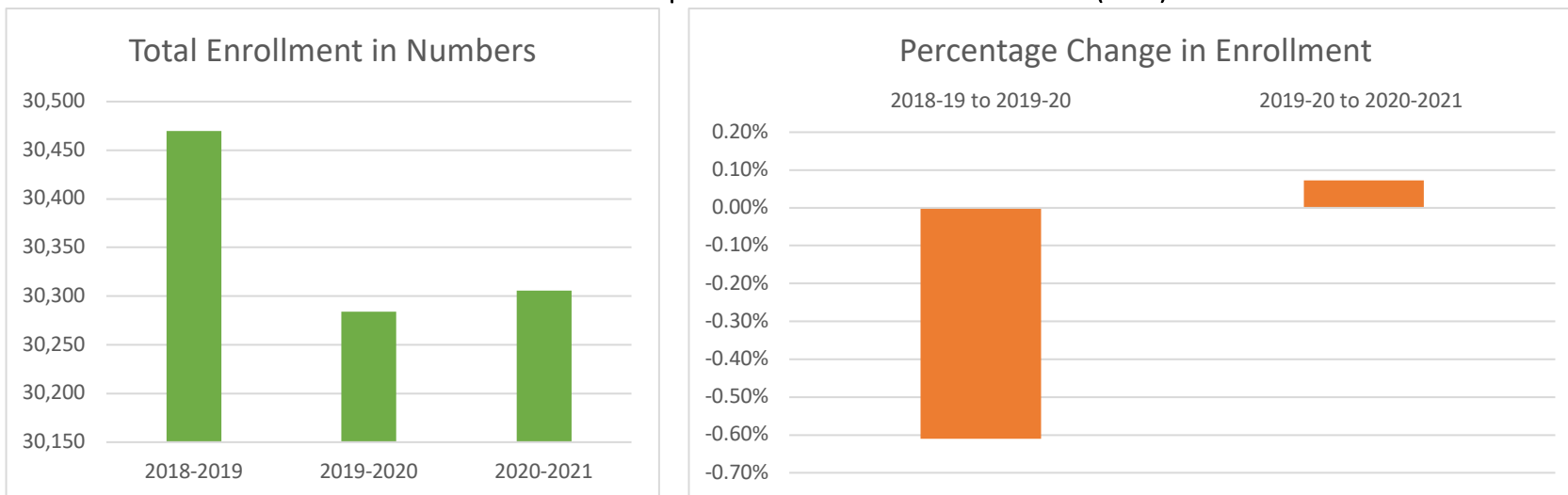
Neighbor Islands

- Hawai'i reported 3,109 students, an increase of 89 (2.95%) from last year's total of 3,020.
- Maui reported 3,022 students, an increase of 77 (2.61%) from last year's total of 2,945.
- Kauai reported 776 students, an increase of 165 (27%) from last year's total of 611.
- Molokai reported 34 students, a decrease of 4 students (-10.53%) from last year's total of 38.

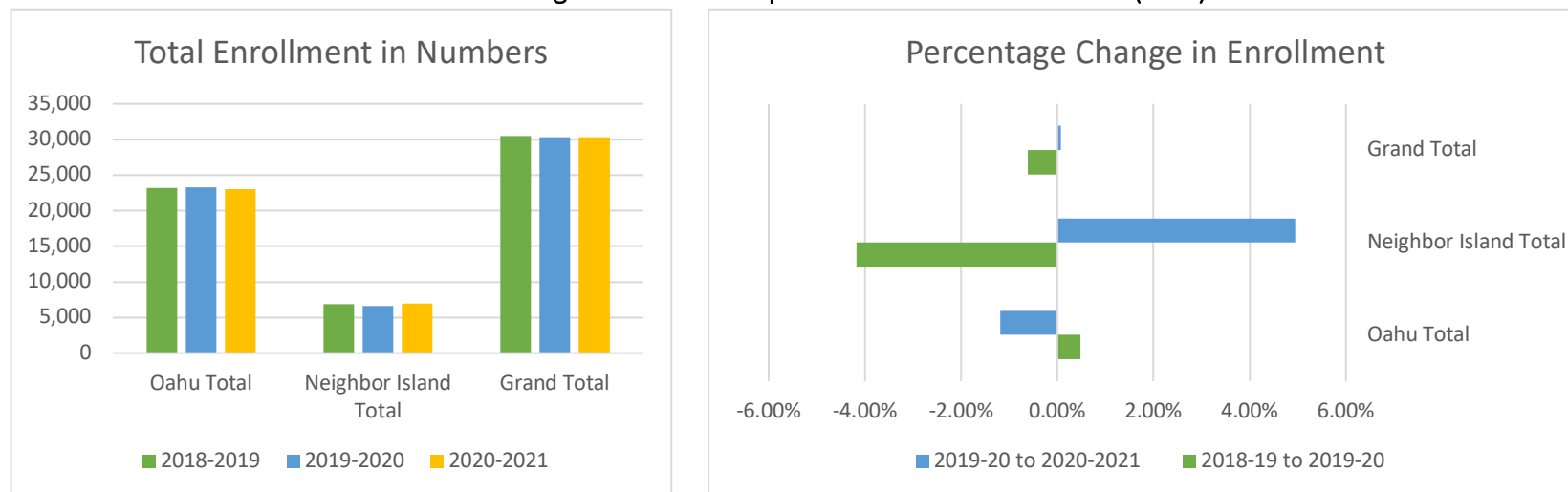
In total, neighbor island schools reported enrollment of 6,941, which is an overall increase of 327 students (4.94%) from last year's total of 6,614.

Grades K-12 Graphs

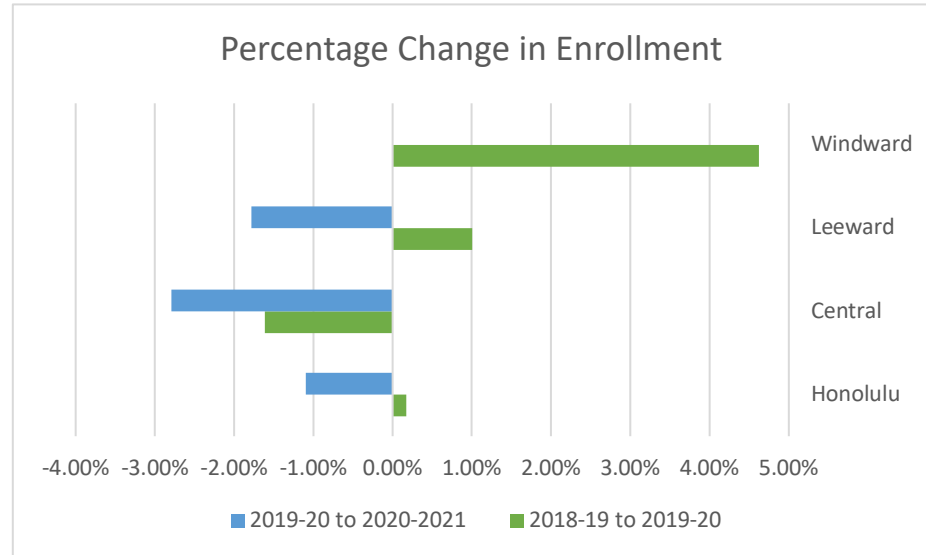
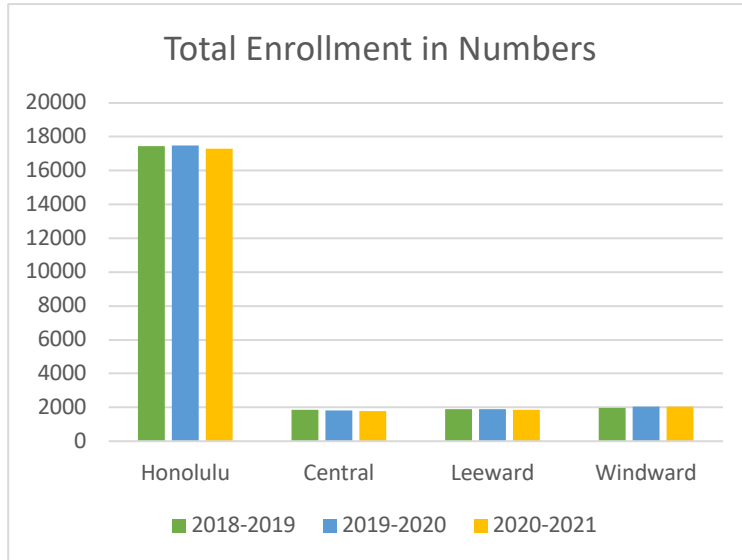
State of Hawai'i Independent School Enrollment Trends (K-12)



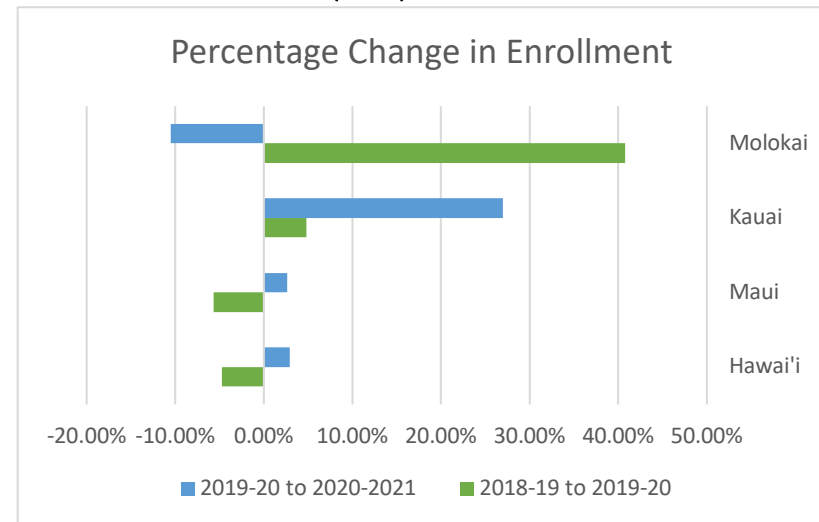
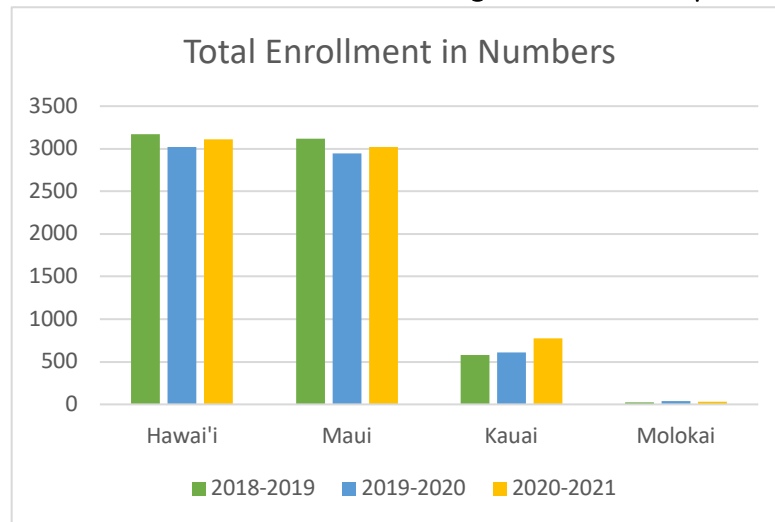
Oahu and Neighbor Island Comparison of Enrollment Trends (K-12)



Oahu Independent School Enrollment Trends by District (K-12)



Neighbor Island Independent School Enrollment Trends (K-12)



Grades K-5 Overview

Statewide

During the 2020-2021 school year, Hawai'i's schools with grades K-5 are reporting a total enrollment of 11,142 students, up 339 (3.14%) from last year's total of 10,803. *Note: Only schools that were open during the 2020-2021 school year were included in this section of the report.*

Oahu

- Honolulu district reported 4,956 students, an increase of 23 (.47 %) from last year's total of 4,933.
- Central district reported 1,110 students, an increase of 5 (.45%) from last year's total of 1,105.
- Leeward district reported 1,174 students, a decrease of 22 (-1.84%) from last year's total of 1,196.
- Windward district reported 1,166 students, an increase of 121 students (11.58%) from last year's total of 1,045.

In total, Oahu K-5 schools reported enrollment of 8,406, up 127 students (1.53%) from last year's total of 8,279.

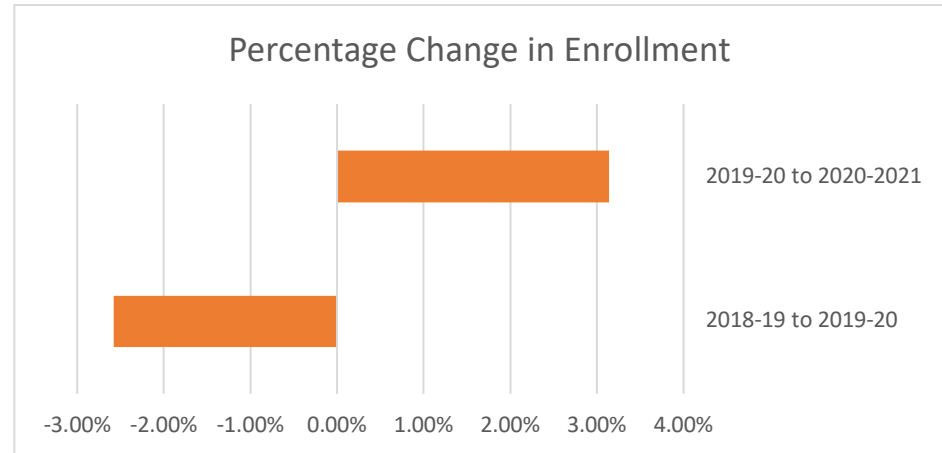
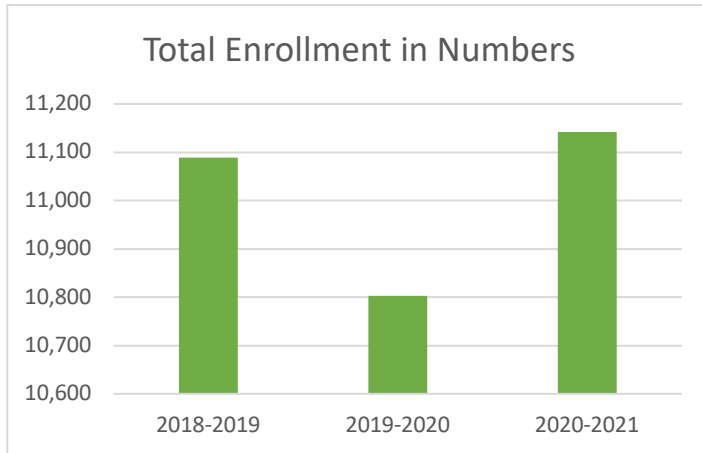
Neighbor Islands

- Hawai'i reported 1,094 students, an increase of 75 (7.36%) from last year's total of 1,019.
- Maui reported 1,149 students, an increase of 53 (4.84%) from last year's total of 1,096.
- Kauai reported 399 students, an increase of 98 (32.56%) from last year's total of 301.
- Molokai reported 3 students, which is equal to last year's total of 3.

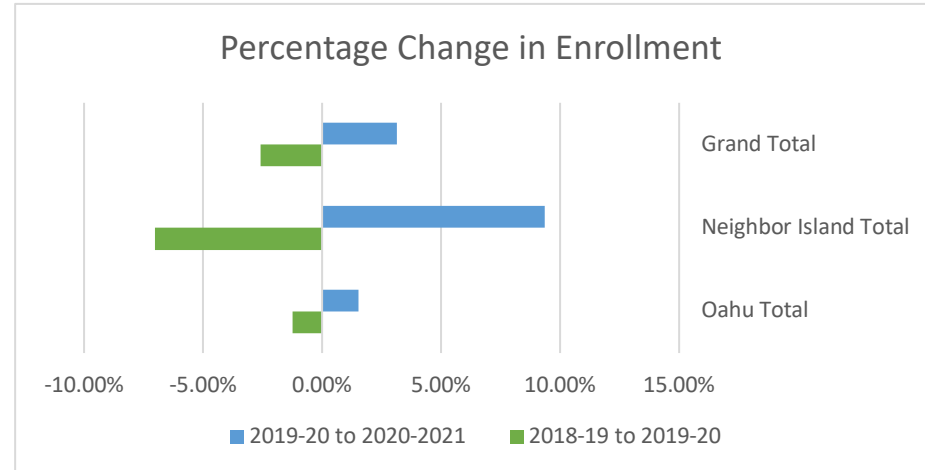
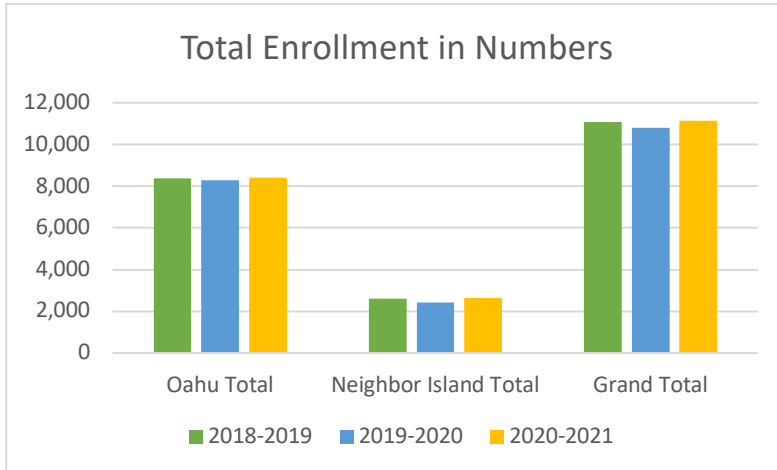
In total, neighbor island schools reported enrollment of 2,645, up 226 students (9.34%) from last year's total of 2,419.

Grades K-5 Graphs

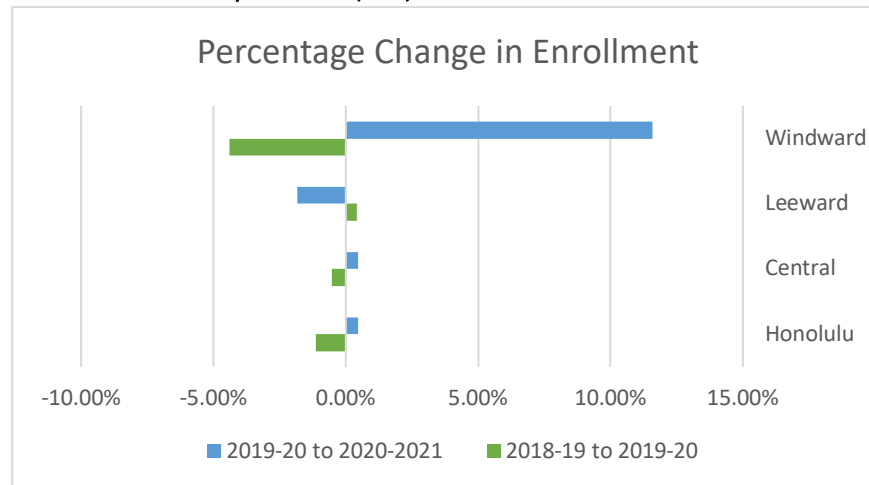
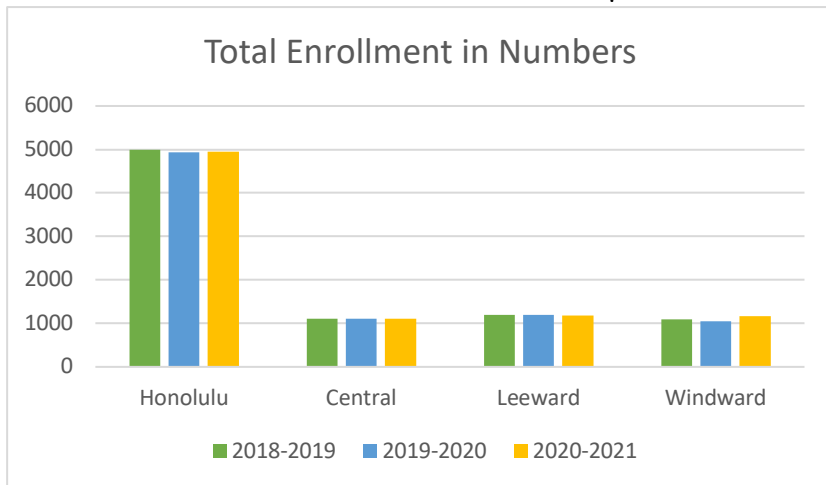
State of Hawai'i Independent School Enrollment Trends (K-5)



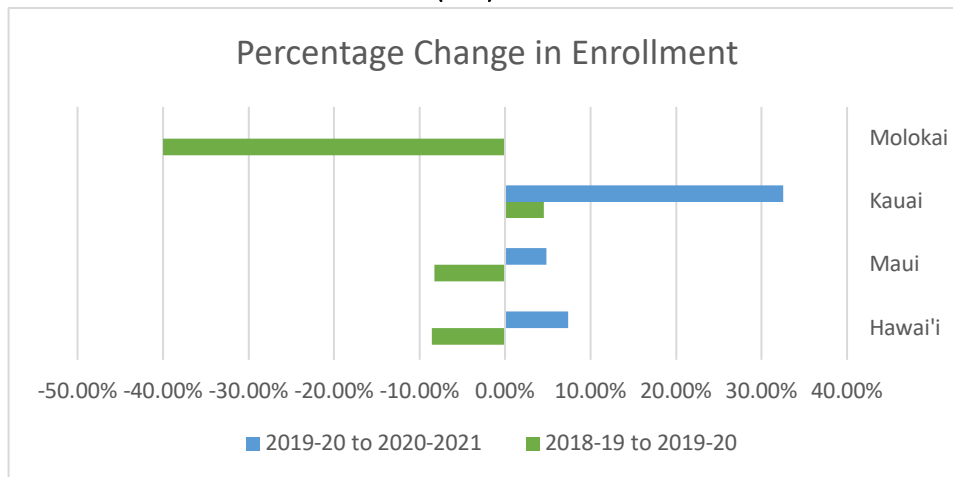
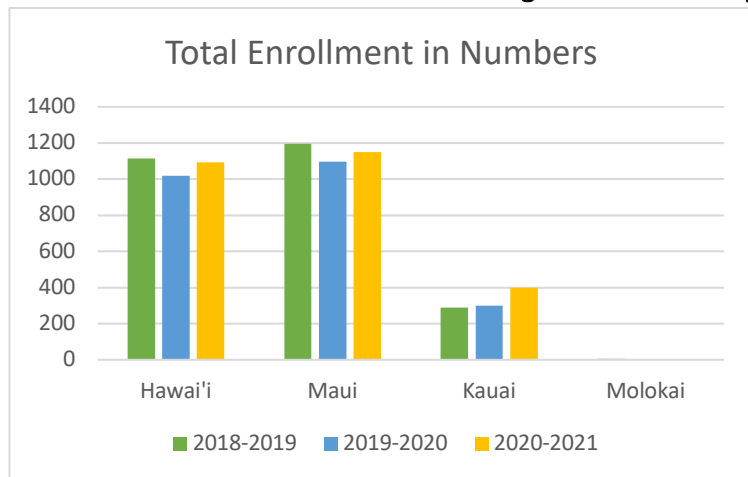
Oahu and Neighbor Island Comparison of Enrollment Trends (K-5)



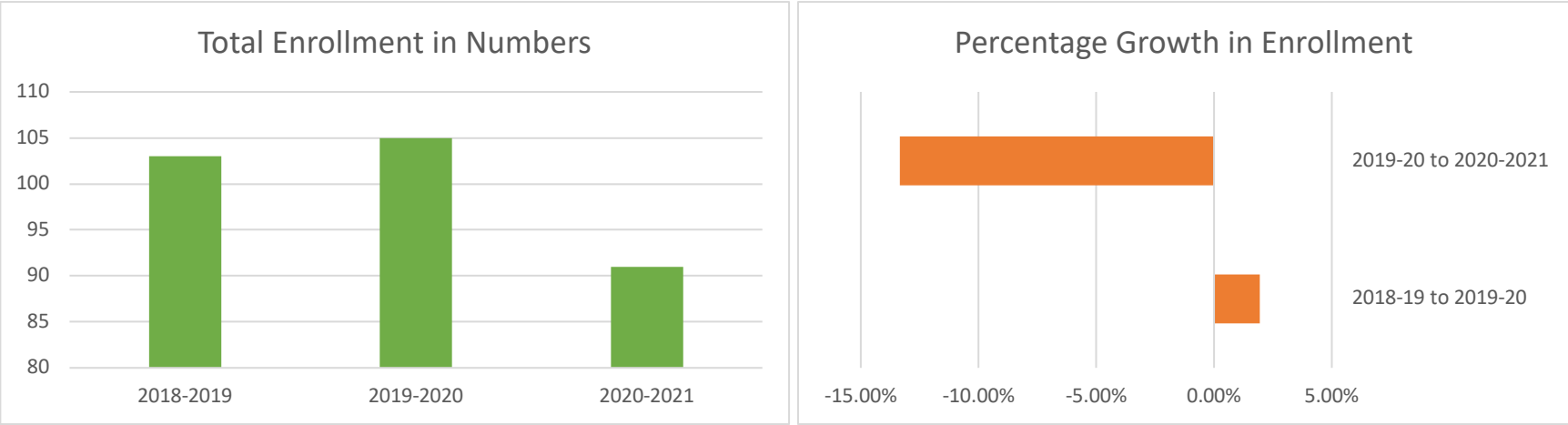
Oahu Independent School Enrollment Trends by District (K-5)



Neighbor Island Independent School Enrollment Trends (K-5)



Special Purpose Independent School Enrollment Trends (K-5)



Grades 6-8 Overview

Statewide

During the 2020-2021 school year, Hawai'i's schools with grades 6-8 reported a total enrollment of 7,646 students, down 241 (-3.06%) from last year's total of 7,887. *Note: Only schools that were open during the 2020-2021 school year were included in this section of the report.*

Oahu

- Honolulu district reported 4,328 students, a decrease of 155 (-3.46 %) from last year's total of 4,483.
- Central district reported 392 students, a decrease of 46 (-10.50%) from last year's total of 438.
- Leeward district reported 456 students, a decrease of 14 (-2.98%) from last year's total of 470.
- Windward district reported 534 students, a decrease of 33 (-5.82%) to last year's total of 567.

In total, Oahu schools reported enrollment of 5,710, which is a decrease of 248 students (-4.16%) from last year's total of 5,958.

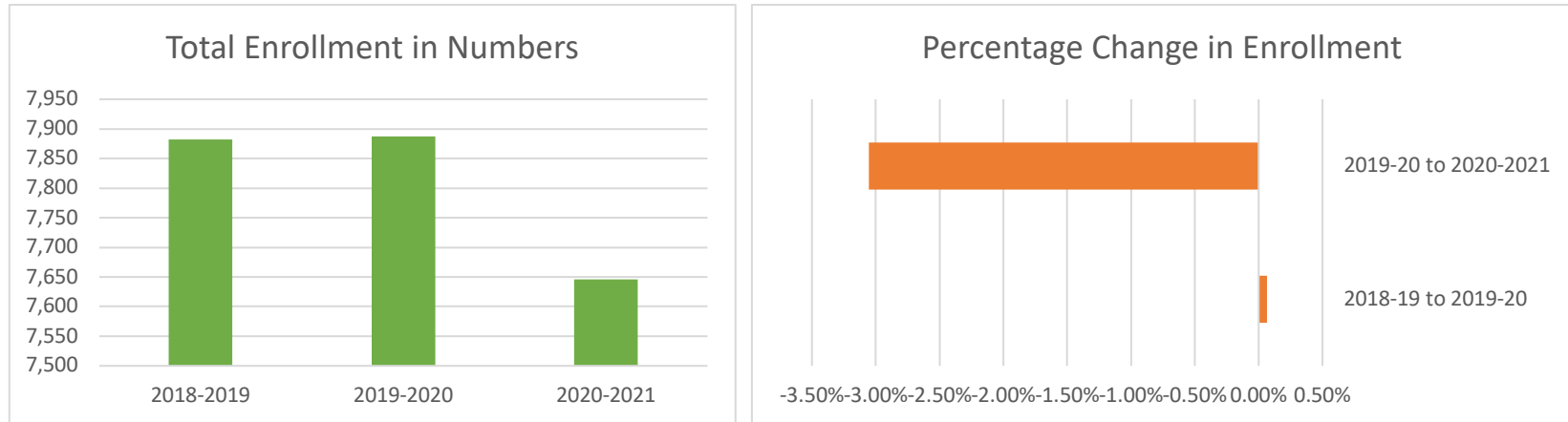
Neighbor Islands

- Hawai'i reported 767 students, an increase of 26 (3.51%) from last year's total of 741.
- Maui reported 838 students, a decrease of 22 (-2.56%) from last year's total of 860.
- Kauai reported 200 students, an increase of 23 (12.99%) from last year's total of 177.
- Molokai reported 21 students, a decrease of 27 (-22.22%) to last year's total of 27.

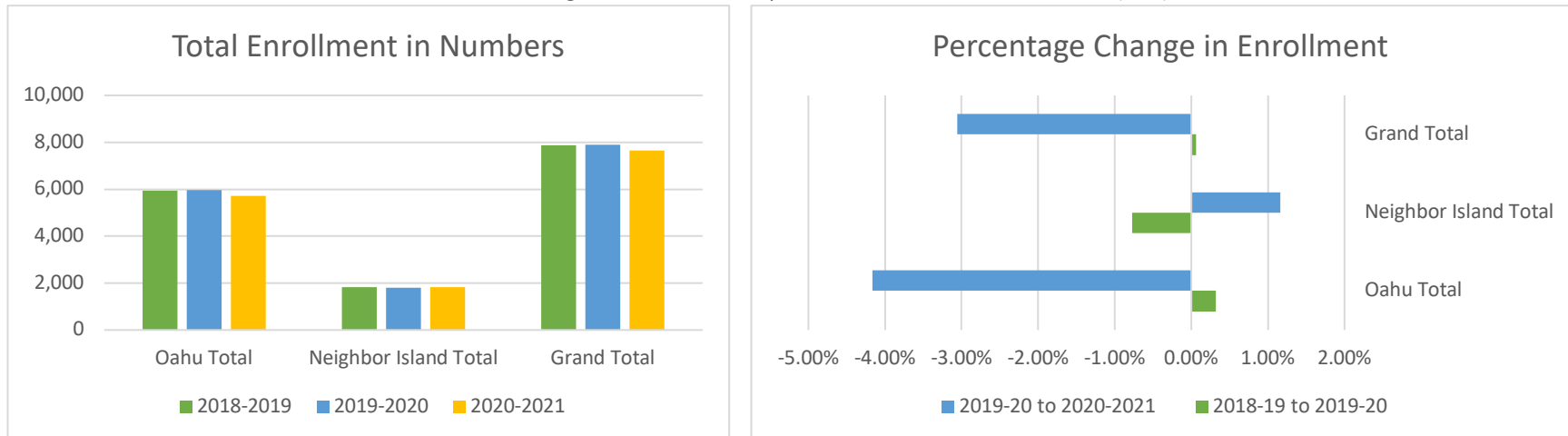
In total, neighbor island schools reported enrollment of 1,826, up 21 students (1.16%) from last year's total of 1,805.

Grades 6-8 Graphs

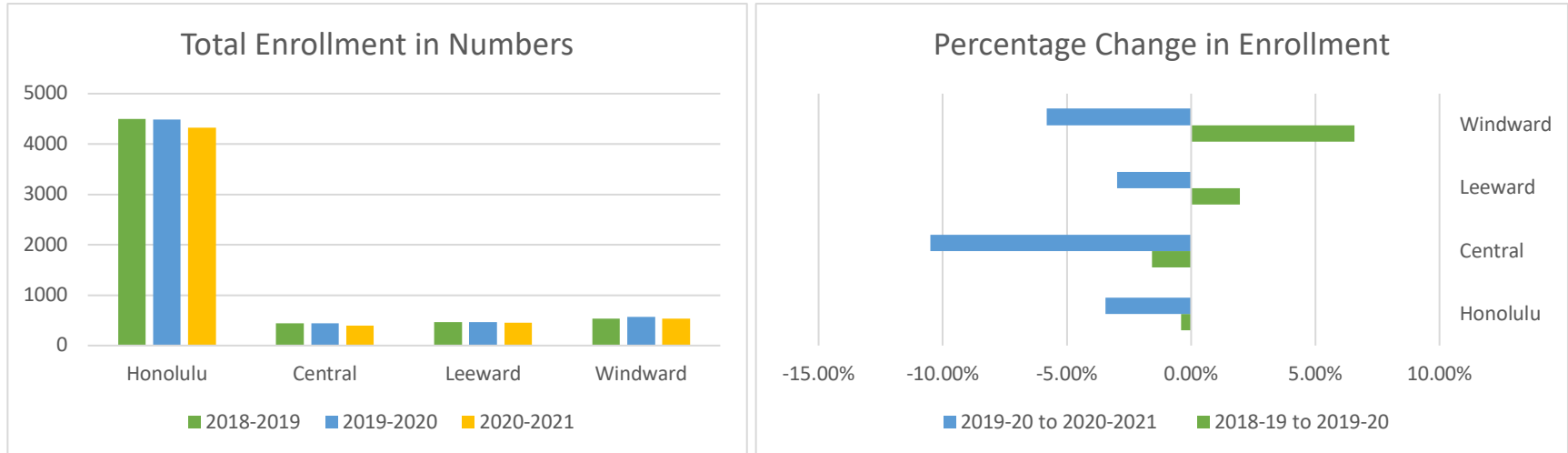
State of Hawai'i Independent School Enrollment Trends (6-8)



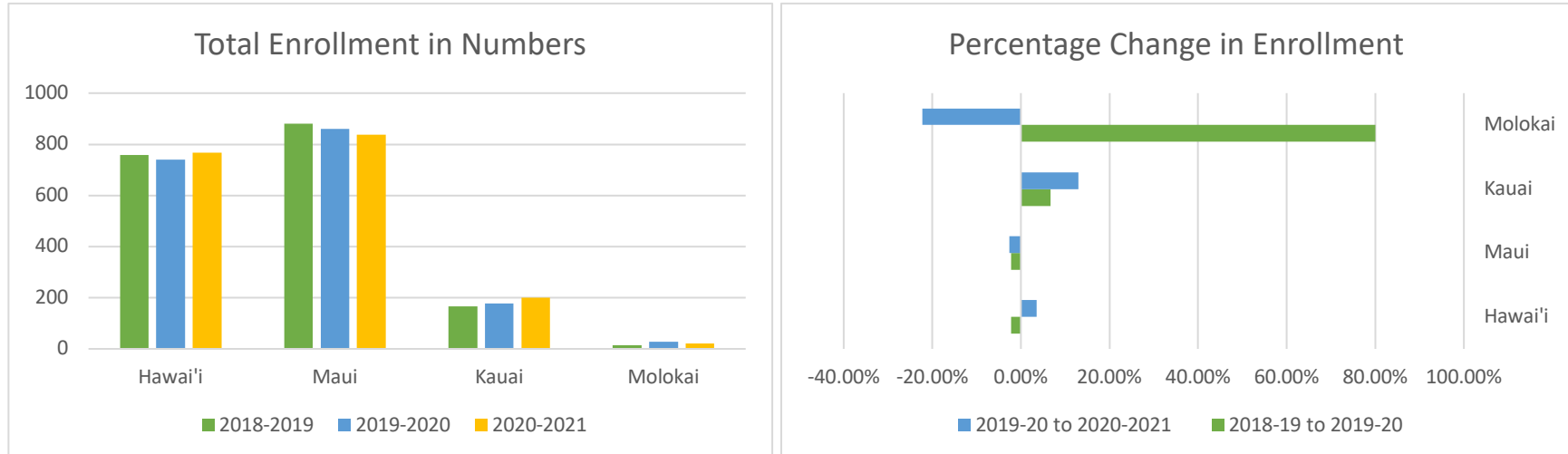
Oahu and Neighbor Island Comparison of Enrollment Trends (6-8)



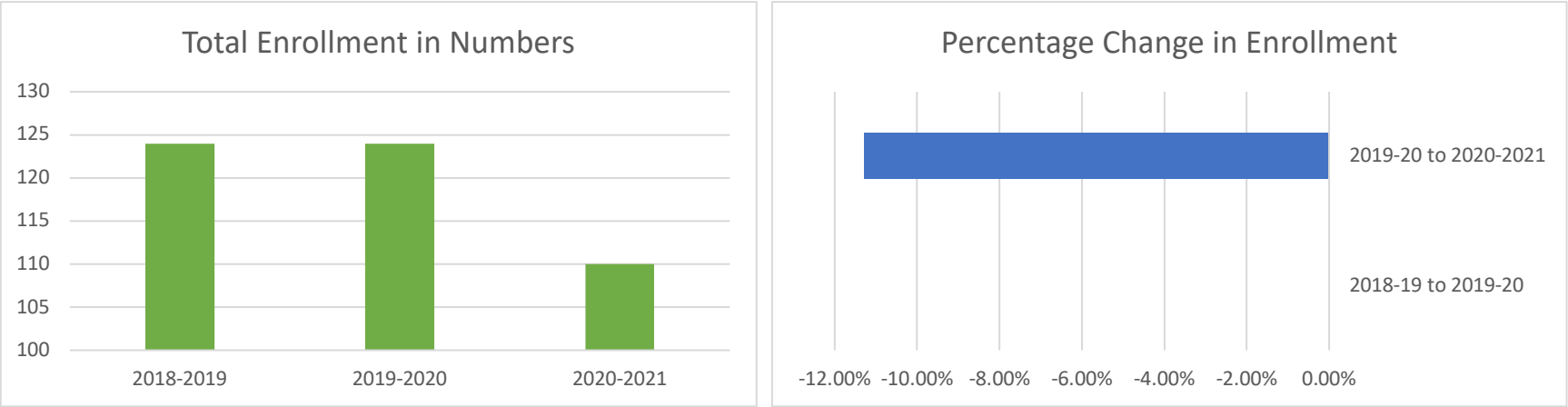
Oahu Independent School Enrollment Trends by District (6-8)



Neighbor Island Independent School Enrollment Trends (6-8)



Special Purpose Independent School Enrollment Trends (K-5)



Grades 9-12 Overview

Statewide

During the 2020-2021 school year, Hawai'i's schools with grades 9-12 reported a total enrollment of 11,447 students, down 68 (-.59%) from last year's total of 11,515.

Note: Only schools that were open during the 2020-2021 school year were included in this section of the report.

Oahu

- Honolulu district reported 8,014 students, a decrease of 59 (-.73 %) from last year's total of 8,073.
- Central district reported 274 students, a decrease of 10 (-3.52%) from last year's total of 284.
- Leeward district reported 245 students, an increase of 2 (.82%) from last year's total of 243.
- Windward district reported 361 students, a decrease of 22 (-5.74%) to last year's total of 383.

In total, Oahu schools reported enrollment of 8,894, which is a decrease of 89 students (-.99%) from last year's total of 8,983.

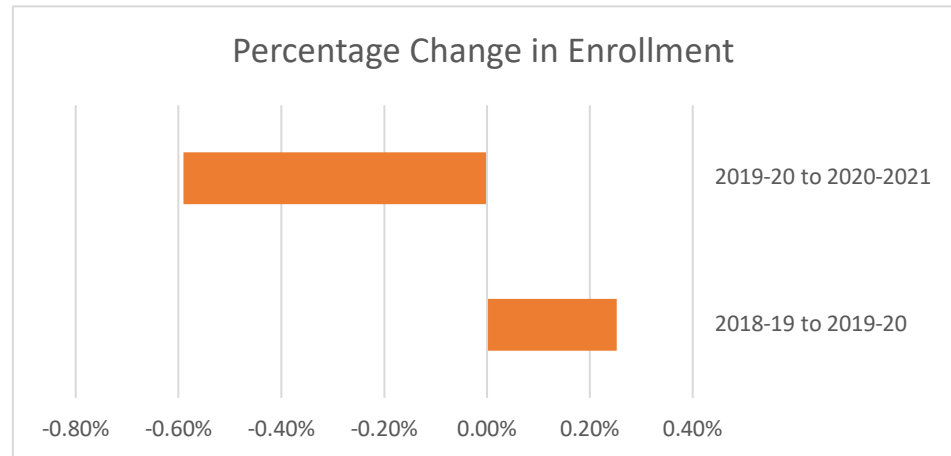
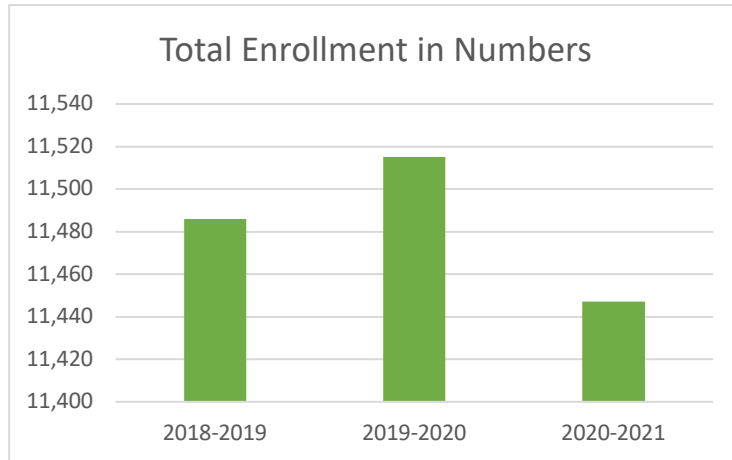
Neighbor Islands

- Hawai'i reported 1,248 students, a decrease of 12 (-.95%) from last year's total of 1,260.
- Maui reported 964 students, a decrease of 12 (-1.23%) from last year's total of 976.
- Kauai reported 177 students, an increase of 44 (33.08%) from last year's total of 133.
- Molokai reported 10 students, a decrease of 2 students (25%) from last year's total of 8.

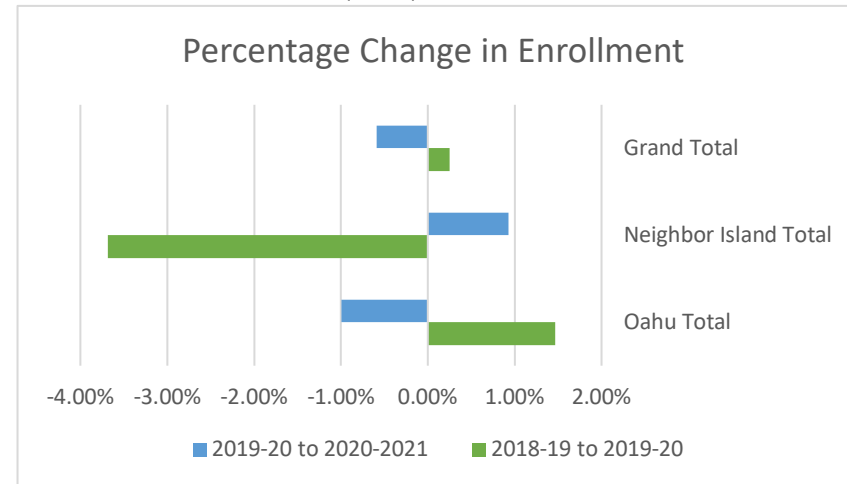
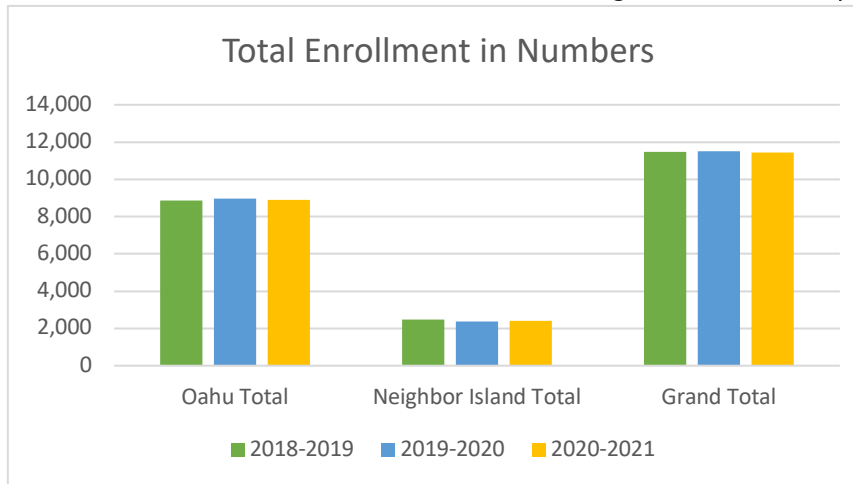
In total, neighbor island schools reported enrollment of 2,399, which is an increase of 22 students (.93%) from last year's total of 2,377.

h

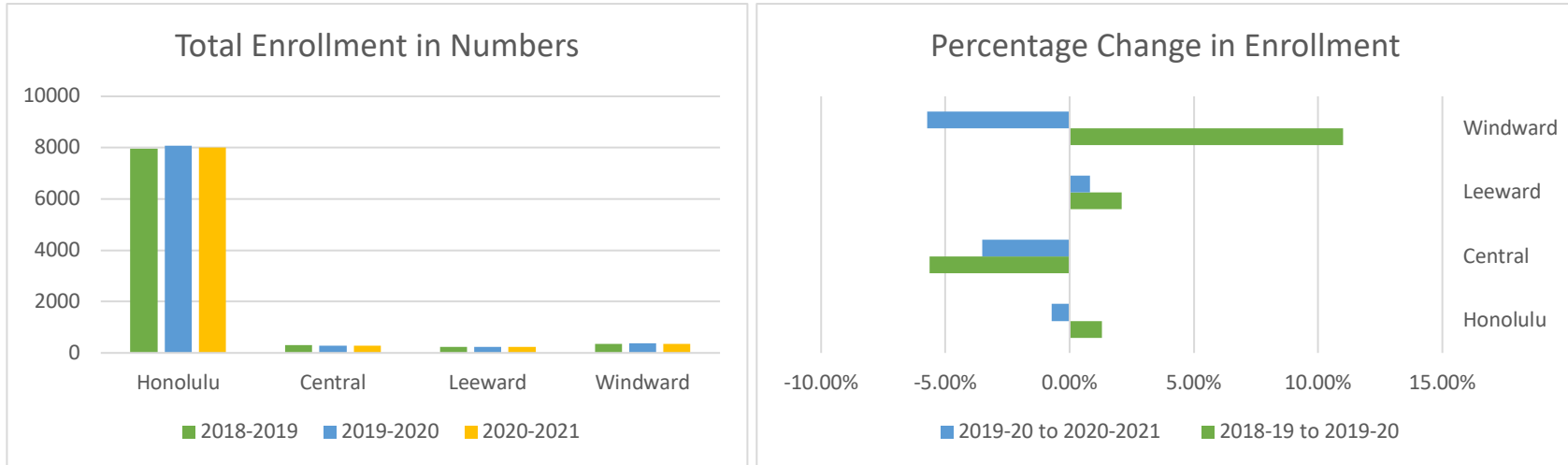
State of Hawai'i Independent School Enrollment Trends (9-12)



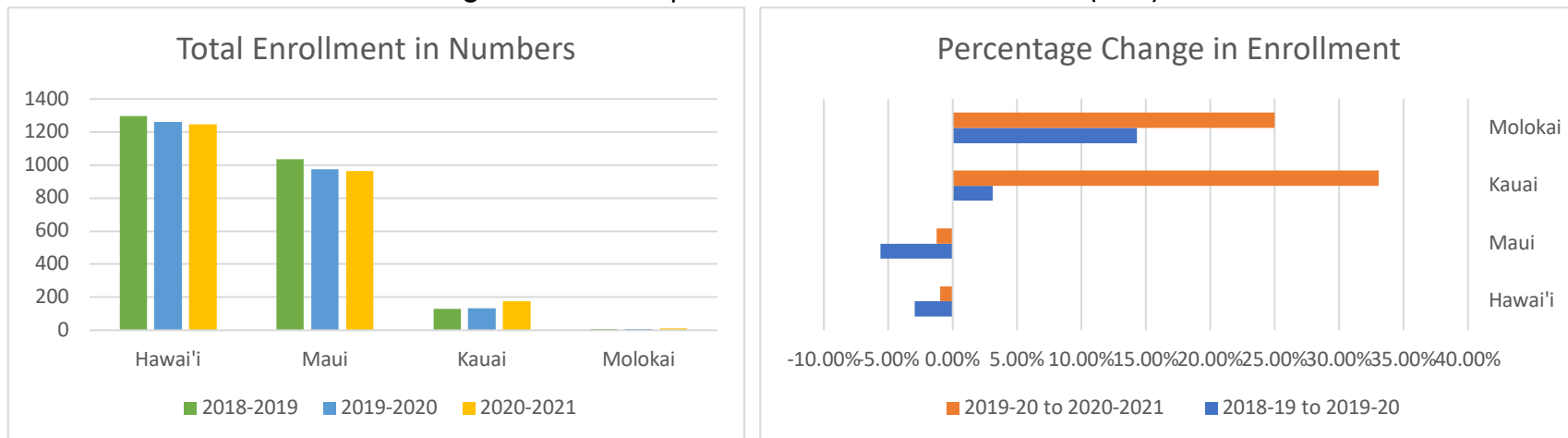
Oahu and Neighbor Island Comparison of Enrollment Trends (9-12)



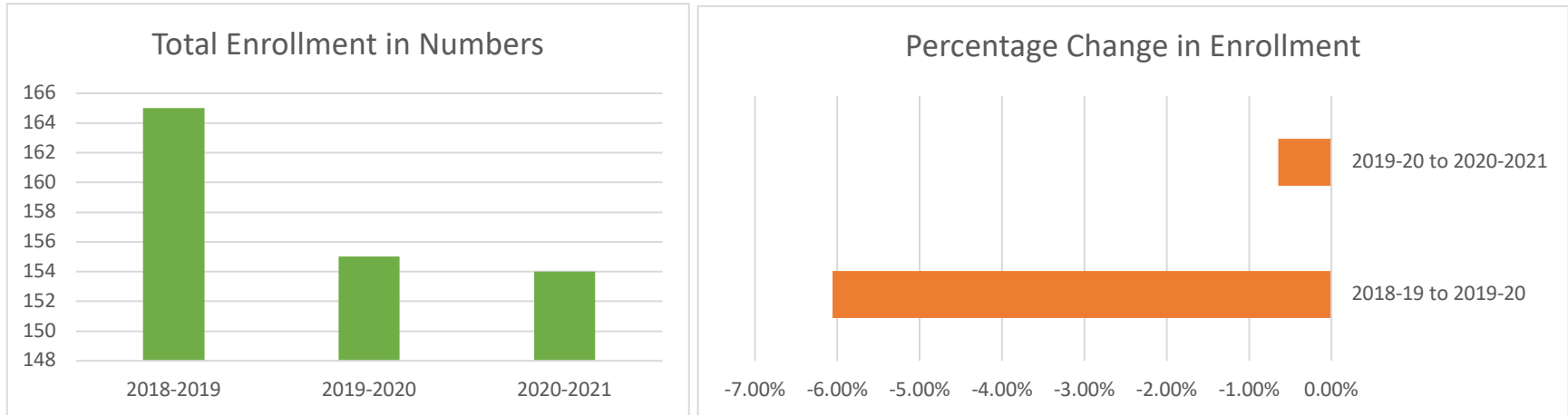
Oahu Independent School Enrollment Trends by District (9-12)



Neighbor Island Independent School Enrollment Trends (9-12)



Special Purpose Independent School Enrollment Trends (9-12)



Appendix A: Schools by Geographic Region and Grade Levels Served

	State Total	Honolulu	Central	Leeward	Windward	Oahu Total	Hawai'i	Maui	Kauai	Molokai	Neighbor Island Total
ELEMENTARY											
PreK	2	1	0	0	0	1	1	0	0	0	1
PreK, K	3	2	1	0	0	3	0	0	0	0	0
PreK, K-4	1	0	0	1	0	1	0	0	0	0	0
PreK, K-5	2	0	1	0	0	1	0	1	0	0	1
PreK, K-6	4	4	0	0	0	4	0	0	0	0	0
K-6	1	0	0	0	0	0	1	0	0	0	1
Total	13	7	2	1	0	10	2	1	0	0	3
ELEMENTARY - INTERMEDIATE											
PreK, K-8	24	6	4	4	5	19	1	2	2	0	5
K-8	12	2	1	1	2	6	4	1	1	0	6
Total	36	8	5	5	7	25	5	3	3	0	11
ELEMENTARY - HIGH											
PreK, K-10	1	0	0	0	0	0	1	0	0	0	1
PreK, K-12	22	4	3	3	2	12	3	5	2	0	10
K-12	19	8	1	2	2	13	3	3	0	0	6
5-12	1	0	0	0	0	0	0	0	0	1	1
Total	43	12	4	5	4	25	7	8	2	1	18
INTERMEDIATE - HIGH											
6-12	3	2	0	0	0	2	0	1	0	0	1
Total	3	2	0	0	0	2	0	1	0	0	1
HIGH											
9-12	2	2	0	0	0	2	0	0	0	0	0
Total	2	2	0	0	0	2	0	0	0	0	0
Total Traditional Schools	94	29	11	11	11	62	14	12	5	1	32
Special Purpose Schools	3	2	0	0	0	2	0	1	0	0	1
GRAND TOTAL	97	31	11	11	11	64	14	13	5	1	33

Appendix B: Enrollment by Grade Level and Geographic Region

Honolulu District																
School Name	EC	PK	K	1	2	3	4	5	6	7	8	9	10	11	12	Total
Central Union Church Preschool & Kindergarten	26	130														156
Damien Memorial School									29	61	89	119	119	108	138	663
Hanahau'oli School		27	27	27	27	26	28	27	23							212
Hawaii Baptist Academy			38	36	42	58	38	54	83	95	119	94	121	127	125	1030
Hawaiian Mission Academy - 9-12 Campus												22	17	16	22	77
Hawaiian Mission Academy Ka Lama Iki			13	3	3	11	4	7	6	7	15					69
Holy Nativity School	12	16	13	12	16	16	14	16	2	2	7					126
Hongwanji Mission School		75	53	48	36	32	29	31	20	20	19					363
Honolulu Waldorf School		17	47	10	16	9	13	10	8	10	4					144
'Iolani School			97	96	96	70	71	67	143	208	195	260	275	278	260	2116
Kaimuki Christian School	18	46	27	10	18	30	18	20	18	17	16	12	6	13	10	279
Kamehameha Schools Kapalama			80	80	80	80	144	144	144	320	320	450	450	450	450	3192
Kawaiaha'o Church School	17	71	11	3	1	4	3	0	0							110
La Pietra - Hawaii School for Girls									12	18	20	19	16	24	24	133
Mary, Star of the Sea Early Learning Center	28	66	25													119
Mary, Star of the Sea School			24	30	29	15	23	33	25	17	9					205
Maryknoll School			54	53	64	41	38	60	71	74	74	117	113	119	134	1012
Mid-Pacific Institute		28	31	33	42	40	44	42	104	125	140	195	192	203	211	1430
Montessori Community School	16	56	16	18	14	14	11	14	5							164
Pacific Buddhist Academy												16	14	28	17	75
Punahou School			155	155	151	151	201	202	290	357	360	450	435	442	421	3770
Sacred Hearts Academy		28	15	20	20	36	28	42	47	45	59	72	80	90	81	663
Saint Louis School			21	17	18	23	33	40	52	80	114	124	111	130	119	882
Saint Patrick School		67	32	35	29	35	19	27	21	24	23					312
Saint Theresa School		16	28	21	23	21	31	30	25	27	27					249
Soto Academy			9	9	7	6	11	9	0							51
St. Andrew's Schools		94	33	25	24	21	30	24	23	18	16	14	15	19	27	383
St. Clement's School		72	20													92
Waolani Judd Nazarene School		82	37	18	14	21	18	13	16	5	5					229

Central																
School Name	EC	PK	K	1	2	3	4	5	6	7	8	9	10	11	12	Total
Calvary Chapel Christian School			12	10	9	13	15	8	5	16	7	15	6	17	0	133
Christian Academy		41	14	19	16	13	17	15	26	18	13	7	9	6	8	222
Hanalani Schools		39	39	47	42	32	36	40	34	53	45	60	46	54	39	606
Ho'ala School			13	6	6	4	2	3	3	0	1					38
Holy Family Catholic Academy		34	41	46	21	44	34	32	22	18	22					314
Navy Hale Keiki School		55	48	41	24	19	16	10								213
Our Savior Lutheran School		15	14	7	8	11	6	10	11	6	5					93
St. Elizabeth School		17	20	18	15	15	12	13	15	8	8					141
St. Michael School		14	13	14	8	6	12	6	8	2	8	3	2	1	1	98
St. Philomena Early Learning Center	35	66	18													119
Trinity Lutheran School		38	17	17	11	11	6	15	9	15	14					153

Leeward																
School Name	EC	PK	K	1	2	3	4	5	6	7	8	9	10	11	12	Total
Adventist Malama Elementary School			8	4	2	8	4	4	6	8	10					54
American Renaissance			18	8	10	4	4	8	6	13	8	3	4	3	5	94
Friendship Christian Schools		50	33	22	35	24	18	18	11	12	8	14	10	6	3	264
Island Pacific Academy			46	48	44	35	37	35	44	46	49	40	38	45	37	544
Lanakila Baptist Schools		5	14	10	11	5	7	5	10	10	14	9	8	6	9	123
Mali Bible School		2	9	8	3	13	8	4	5	4	8	3	2	0	0	69
New Hope Christian School	8	62	11	9	12	14	9	8	8	5	4					150
Our Lady of Good Counsel School		23	23	17	13	15	10	23	14	16	14					168
Pearl Harbor Christian Academy		25	15	16	18	20	20	16	13	21	22					186
St. Joseph Parish School		17	37	35	33	38	31	35	17	21	29					293
The Children's House		88	59	23	17	12	11									210

Windward																
School Name	EC	PK	K	1	2	3	4	5	6	7	8	9	10	11	12	Total
Asia Pacific International School, Hawaii Campus			8	8	8	8	8	10	10	15	15	15	15	15	15	150
Hawaiian Mission Academy - Windward Campus			3	13	10	6	10	5	4	4	10					65
Huakailani School for Girls			6	6	4	4	3	4	3	2	3					35
Ko'olau Baptist Academy			18	16	16	9	11	14	7	10	15	12	11	10	5	154
Le Jardin Academy		69	48	47	53	50	45	53	54	66	58	51	60	62	60	776
Saint Mark Lutheran School		38	21	21	21	21	20	18	17	21	20					218
St Anthony School Kailua		51	38	29	31	19	22	25	19	25	19					278
St. Ann School		36	17	6	9	10	10	6	8	6	17					125
St. John Vianney School		34	19	16	17	17	17	17	15	15	9					176
Trinity Christian School		52	16	30	28	20	16	27	19	16	15	4	4	13	9	269
Windward Nazarene Academy		52	18	13	12	11	13	11	6	5	6					147

Hawai'i																
School Name	EC	PK	K	1	2	3	4	5	6	7	8	9	10	11	12	Total
Christian Liberty Academy		23	14	16	16	18	18	16	11	16	11	13	8	11	7	198
Haili Christian School		30	12	22	12	14	14	9	9	12	12	5	2			153
Hawai'i Montessori Schools	15	39														54
Hawaii Preparatory Academy			9	18	20	18	22	22	29	33	30	81	91	106	93	572
Kamehameha Schools Hawai'i			40	40	40	40	48	48	116	116	116	144	144	144	144	1180
Kohala Adventist School			6	3	2	0	1	1	2	3	2					20
Kona Adventist Christian School			5	2	2	3	2	3	0	1	3					21
Kuleana Education Academy			8	8	8	8	8	8	8	8	0					64
Makua Lani Christian Academy		16	34	21	30	20	19	18	19	17	30	17	28	17	20	306
Malamalama Waldorf School		31	6	6	7	4	9	5	5	8	7					88
Mauna Loa School			10	9	7	4	9	5	2	6	5					57
Parker School			13	17	18	17	19	19	30	30	27	26	29	30	30	305
St. Joseph School		24	17	14	19	18	16	14	13	20	10	11	16	10	21	223
Waimea Country School			8	6	8	8	7	9	0							46

Maui																
School Name	EC	PK	K	1	2	3	4	5	6	7	8	9	10	11	12	Total
Carden Academy of Maui		12	16	18	17	17	16	15	18	12	15					156
Doris Todd Christian Academy		28	17	19	14	18	15	16	16	16	11	4	7	3	0	184
Haleakala Waldorf School	0	21	24	14	11	14	17	17	15	18	25	13	17	12	8	226
Hawaiian Mission Academy Maui			3	5	1	1	1	2	2	3	2					20
Ka'ahumanu Hou Christian School		60	8	5	8	10	10	9	4	0	3	3	2	0	1	123
Kamehameha Schools Maui			40	40	40	48	48	48	110	110	110	140	132	120	120	1106
Maui Preparatory Academy		32	16	19	20	16	19	17	15	15	16	20	22	15	20	262
Montessori School of Maui	12	45	35	15	21	20	17	14	8	6	10					203
ROOTS School of Maui		10	10	8	7	3	8	4								50
Sacred Hearts School	14	20	20	20	19	19	21	16	14	22	13	2	0	0	0	200
Seabury Hall									48	50	55	85	69	81	68	456
St. Anthony			x	x	x	x	x	x	x	x	x	x	x	x	x	290

Kauai																
School Name	EC	PK	K	1	2	3	4	5	6	7	8	9	10	11	12	Total
Island School		35	20	23	20	22	25	21	20	44	37	47	33	41	35	423
Kahili Adventist School			1	6	1	3	4	2	1	3	2					23
Kauai Christian Academy		37	16	15	12	14	11	9	4	7	10	9	5	3	4	156
St. Catherine School		43	18	19	14	13	14	10	11	14	14					170
St. Theresa School		21	26	11	10	15	14	10	10	15	8					140

Molokai																
School Name	EC	PK	K	1	2	3	4	5	6	7	8	9	10	11	12	Total
Aka'ula School								3	3	10	8	3	2	1	4	34

Special Purpose																
School Name	EC	PK	K	1	2	3	4	5	6	7	8	9	10	11	12	Total
Horizons Academy of Maui, Inc.				1						2			1	1		6
Assets School			2	4	12	19	14	22	30	37	31	33	30	41	34	309
Variety School of Hawaii			2	3	4	4	1	3	4	4	2	4	2	2	6	41