

# EduBridge



A Project

Report On

## Tourism Guide System

BY  
Kiruthika S

Batch: 2020-5351

Center: Chennai

Under the Guidance of,

Jayant V.

Technical Trainer

EduBridge

(School of coding)

## Introduction:

Our project explains about the E-commerce Shopping Website name Jsp crud. This project mainly explains the various actions related to shop online. You can search various products and shuffle according to category. Our Project Includes Modules:-

- Register
- Login
- Add User
- View Users

I have developed this Application in Java, JSP, Servlets, Hibernate and MySQL. It's a web-based project so I have used HTML, CSS, JavaScript and Bootstrap also.

The main feature of the project is to make shopping easier. You can access this website from anywhere and everywhere.

In Add User, admin can add the Category and Products in the specific category. He can also view the total number of users at present in the website. And category and product details also. Admin can only see the admin page and cart if he wants to order something.

In User module, user can access the website and buy products and products to cart and buy and shuffle by category. New user can register and login after that to shop. In Cart, admin and user both can access, they can add the products and buy if they want.

## Software Requirements:

Front end: Java/J2EE technologies (Servlet, JSP), HTML, CSS, JavaScript, Bootstrap, Hibernate.

Back end: MySQL workbench 56

Middleware/Server: Apache Tomcat v7.0. IDE: Eclipse IDE for Java EE Developers

Browser: Best result on Google Chrome

Operating System: Windows 8.

## Data Dictionary:

- CreateDatabase Test100;

- **mysql56:**

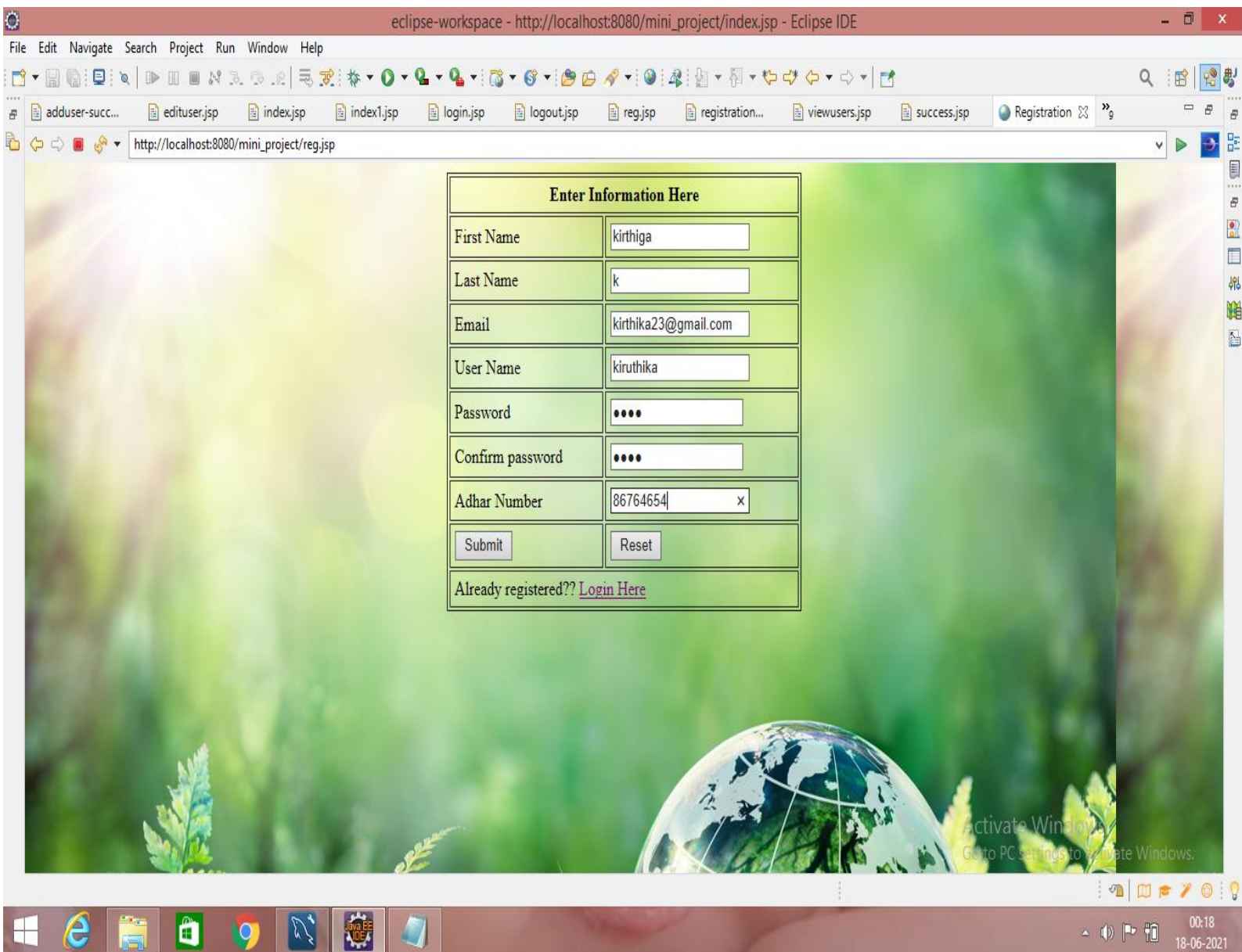
```
CREATE TABLE members: id int(10), first_name varchar(45),  
last_name varchar(45),email varchar(45) ,uname varchar(45),pass  
varchar(45),regdate date,  
PRIMARY KEY (`id`) ENGINE=InnoDB DEFAULT CHARSET =latin1
```

**Mysql56:** CREATE TABLE IF NOT EXISTS register :

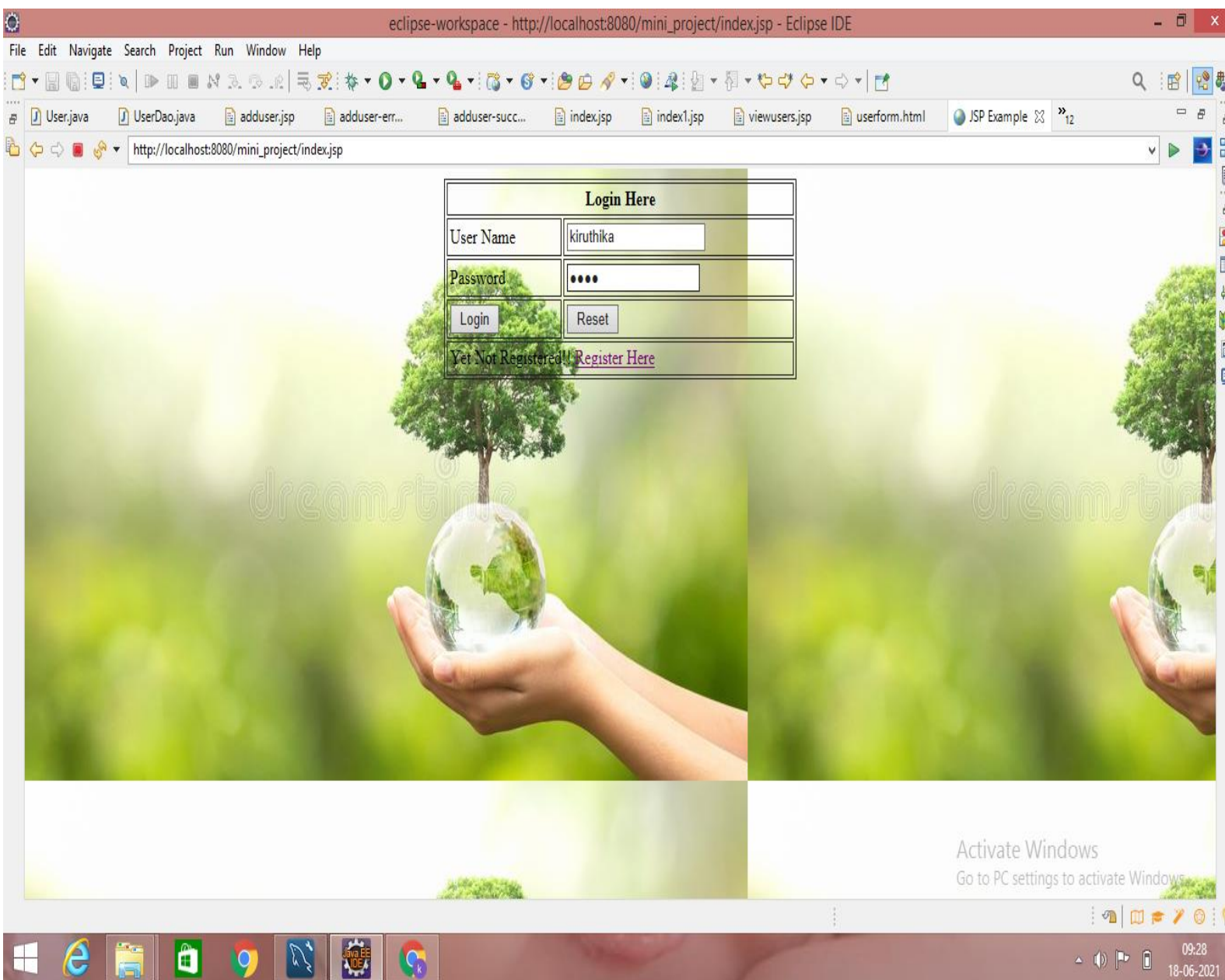
```
id int(10) ,name varchar(100),password varchar(100) ,email varchar(100) ,  
sex varchar(100) ,country varchar(100) ,PRIMARY KEY (id)  
ENGINE=InnoDB DEFAULT CHARSET=latin1 AUTO_INCREMENT=21
```

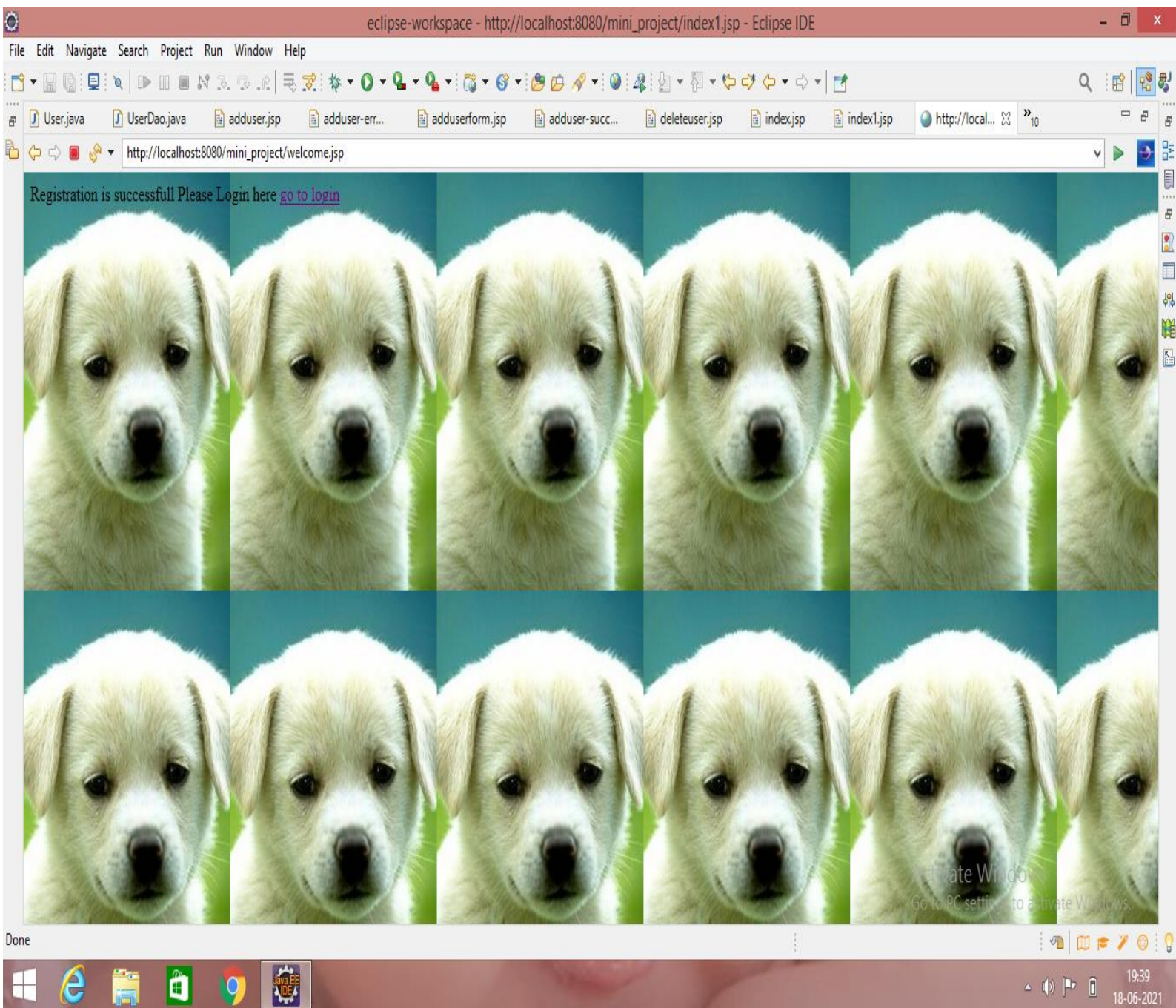
Screenshots:-

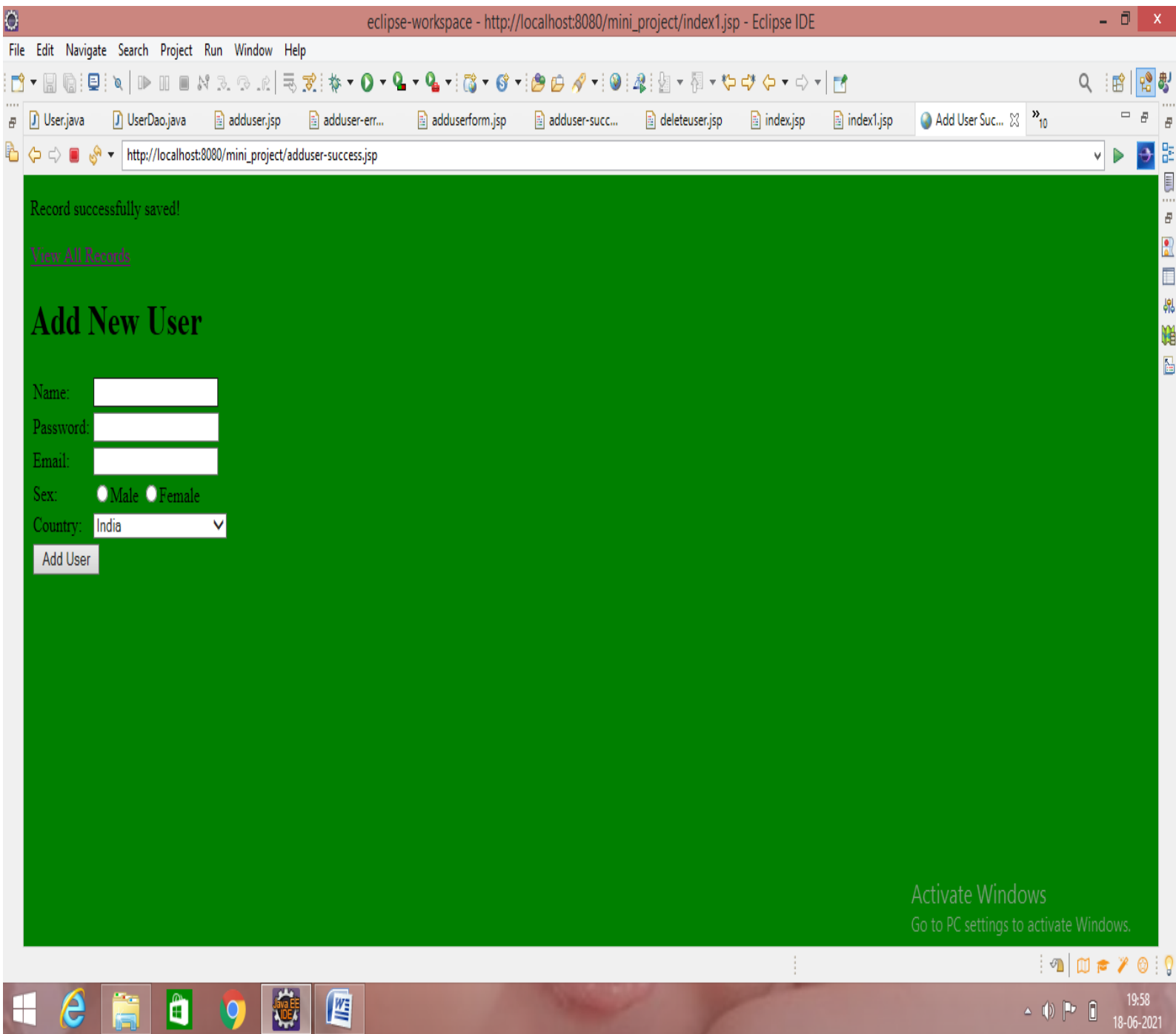














eclipse-workspace - http://localhost:8080/mini\_project/index1.jsp - Eclipse IDE

File Edit Navigate Search Project Run Window Help

User.java UserDao.java adduser.jsp adduser-err... adduserform.jsp adduser-succ... deleteuser.jsp index.jsp index1.jsp View Users »10

http://localhost:8080/mini\_project/viewusers.jsp

# Users List

| Id | Name      | Password | Email                | Sex    | Country | Edit                 | Delete                 |
|----|-----------|----------|----------------------|--------|---------|----------------------|------------------------|
| 17 | arun      | kumar    | arun@gmail.com       | Male   | India   | <a href="#">Edit</a> | <a href="#">Delete</a> |
| 19 | sonoo     | jaiswal  | sonoo@javatpoint.com | male   | India   | <a href="#">Edit</a> | <a href="#">Delete</a> |
| 20 | Ashok     | ashok    | ashok@javatpoint.com | male   | India   | <a href="#">Edit</a> | <a href="#">Delete</a> |
| 21 | kirthiga  | 56       | kirthik@gmail.com    | female | India   | <a href="#">Edit</a> | <a href="#">Delete</a> |
| 22 | kiruthika | kirthi   | ak1420@gmail.com     | female | India   | <a href="#">Edit</a> | <a href="#">Delete</a> |

[Add New User](#)

Activate Windows  
Go to PC settings to activate Windows.

Done

Windows Taskbar

19:57  
18-06-2021

MySQL Workbench

new connection x

File Edit View Query Database Server Tools Scripting Help

Navigator

MANAGEMENT

- Server Status
- Client Connections
- Users and Privileges
- Status and System Variables
- Data Export
- Data Import/Restore

INSTANCE

- Startup / Shutdown
- Server Logs
- Options File

PERFORMANCE

- Dashboard
- Performance Reports
- Performance Schema Setup

SCHEMAS

Filter objects

Information

No object selected

Object Info Session

q2 x

Limit to 1000 rows

```
ENGINE=InnoDB DEFAULT CHARSET=latin1 AUTO_INCREMENT=21 ;  
INSERT INTO register (id, name, password, email, sex, country) VALUES  
(17, 'arun', 'kumar', 'arun@gmail.com', 'Male', 'India'),  
(19, 'sonoo', 'jaiswal', 'sonoo@jvatpoint.com', 'male', 'India'),  
(20, 'Ashok', 'ashok', 'ashok@jvatpoint.com', 'male', 'India');  
select*from register;
```

Result Grid

|   | id   | name      | password | email               | sex    | country |
|---|------|-----------|----------|---------------------|--------|---------|
| ▶ | 17   | arun      | kumar    | arun@gmail.com      | Male   | India   |
|   | 19   | sonoo     | jaiswal  | sonoo@jvatpoint.com | male   | India   |
|   | 20   | Ashok     | ashok    | ashok@jvatpoint.com | male   | India   |
|   | 21   | kirthiga  | 56       | kirthik@gmail.com   | female | India   |
|   | 22   | kiruthika | kirthi   | ak1420@gmail.com    | female | India   |
|   | NULL | NULL      | NULL     | NULL                | NULL   | NULL    |

register 5 x

Apply Revert Context Help Snippets

Output

Action Output

|   | Time       | Action                             | Message           | Duration / Fetch      |
|---|------------|------------------------------------|-------------------|-----------------------|
| ✓ | 1 09:38:03 | use test100                        | 0 row(s) affected | 0.000 sec             |
| ✓ | 2 09:38:07 | select*from members LIMIT 0, 1000  | 1 row(s) returned | 0.000 sec / 0.000 sec |
| ✓ | 3 09:39:33 | select*from register LIMIT 0, 1000 | 5 row(s) returned | 0.000 sec / 0.000 sec |

Activate Windows  
Go to PC settings to activate Windows.













