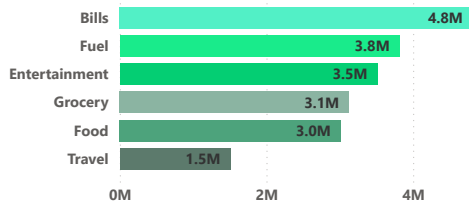
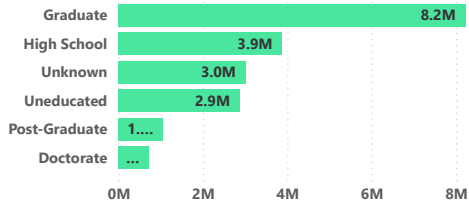



Revenue by Exp Type



Revenue by Education_Level



Revenue by Customer_Job



CREDIT CARD TRANSACTION REPORT

Revenue

19.81M

Total_Trans_Amt

16M

Date wise data

1/1/2023

12/11/2023

Total_Trans_count

249K

Interest_Earned

2.78M

Male and Female

F

218K

M

157K

Card_Category	Sum of Revenue	Sum of Total_Trans_Amt	Sum of Interest_Earned
Blue	19,807,514.79	15878707	2,784,152.79
Total	19,807,514.79	15878707	2,784,152.79

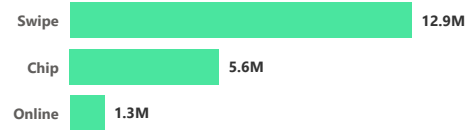
Blue

Platinum

Gold

Silver

Revenue by Use Chip



Sum of Revenue

Revenue by Card_Category



Sum of Revenue

CREDIT CARD CUSTOMER REPORT

Revenue

934.13K

Sum of Income

10M

Cust.Stisfaction.score

2.86

Interest_Earned

144.41K

Week_Start_Date

1/1/2023

12/11/2023

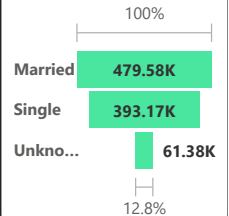
F

491.36K

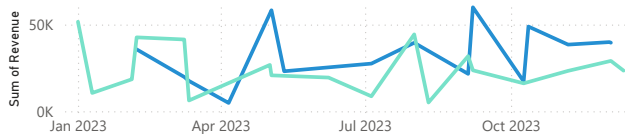
M

442.78K

Marital Status

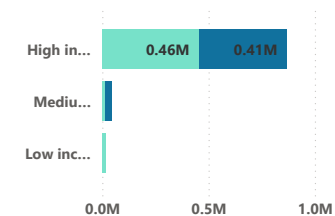


Revenue by Quarter

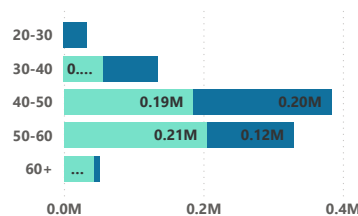


Customer_Job	Sum of Revenue	Sum of Income	Sum of Interest_Earned
Blue-collar	20,317.24	227868	2,497.24
Businessman	619,007.35	6850993	98,933.35
Govt	58,443.04	669560	8,105.04
Retirees	10,303.57	130147	1,467.57
Selfemployed	37,596.85	337157	5,946.85
White-collar	188,463.77	1763202	27,464.77
Total	934,131.82	9978927	144,414.82

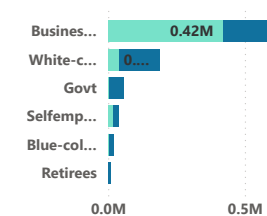
Revenue by Income Group



Revenue by Age group



Revenue by Customer job



Revenue by Education

