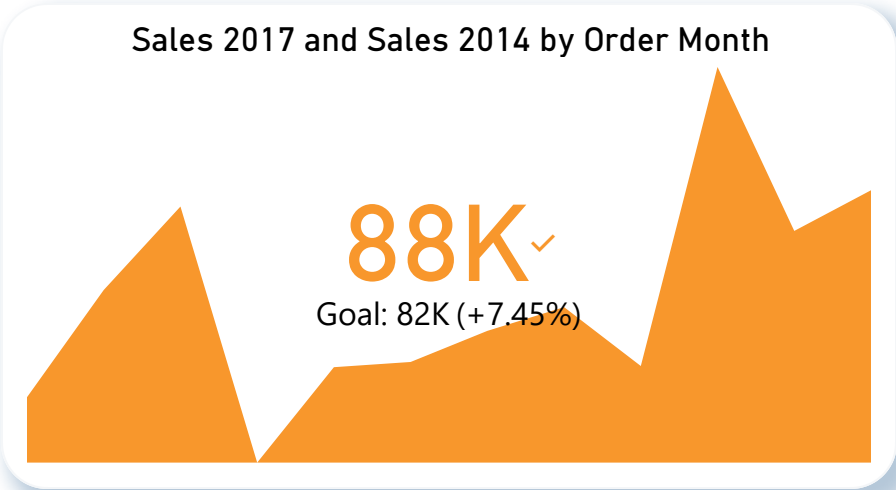




Highest Sales Region
South

Lowest Sales Month
February

Best Selling Product
Accessories



484.25K
Sales 2014

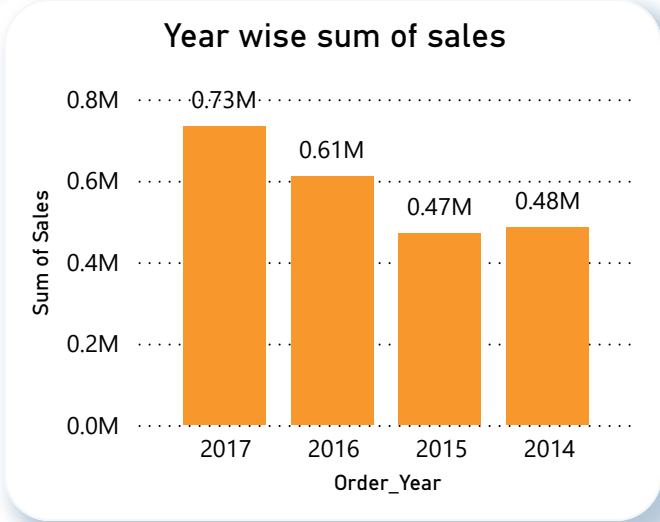
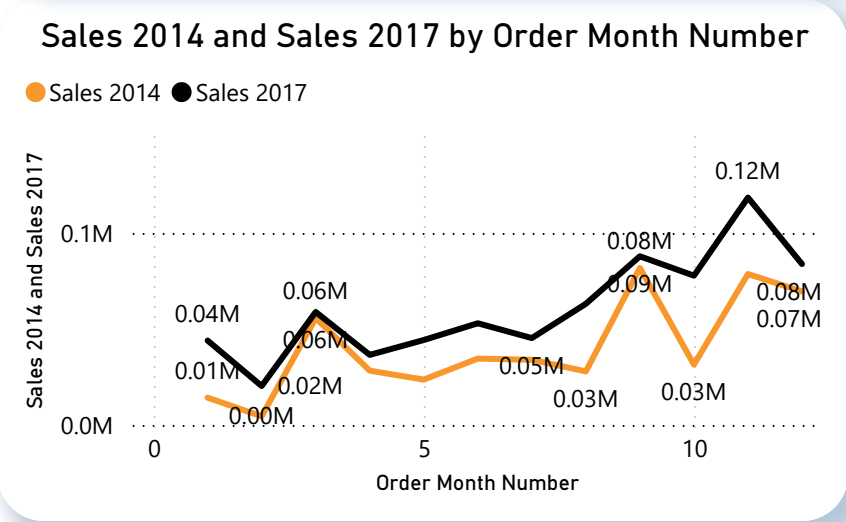
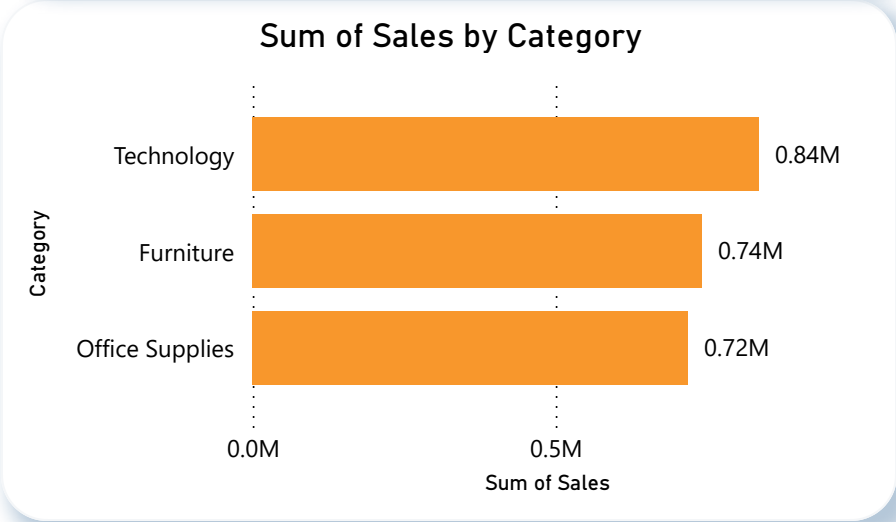
733.22K
Sales 2017

Category, Region

- ✓ ☐ Furniture
- ✓ ☐ Office Supplies
- ✓ ☐ Technology

2.30M
Sum of Sales

Region	Furniture	Office Supplies	Technology	Total
West	2,52,612.74	2,20,853.25	2,51,991.83	7,25,457.82
East	2,08,291.20	2,05,516.06	2,64,973.98	6,78,781.24
Central	1,63,797.16	1,67,026.42	1,70,416.31	5,01,239.89
South	1,17,298.68	1,25,651.31	1,48,771.91	3,91,721.91
Total	7,41,999.80	7,19,047.03	8,36,154.03	22,97,200.86



Sum of Sales by Sub-Category

