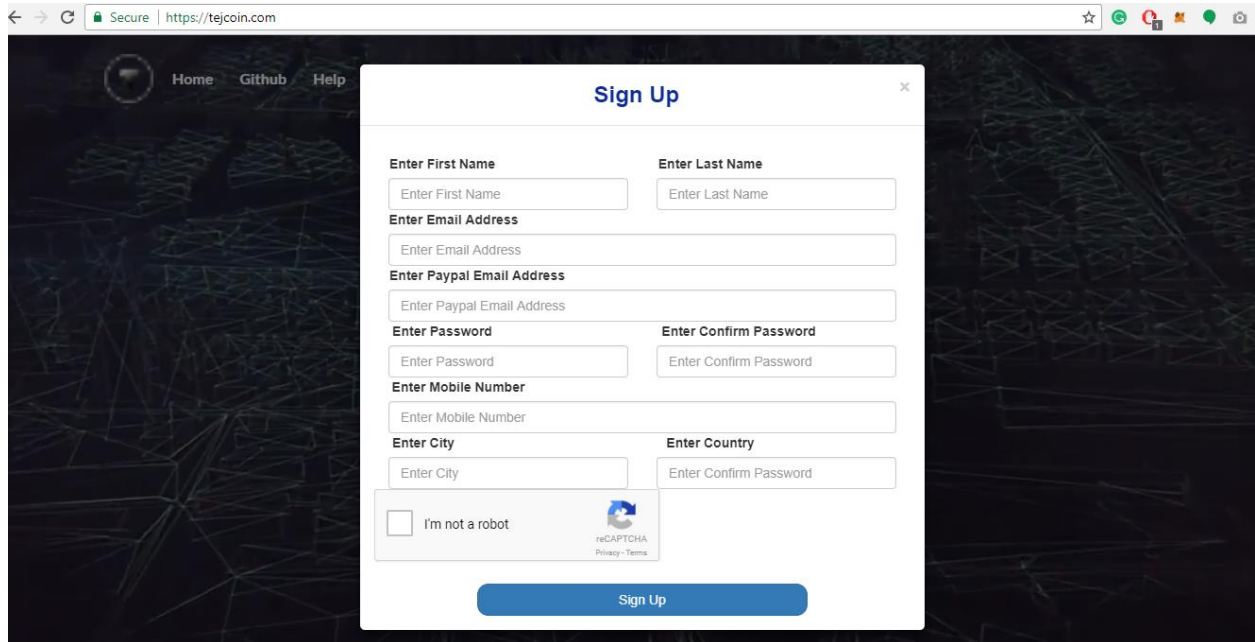


How to use Tej E-cash system in details

Sign up



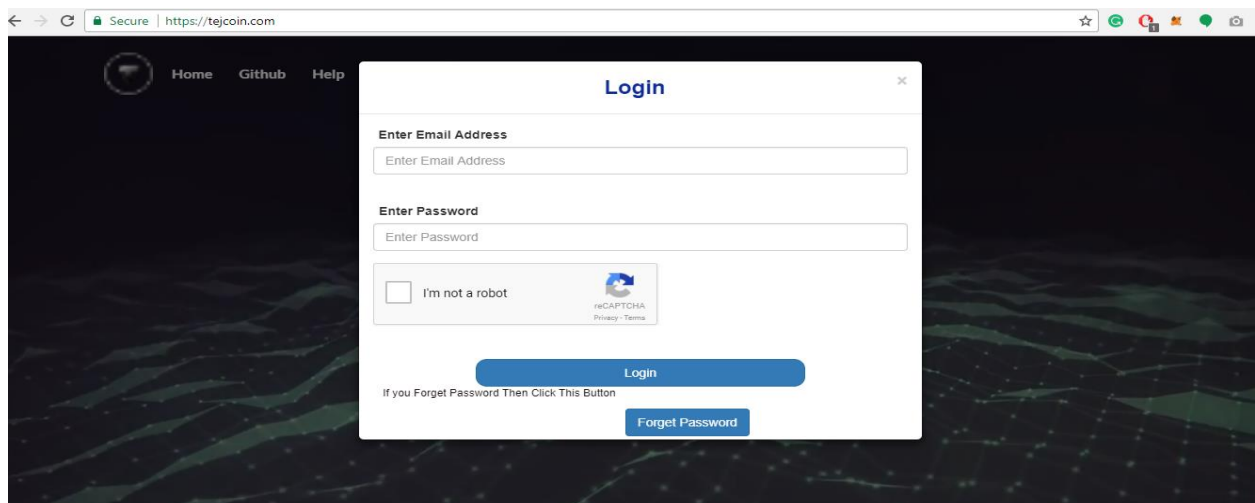
The screenshot shows a web browser window with the URL <https://tejcoin.com>. The page features a dark background with a network-like pattern. A white modal window titled "Sign Up" is centered on the screen. The form contains the following fields:

- Enter First Name**: Input field for the first name.
- Enter Last Name**: Input field for the last name.
- Enter Email Address**: Input field for the email address.
- Enter Paypal Email Address**: Input field for the PayPal email address.
- Enter Password**: Input field for the password.
- Enter Confirm Password**: Input field for the confirm password.
- Enter Mobile Number**: Input field for the mobile number.
- Enter City**: Input field for the city.
- Enter Country**: Input field for the country.

Below the input fields, there is a checkbox labeled "I'm not a robot" and a reCAPTCHA widget. At the bottom of the modal, there is a blue button labeled "Sign Up".

- Here you have to give details about you and sign up with us. First sign up here and verified the email address and then try to login.

Login



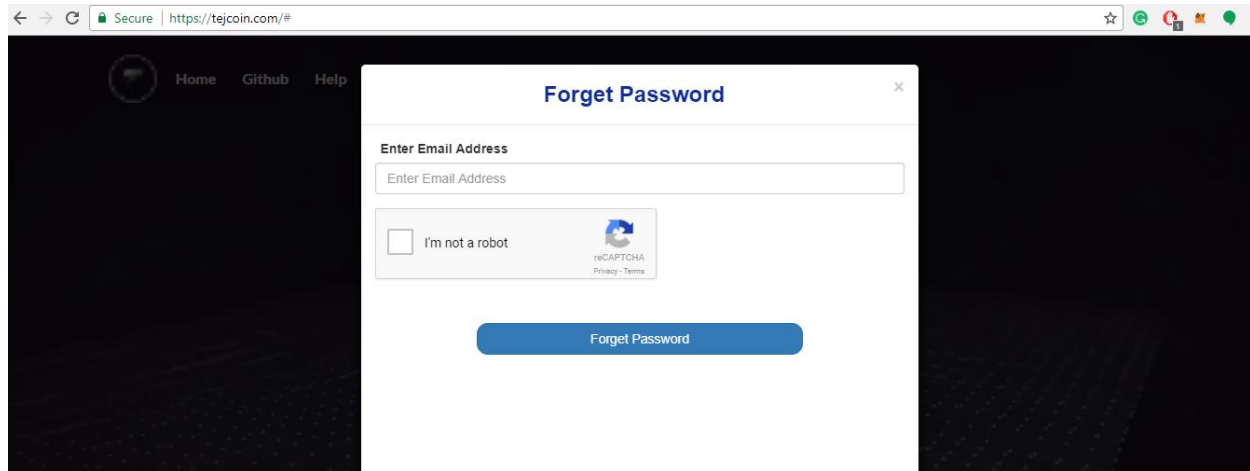
The screenshot shows the same web browser window with the URL <https://tejcoin.com>. A white modal window titled "Login" is centered on the screen. The form contains the following fields:

- Enter Email Address**: Input field for the email address.
- Enter Password**: Input field for the password.

Below the input fields, there is a checkbox labeled "I'm not a robot" and a reCAPTCHA widget. At the bottom of the modal, there is a blue button labeled "Login". Below the "Login" button, there is a link that says "If you Forget Password Then Click This Button" and a blue button labeled "Forget Password".

- First verified the mail and after that try to login with your mail id and password.

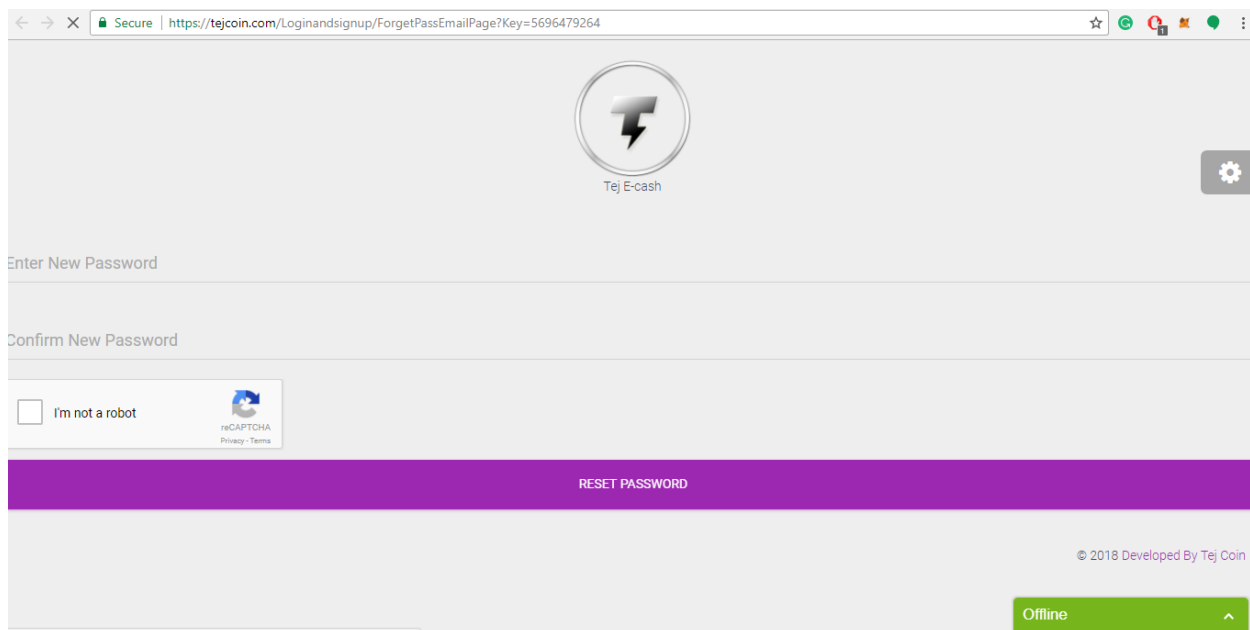
Forgetpassword



The screenshot shows a web browser window with the URL <https://tejcoin.com/#>. A modal titled "Forget Password" is displayed in the center. It contains the following elements:

- A header "Forget Password" with a close button (X).
- A label "Enter Email Address" above a text input field.
- A checkbox labeled "I'm not a robot" next to a reCAPTCHA widget.
- A blue button labeled "Forget Password" at the bottom.

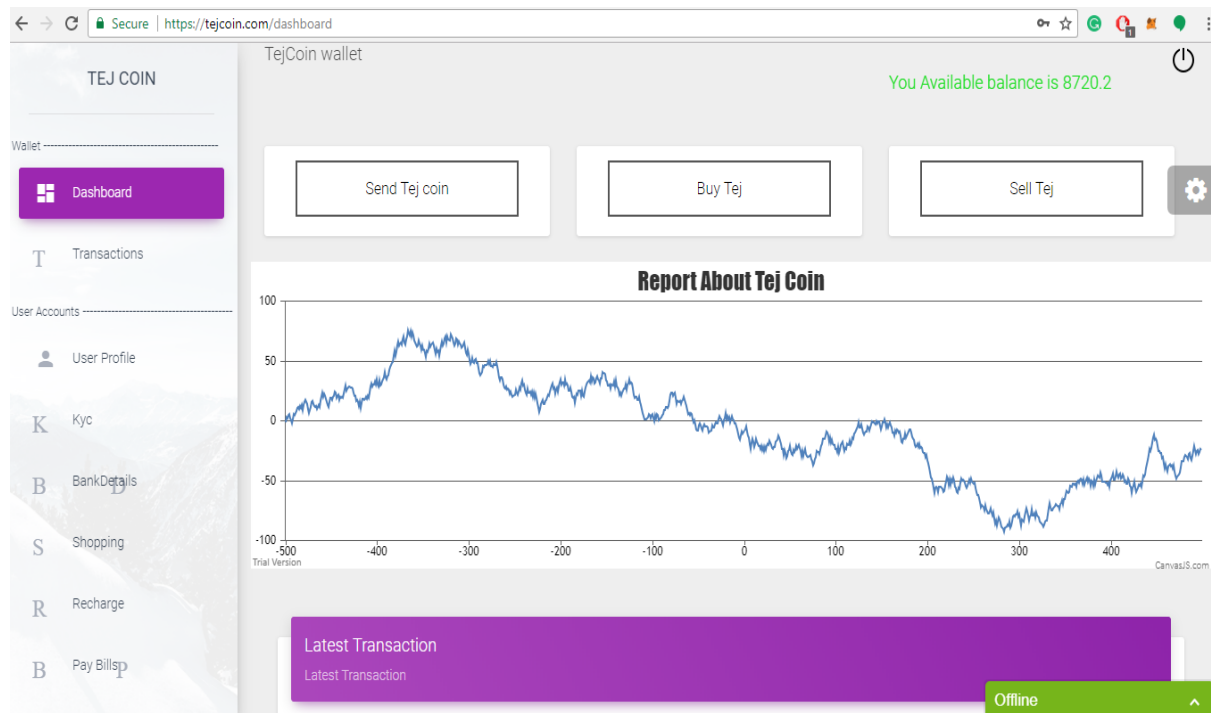
- Here please enter your true email id so you will get the mail for set new password.



The screenshot shows the "Reset Password" page on the Tejcoin website. The URL is <https://tejcoin.com/Loginandsignup/ForgetPassEmailPage?Key=5696479264>. The page features the Tej E-cash logo at the top center. Below the logo, there are two input fields labeled "Enter New Password" and "Confirm New Password". A reCAPTCHA widget is positioned below these fields. A prominent purple button labeled "RESET PASSWORD" is centered at the bottom of the form area. The footer includes the copyright notice "© 2018 Developed By Tej Coin" and an "Offline" status indicator.

- When you will get email then click on button and you will get this page and here change your password and try to login with us.

Dashborad



- After successfully login you will get the dashboard of tej e-cash.

Send tej Button

Tej E-cash Send

You Available balance is **8720.2**

Enter email address

₹

How much tej you want to transfer

All

Transaction Fee: 2%

Enter your Password

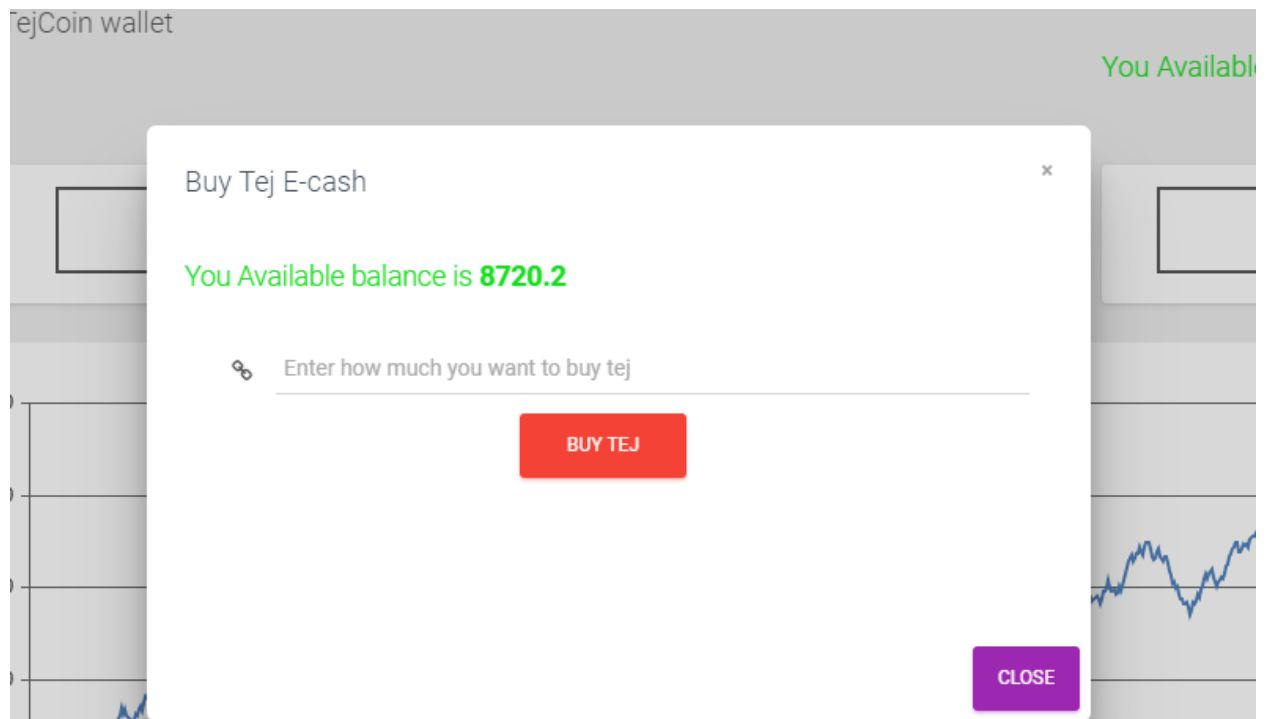
Please fill in this field.

SEND FROM WALLET

CLOSE

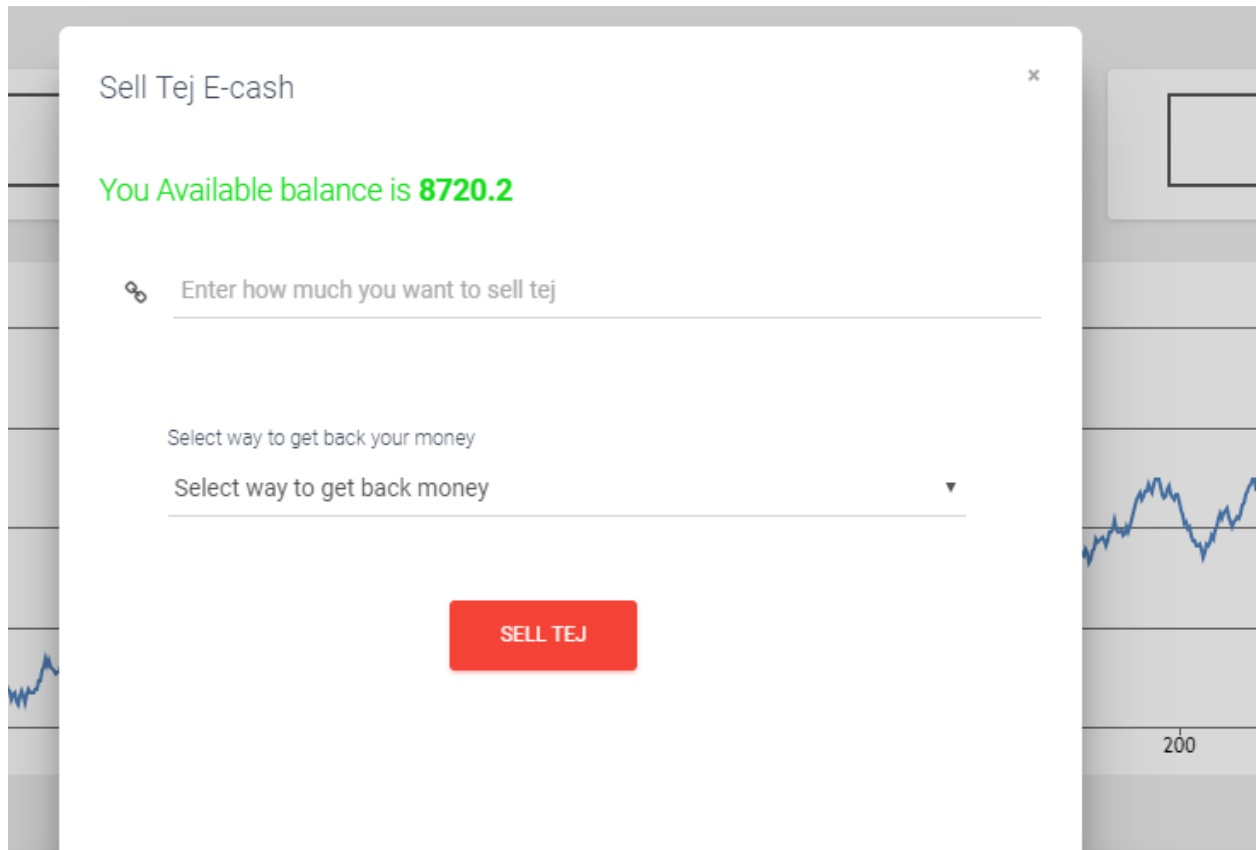
- When you click on send tej cash button then you will get this model and in this model you can write the receiver email id (register must sign up with us) and amount of tej to transfer and your password then you will get verified model and click on send on that button then you are able to send tej e-cash.

Buy tej Button




- When you click on buy tej button then you will get this model in this model you can write the amount how much you want tej and after that you will get the receipt. In receipt you will get how much USD you have to pay for buying tej. And you have to pay money on paypal so you must have to paypal account.

Sell tej Button




Sell Tej E-cash ×

You Available balance is **8720.2**

 Enter how much you want to sell tej

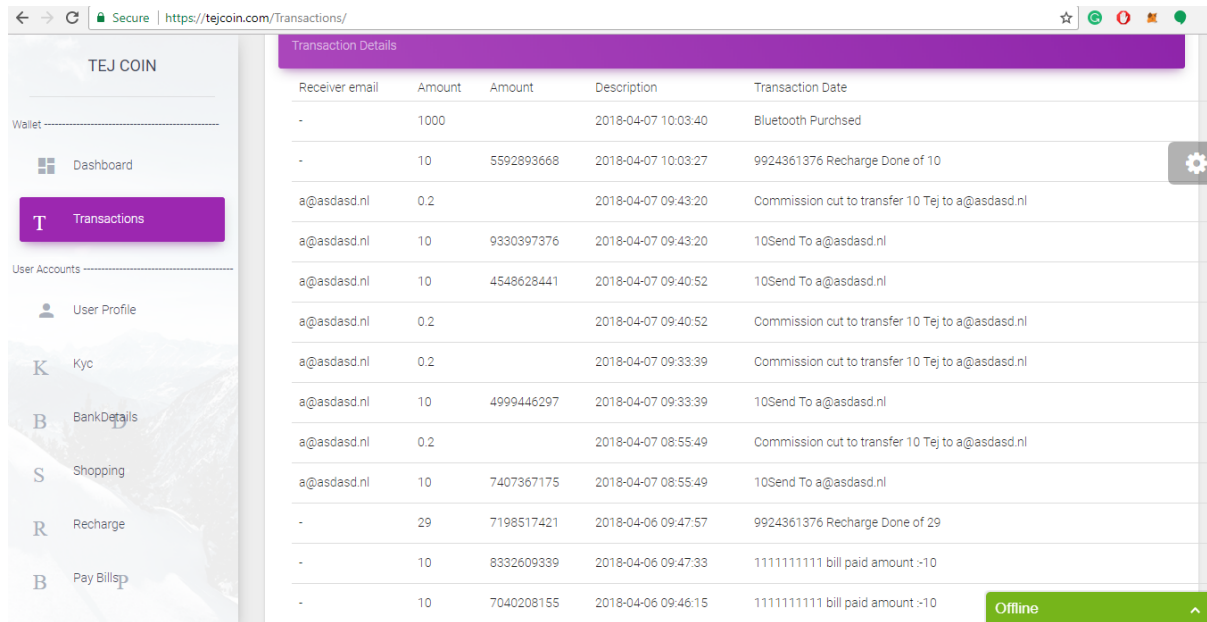
Select way to get back your money

Select way to get back money 

SELL TEJ

- When you click on sell tej button then you will get this model in this model you have to write how much tej you want to sell and in which way you like to get money back (paypal or bank).

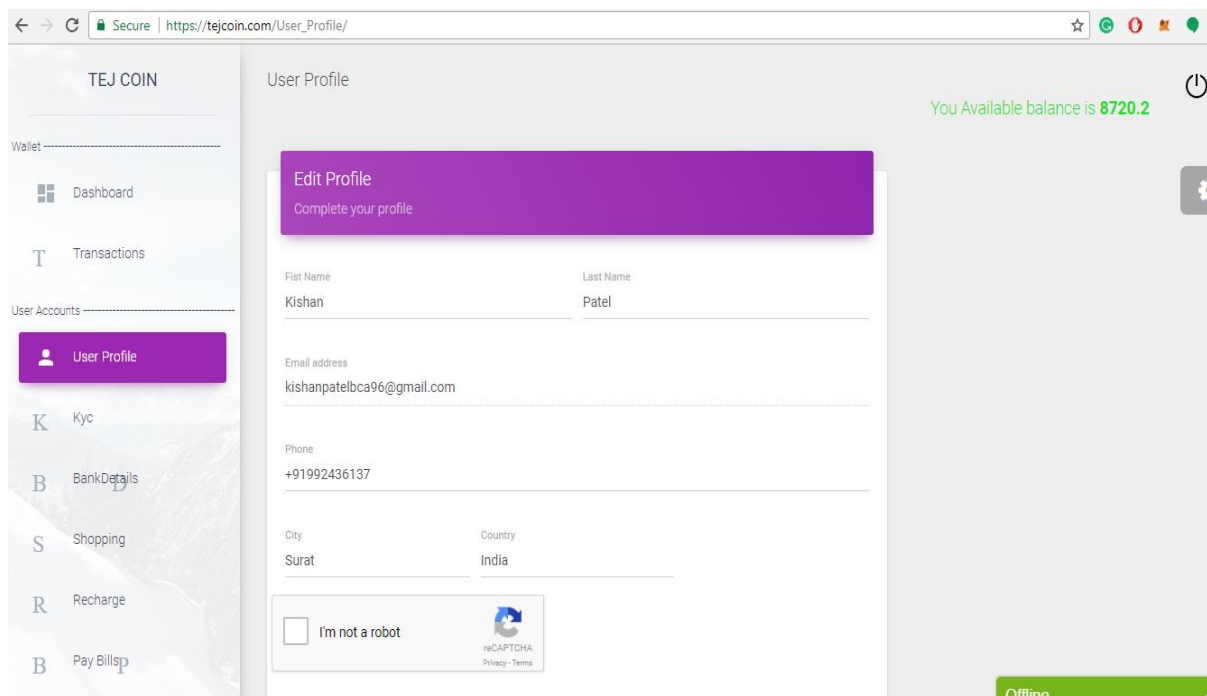
Transaction



Transaction Details				
Receiver email	Amount	Amount	Description	Transaction Date
-	1000		2018-04-07 10:03:40	Bluetooth Purchsed
-	10	5592893668	2018-04-07 10:03:27	9924361376 Recharge Done of 10
a@asdasd.nl	0.2		2018-04-07 09:43:20	Commission cut to transfer 10 Tej to a@asdasd.nl
a@asdasd.nl	10	9330397376	2018-04-07 09:43:20	10Send To a@asdasd.nl
a@asdasd.nl	10	4548628441	2018-04-07 09:40:52	10Send To a@asdasd.nl
a@asdasd.nl	0.2		2018-04-07 09:40:52	Commission cut to transfer 10 Tej to a@asdasd.nl
a@asdasd.nl	0.2		2018-04-07 09:33:39	Commission cut to transfer 10 Tej to a@asdasd.nl
a@asdasd.nl	10	4999446297	2018-04-07 09:33:39	10Send To a@asdasd.nl
a@asdasd.nl	0.2		2018-04-07 08:55:49	Commission cut to transfer 10 Tej to a@asdasd.nl
a@asdasd.nl	10	7407367175	2018-04-07 08:55:49	10Send To a@asdasd.nl
-	29	7198517421	2018-04-06 09:47:57	9924361376 Recharge Done of 29
-	10	8332609339	2018-04-06 09:47:33	1111111111 bill paid amount :-10
-	10	7040208155	2018-04-06 09:46:15	1111111111 bill paid amount :-10

- Here you will get all the details about your transactions.

User Profile



User Profile

You Available balance is **8720.2**

Edit Profile
Complete your profile

First Name: Kishan Last Name: Patel

Email address: kishanpatelbca96@gmail.com

Phone: +91992436137

City: Surat Country: India

☐ I'm not a robot

Offline

- Here you have to add your details. In details you have to write first & last name , your mobile number , city and country. You are not able to change your email id because it is fixed when you registered with us.

KYC details

TEJ COIN

Wallet

- Dashboard
- Transactions

User Accounts

- User Profile
- Kyc**
- BankDetails
- Shopping
- Recharge
- Pay Bills

Enter KYC Details


(Note :- Please enter bank details carefully because once you give Kyc details then you are not able to change it Thank You !)

You Available balance is 8720.2

Update Kyc Details
Complete your Kyc Details

Document 1: (Identity card)-

Document 2: (Address Proof)

☐ I'm not a robot 
reCAPTCHA
Privacy - Terms

Offline

- Here you have to get two documents one document of your identification and other is for your address proof.

Bank details

TEJ COIN

Wallet

- Dashboard
- Transactions

User Accounts

- User Profile
- Kyc
- BankDetails**
- Shopping
- Recharge
- Pay Bills

Bank Details

(Note :- Please enter bank details carefully because once you give bank details then you are not able to change it Thank You !)

You Available balance is 8720.2

Update Bank Details
Complete your Bank Details

Account holder name Account Number

IFCA Code

Bank Name

☐ I'm not a robot

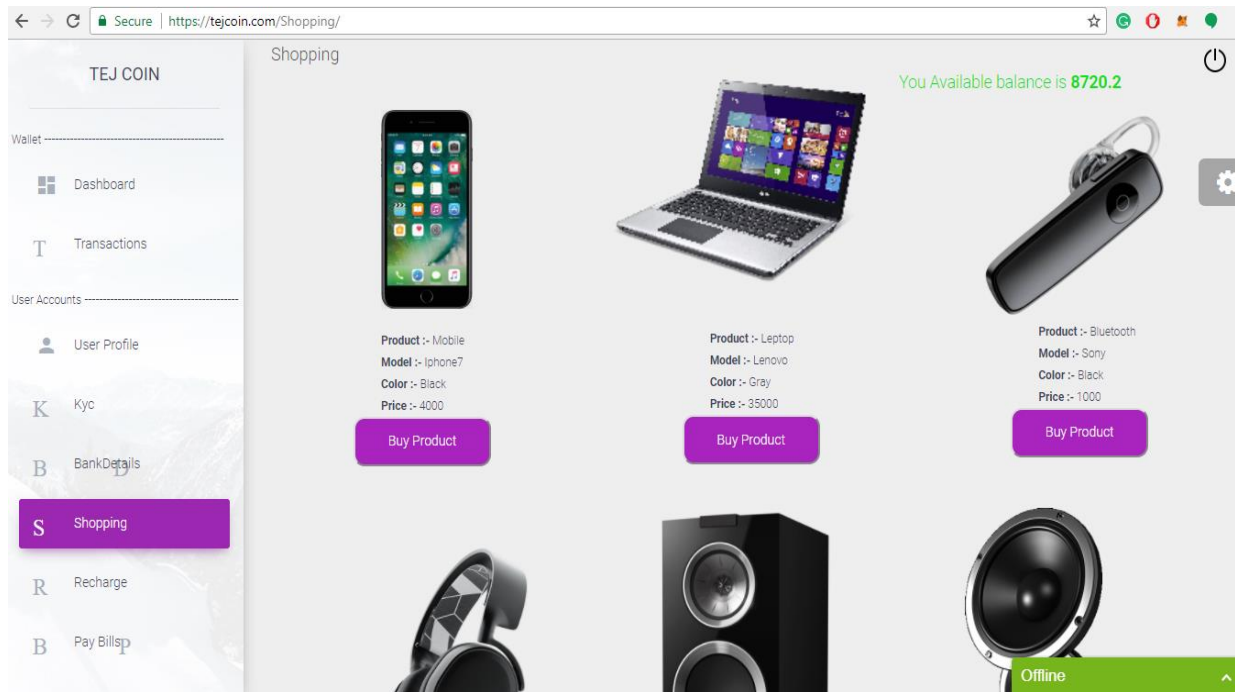
reCAPTCHA
Privacy - Terms

Update Profile

Offline

- Please kindly request you to enter true data here because when you want to sell tej and accept way to bank for getting money then this bank information used.
- Here you have to enter the name of bank account holder, account number, ifsc code and name of bank.

Shopping



- Here you can buy a product which you like but before buying you have to fund and here all the price is written in tej e-cash.
- When you try to buy product first you will get the confirmation model then you have to click on buy then after you buy that product.

Recharge

The screenshot shows a web browser window with the URL <https://tejcoin.com/Recharge/>. The page has a sidebar menu on the left with the following items: Dashboard, Transactions, User Accounts, User Profile, Kyc, BankDetails, Shopping, Recharge (highlighted in purple), and Pay Bills. The main content area is titled "Recharge your mobile balance" and displays "You Available balance is 8720.2". A purple box at the top of the main area contains the text "Mobile Recharge" and "Mobile Recharge". Below this, there are input fields for "Enter Mobile Number", "Select Operator" (with a dropdown menu), and "Amount". A checkbox labeled "I'm not a robot" is next to a reCAPTCHA logo. A purple button labeled "Do Recharge" is at the bottom of the form. The bottom right corner of the page shows an "Offline" status.

- Now this is demo but after government process this module work fine. in this you have to write the mobile number , sim card name and amount of how much balance you have to do and the click on do recharge button and the recharge process done.

Pay electronic bill

TEJ COIN

Pay Electricity Bill

You Available balance is 8720.2

Pay Electricity Bill

Customer number

Select Operator

Select Operator

State

Select State

Amount

☐ I'm not a robot

reCAPTCHA

Privacy Terms

Pay Bill

Offline

- Now this is demo but after government process this module work fine. In this section you have to write the customer number , operator name , state name and amount how much you want to pay bill.
 - After filling all the details click on pay bill button and the billing process done.
-
- ❖ Thanks for giving time and using tej e-cash system in your daily life .
 - ❖ If you have any query then contact us we will feel glad to help you.
 - ❖ Thank you so much