


Human Resources Analytics Dashboard

Attrition By Gender



Employee Count

1470

Attrition Count

237

Attrition Rate

16.12%

Average Year

7.01

Average Salary

6.50K

Average Age

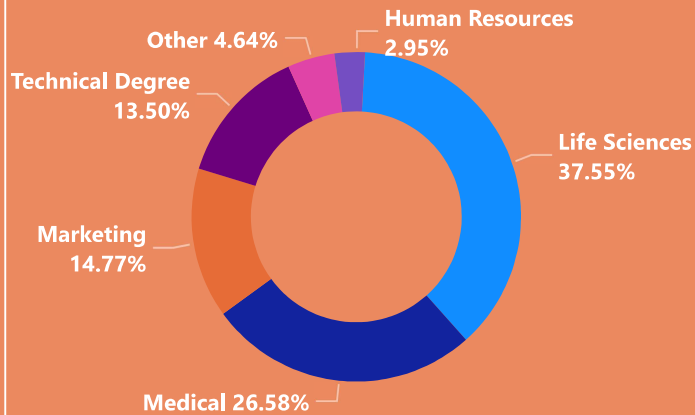
37

Human Resources

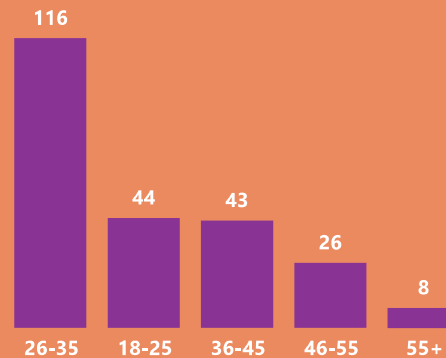
Research & Development

Sales

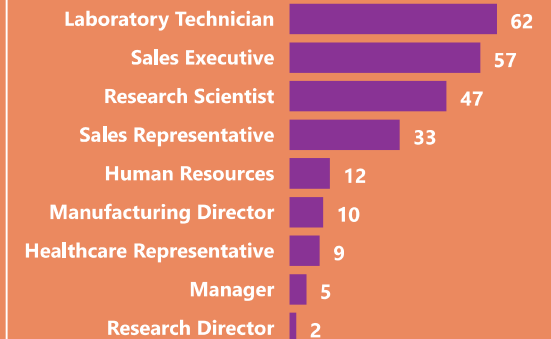
Attrition By Education Field



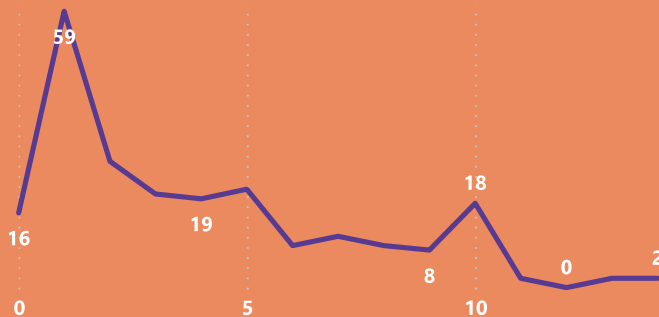
Attrition By Age Group



Attrition By Job Role



Attrition By Years At Company



Attrition By Job Satisfaction

JobRole	1	2	3	4	Total
Healthcare Representative	2	2	1	4	9
Human Resources	5	2	3	2	12
Laboratory Technician	20	8	21	13	62
Manager	1	2	1	1	5
Manufacturing Director	2	2	4	2	10
Research Director	0	1	1	0	2
Research Scientist	13	10	15	9	47
Sales Executive	16	9	18	14	57
Sales Representative	7	10	9	7	33
Total	66	46	73	52	237

Attrition By Salary Slab

