

Telangana Tourism Project

Filter

Property Name

All

City

All

Booking Status

All

Booking Platform

All

Month

All

Week

All

Occupancy %

62 %

Revenue


14.92K

Avg. Rating


3.62

Split by City


Revenue



Occupancy %



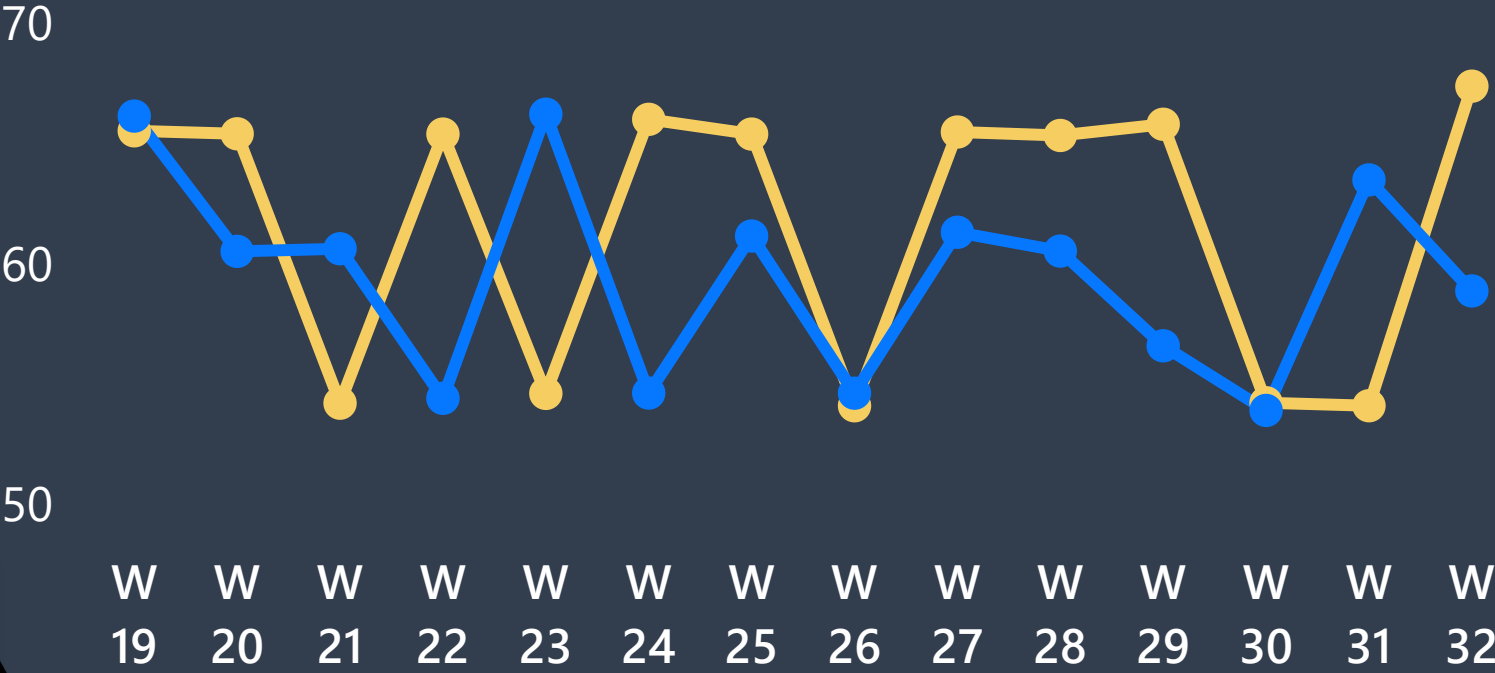
Avg. Rating



Property Name	Property_id	City	Avg. Revenue	Avg. Occupancy%	
Atliq Palace	17563	Bangalore	15149.06	63.39	✓
Atliq Grands	18558	Bangalore	14602.51	56.03	⚠
Atliq City	18560	Bangalore	14434.13	62.96	✓
Atliq Bay	18562	Bangalore	14270.62	62.46	✓
Atliq Seasons	17564	Mumbai	19504.08	46.75	✗
Atliq Blu	18561	Bangalore	14069.19	65.48	✓
Atliq Exotica	17559	Bangalore	15985.29	61.50	✓

Trend by Week

Occupancy Rating



Occupancy% by Day Type

weekday



weekend



Booking % by Platform

direct offline



journey



tripster



direct online



logtrip



makeyourtrip



others

