



Prototype

21/03/19 19:05


Author: John Doe

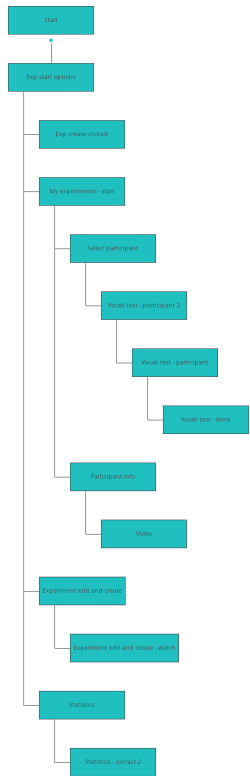
File name: Prototype.vp

Version 1.0

Site Map


01.



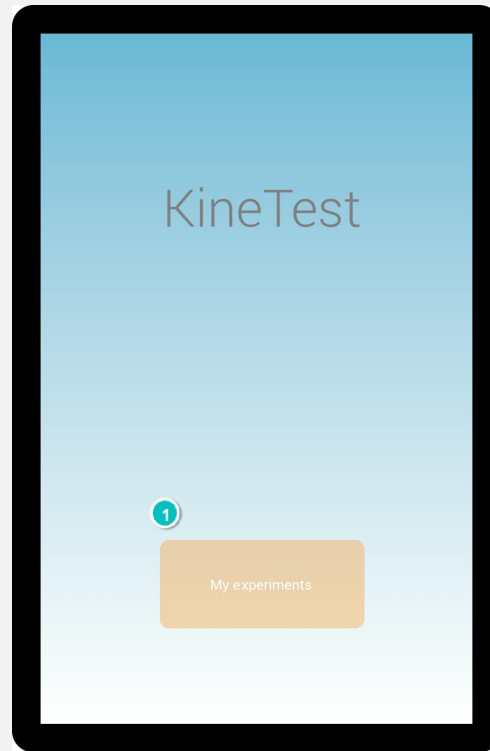


Screens

02.



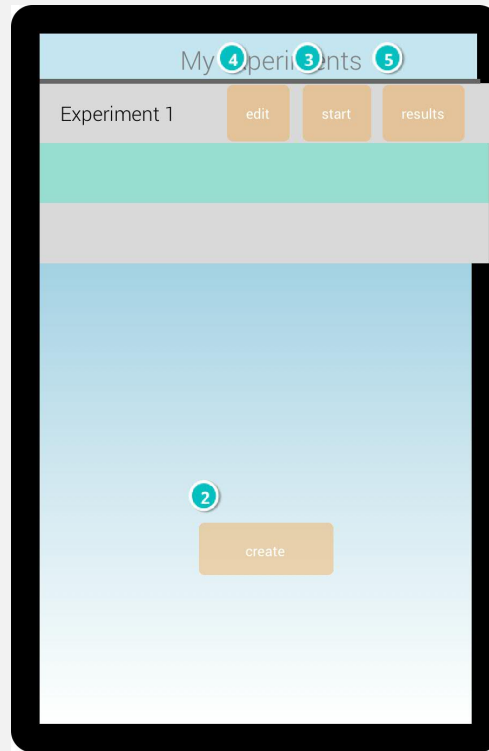
Start



Interactions

- 1 **on Click:** goes to 'Exp start options' →

Exp start options



Interactions

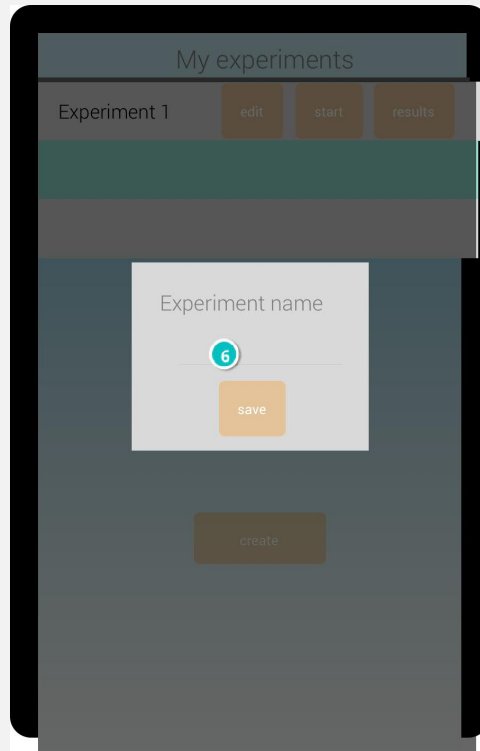
2 on Click: goes to 'Exp create clicked' →

3 on Click: goes to 'My experiments - start' →

4 on Click: goes to 'Experiment edit and create' →

5 on Click: goes to 'Statistics' →

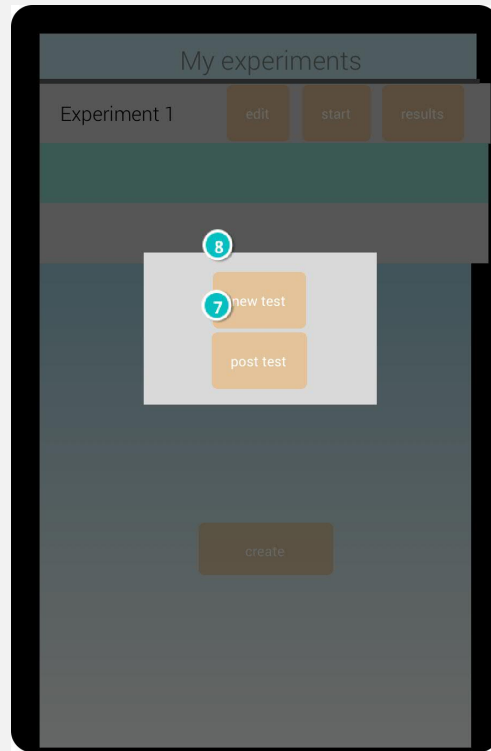
Exp create clicked



Interactions

6 on Click: goes to 'Experiment edit and create' →

My experiments - start

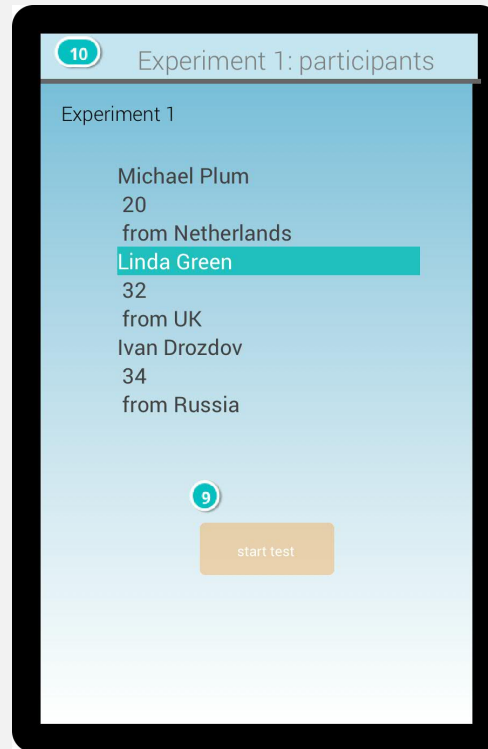


Interactions

7 on Click: goes to 'Select participant' →

8 on Click: goes to 'Participant info' →

Select participant



Interactions

9 on Click: goes to 'Vocab test - participant 2' →

10 on Click: goes to 'Exp start options' →

Participant info

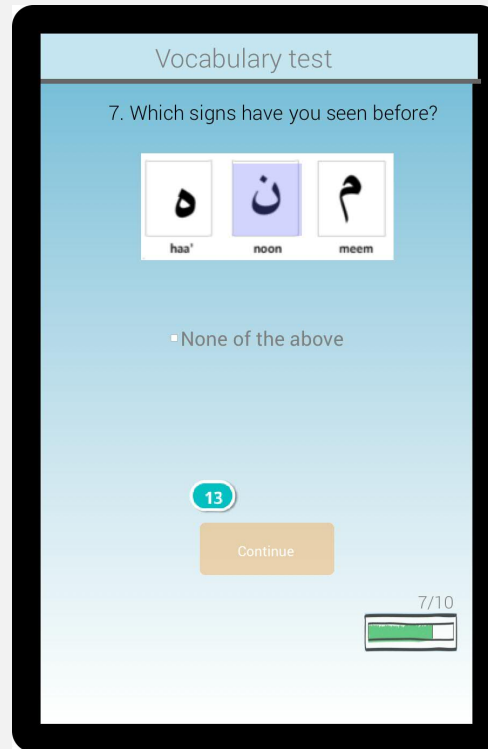
The image shows a mobile app prototype screen titled "Participant info". The screen has a light blue background. At the top, there is a header bar with a teal circle containing the number "12" and the text "Participant info". Below the header, there are four input fields, each with a label above it: "Name", "Age", "Where are you from?", and "Which languages do you speak?". At the bottom of the screen, there is a teal circle containing the number "11" and an orange button labeled "Start".

Interactions

11 on Click: goes to 'Video' →

12 on Click: goes to 'Exp start options' →

Vocab test - participant



Interactions

13 on Click: goes to 'Vocab test - done' →

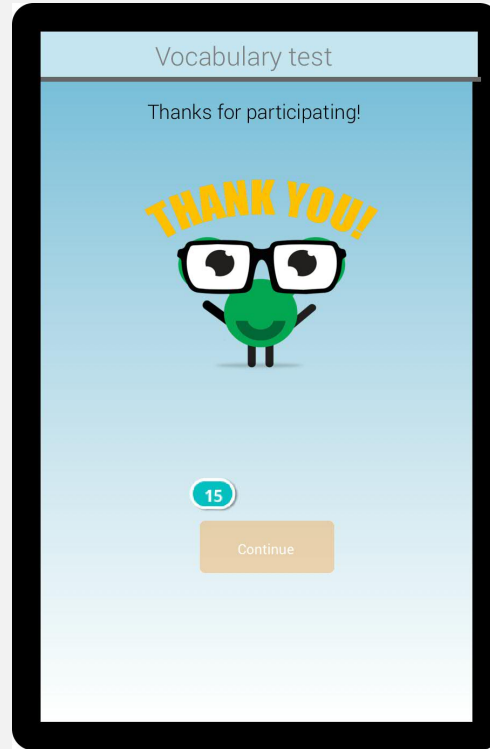
Vocab test - participant 2



Interactions

14 on Click: goes to 'Vocab test - participant' →

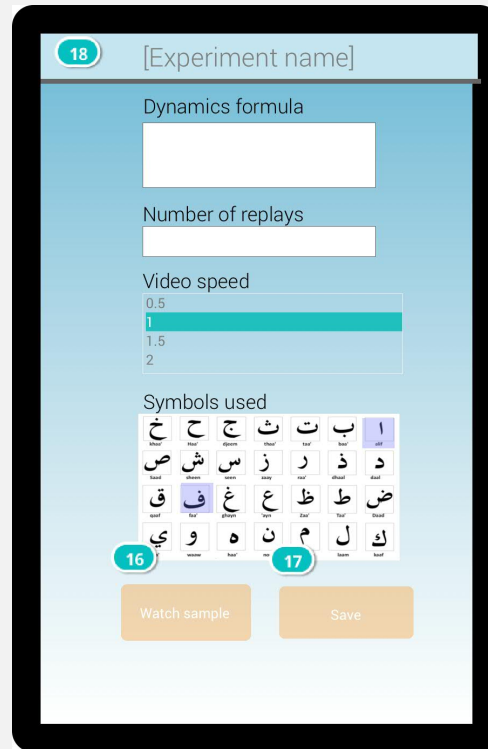
Vocab test - done



Interactions

15 on Click: goes to 'Exp start options' →

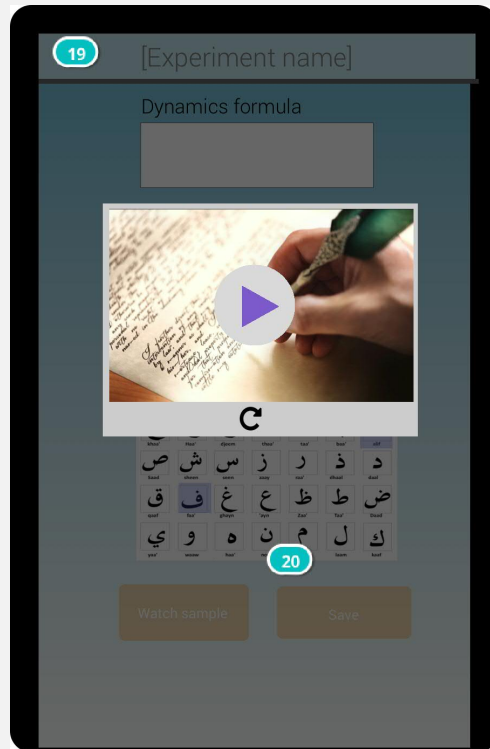
Experiment edit and create



Interactions

- 16 on Click: goes to 'Experiment edit and create - watch' →
- 17 on Click: goes to 'Exp start options' →
- 18 on Click: goes to 'Exp start options' →

Experiment edit and create - watch

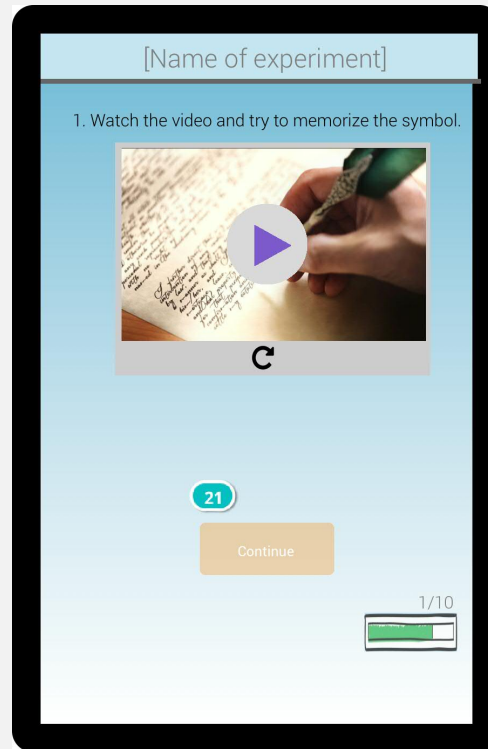


Interactions

19 on Click: goes to 'Exp start options' →

20 on Click: goes to 'Exp start options' →

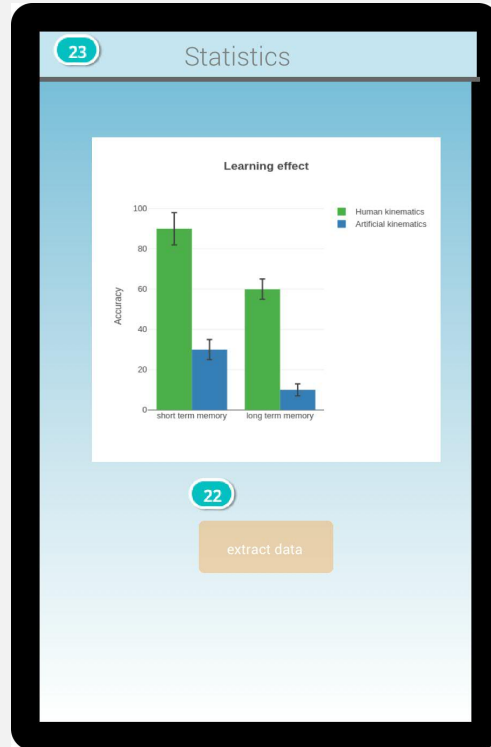
Video



Interactions

21 on Click: goes to 'Vocab test - participant 2' →

Statistics

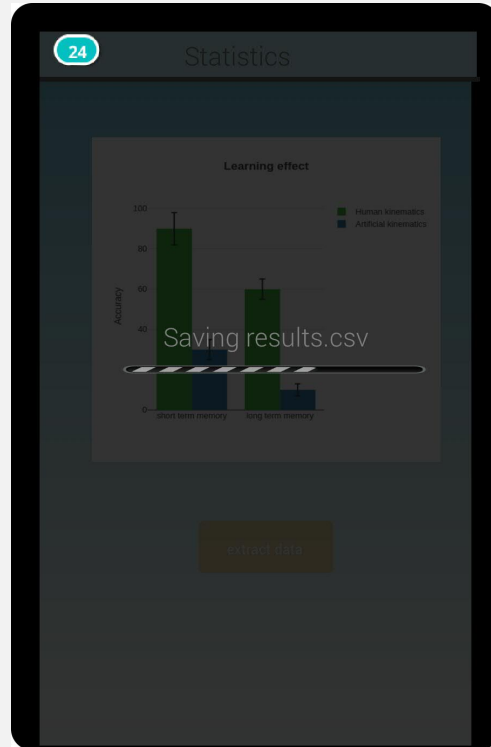


Interactions

22 on Click: goes to 'Statistics - extract 2' →

23 on Click: goes to 'Exp start options' →

Statistics - extract 2



Interactions

24 on Click: goes to 'Exp start options' →