



X3



X2

3





x8


















3X3 GRID FOR ROLL20
SQUARE = 1,5m







x6






X5







X1








X4









x7





