

CATEGORY 1

Average of ACTUAL PRICE | Average of DISCOUNTED PRICE

AVERAGE ACTUAL PRICE BY CATEGORY

Category	Average Actual Price
CATEGORY 1	45
CATEGORY 2	35
CATEGORY 3	25
CATEGORY 4	15

CATEGORY 1

Count of PRODUCT NAME

DISTRIBUTION OF PRODUCT RATINGS

Rating	Count
1	10
2	20
3	30
4	40
5	50

RATING


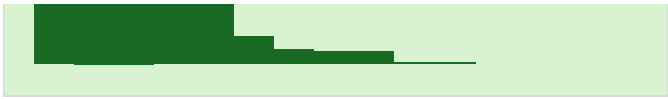
CATEGORY 1

POTENTIAL REVENUE BY CATEGORY

Category	Potential Revenue
CATEGORY 1	45
CATEGORY 2	35
CATEGORY 3	25
CATEGORY 4	15

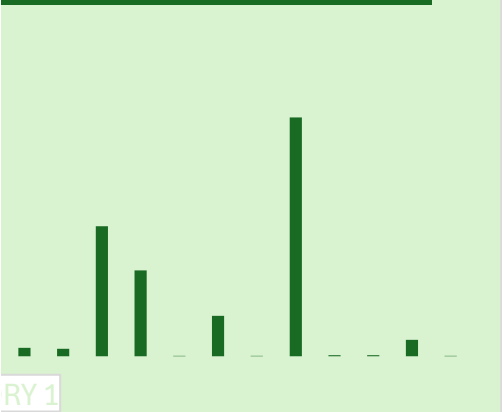
CATEGORY WITH HIGHEST DISCOUNT

Category	Highest Discount (%)
CATEGORY 1	45
CATEGORY 2	35
CATEGORY 3	25
CATEGORY 4	15



PRODUCT NAME

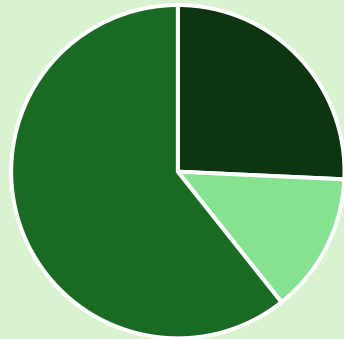
AMOUNT OF PRODUCTS BY CATEGORY



CATEGORY 1

AMOUNT OF PRODUCT NAME

UNIQUE PRODUCTS PER PRICE RANGE



PRODUCT ID

PRODUCT WITH HIGHEST AVERAGE RATING

