

# Olist Brazillian E-commerce Analysis

| Year |      |      |      |
|------|------|------|------|
| 2017 | 2018 | 2019 | 2020 |

Total Customers

99K

Total Freight

2.25M

Total price

£13.6M

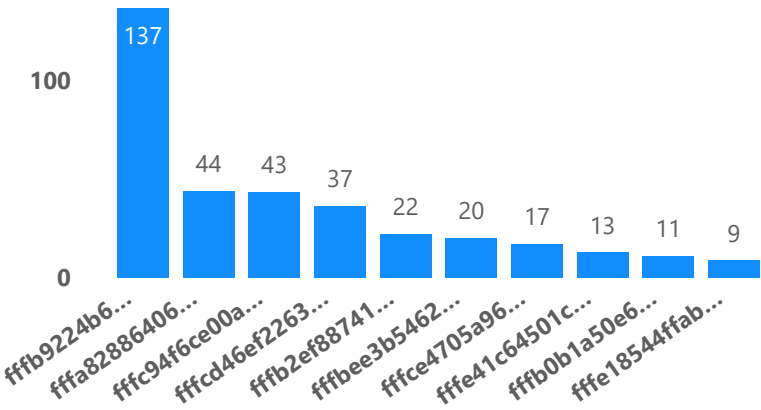
Total Sellers

3K

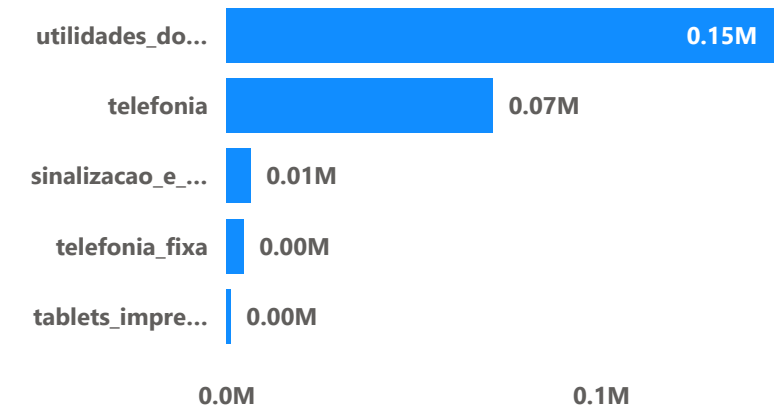
Total\_PaymentValue

£16M

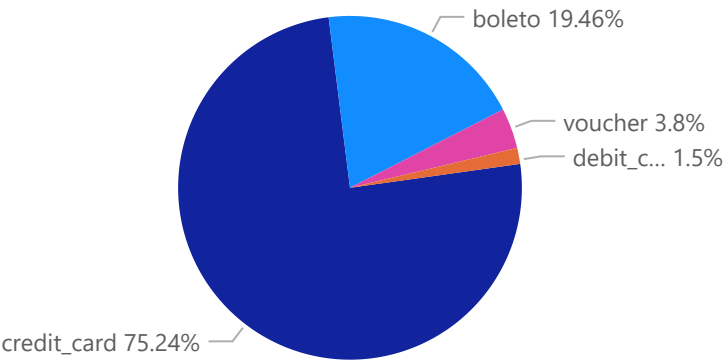
Total Freight by order\_id



Total Freight by product\_category\_name



Total Orders by payment\_type



Total Customers by geolocation\_state



Total Products by order\_estimated\_delivery\_date

