



Health Insurance Coverage Analysis

Total States

52

Health Insurance Coverag...

345M

Marketplace Health...

22M

Marketplace Tax Credits...

19M

Medicare Enrollment (2016)

113M

State

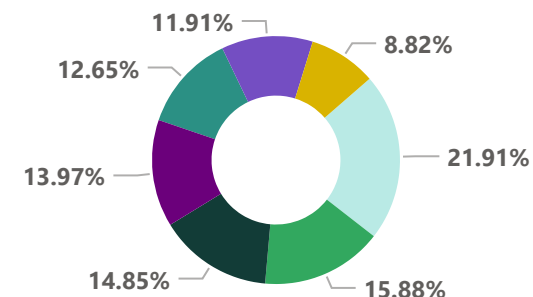
All



State	Average Monthly Tax Credit (2016)	Employer Health Insurance Coverage (2015)
New York	\$178	10895000
District of Columbia	\$183	388000
Utah	\$187	1897000
Massachusetts	\$190	4232000
Minnesota	\$203	3319000
New Mexico	\$212	884000
Arizona	\$230	3288000
Michigan	\$233	5876000

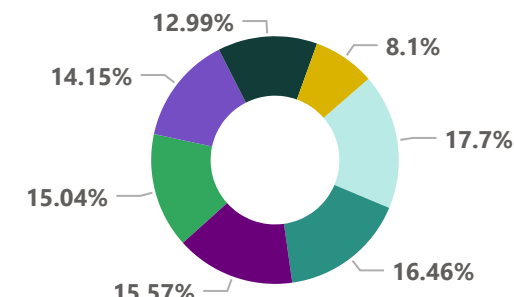
Sum of Uninsured Rate (2015) by State

State Alaska Arizona Alabama

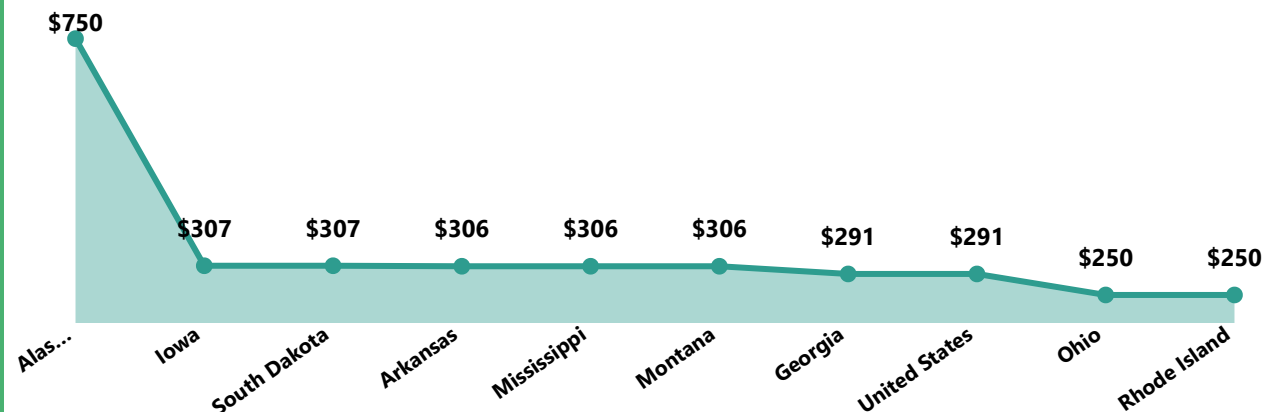


Sum of Uninsured Rate (2010) by State

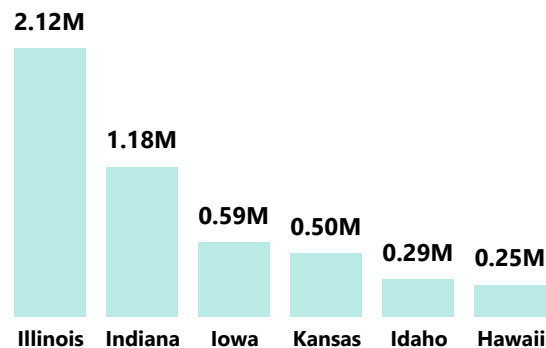
State Alaska California Arkansas



Sum of Average Monthly Tax Credit (2016) by State



Sum of Medicare Enrollment (2016) by State



Sum of Health Insurance Coverage Change (2010-2015) by State

