



PIZZA SALES REPORT

Pizza Category

Multiple selections

27.25

Avg Order Value

14295

Total Orders

389.61K

Total Revenue

1.59

Avg Pizza Per Order

22699

Total Pizza Sold



BUSIEST DAYS & TIMES

DAYS

Orders are highest on weekends
Friday/Saturday evenings.

MONTHLY

There are maximum orders from month of
July and January

SALES PERFORMANCE

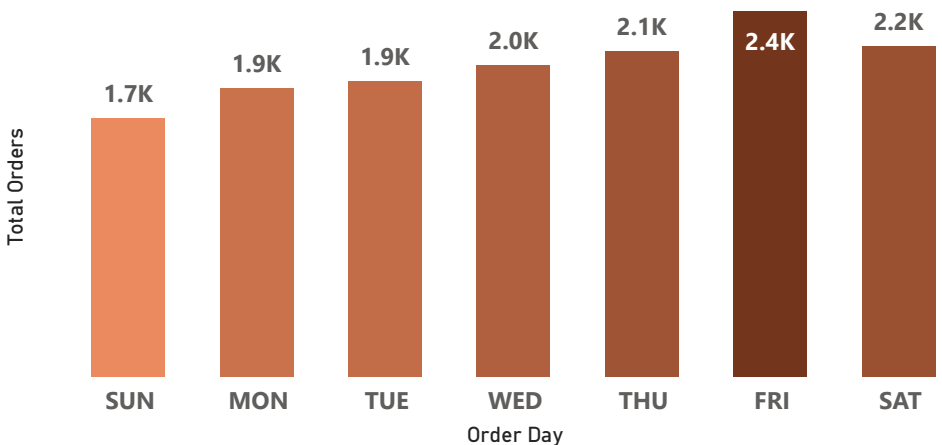
CATEGORY

Classic Category contributes to
maximum sales and total orders.

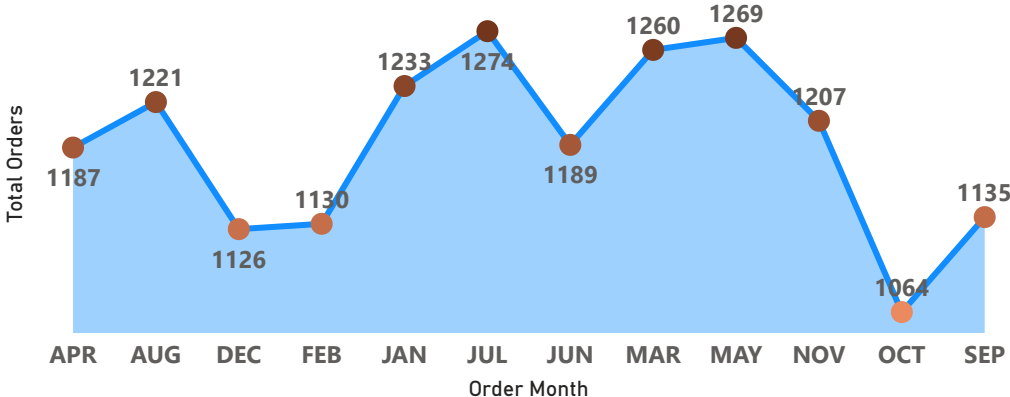
SIZE

Large pizza contributes to **maximum sales**

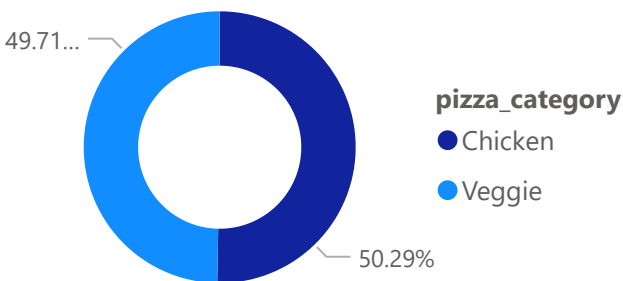
Total Orders by Order Day



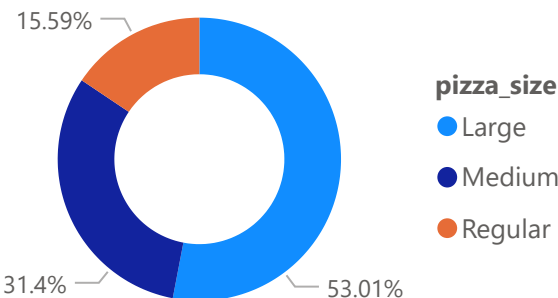
Total Orders by Order Month



% of Sales by pizza_category



% of Sales by pizza_size



Total Pizza Sold by pizza_category

