



**BECOME 10X: BOOSTING YOUR
PERFORMANCE AT WORK**

Tool #1

Want a research assistant
in your team who works 24/7?



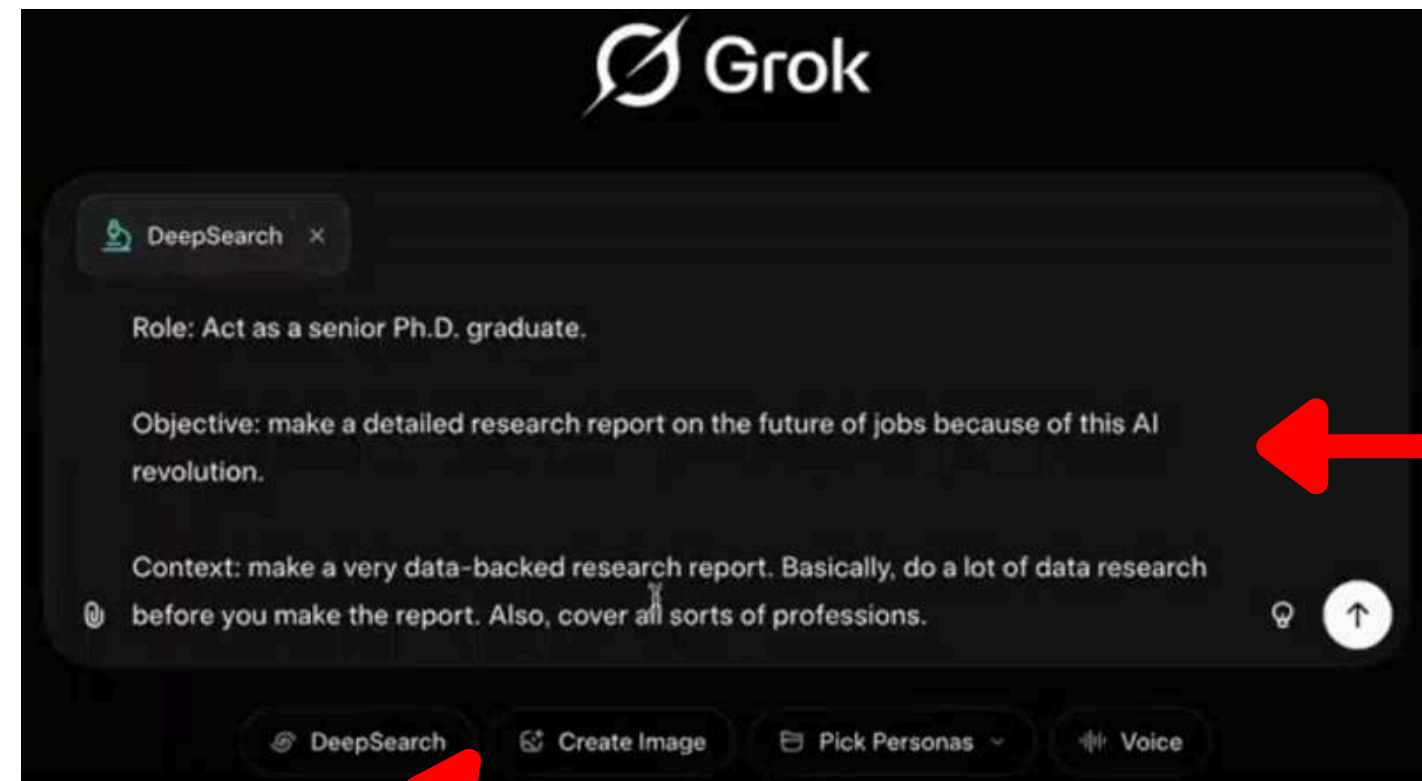
Grok

APPLICATION:

- Deep Search to make consultant level reports



Step 1: Go to Grok.com



Step 2: Give it a customized prompt according to your need by typing in the box or through text to speech button.

Step 3: Enable the deep research option here

What is a prompt: In AI, a prompt is the input provided to a model to elicit a specific response

Role: Act as a senior Ph.D. graduate.

Objective: make a detailed research report on the future of jobs because of this AI revolution.

Context: make a very data-backed research report. Basically, do a lot of data research before you make the report. Also, cover all sorts of professions.

Key Insights on AI's Impact on the Future of Jobs

- **Net Positive but Uneven Transformation:** Research suggests AI will create more jobs than it displaces by 2030, with a projected net gain of 78 million roles globally, though 92 million may be lost—highlighting the need for reskilling to manage 22% labor market churn. It seems likely that

It will start generating the detailed and structured output

At the end, you will get a detailed report as per your requirement, also with all the references and its links.

Impacts Across Professions

AI's effects vary by profession, with net growth in tech-driven roles and declines in routine ones. Below is a summary table of projected changes by 2030, based on employer surveys.

Profession Category	Example Roles	Net Job Growth/Decline (%)	Key AI Impact	Vulnerability Level
Tech/AI Specialists	AI/ML Engineers, Data Scientists	+41% to +82%	Augmentation & Creation	Low (High Demand)
Administrative/Clerical	Data Entry Clerks, Admin Assistants	-21% to -40%	High Automation	High
Healthcare Providers	Radiologists, Nurses	+3% (Annual Growth)	Task Augmentation	Medium
Educators	Teachers, Mentors	Stable to +10%	Admin Relief	Low
Creative Professionals	Designers, Writers	-10% to +20% (Shift to Oversight)	Tool Integration	Medium-High


Bonus Tool

Why Grok? Want to try the same
in gemini, chatgpt, etc?

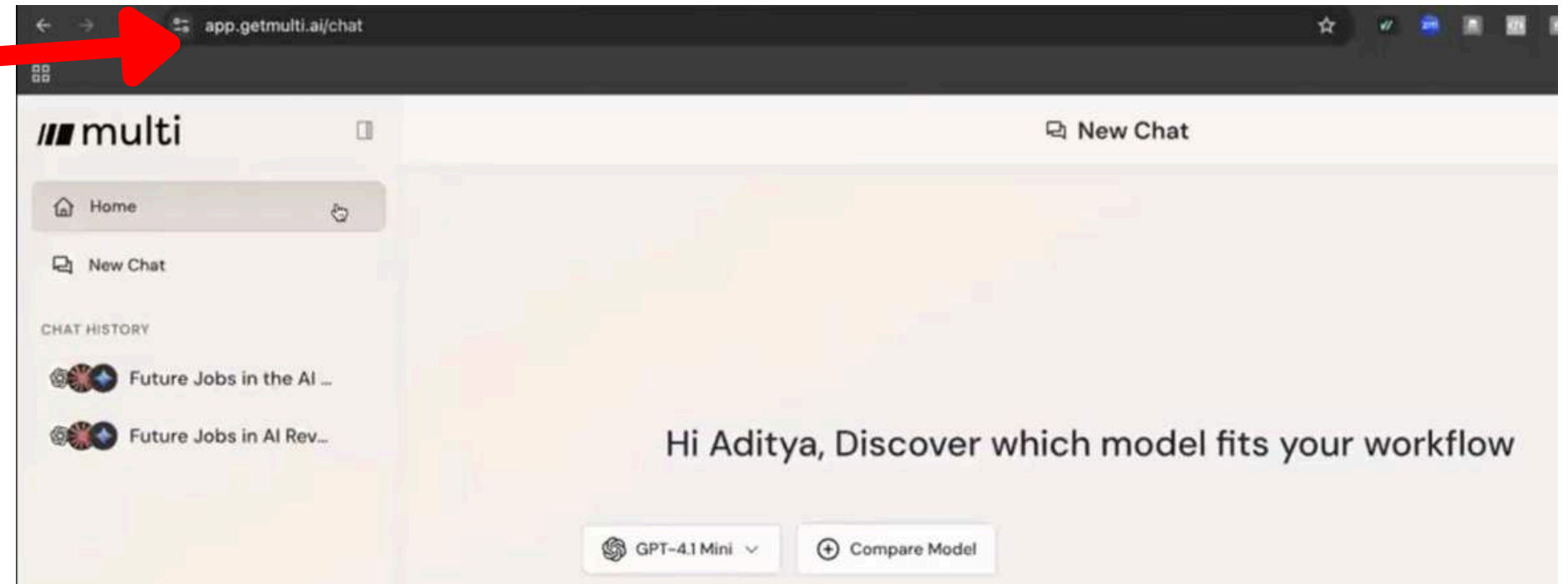
Get Multi

APPLICATION:

- Your all-in-one AI companion for writing, coding, research, design, automation, and productivity-faster, smarter, and effortless.

The logo for 'Multi' features a stylized icon on the left consisting of three slanted, parallel black bars of increasing height. To the right of this icon, the word 'multi' is written in a lowercase, bold, sans-serif typeface.

Step 1: Go to app.getmulti.ai

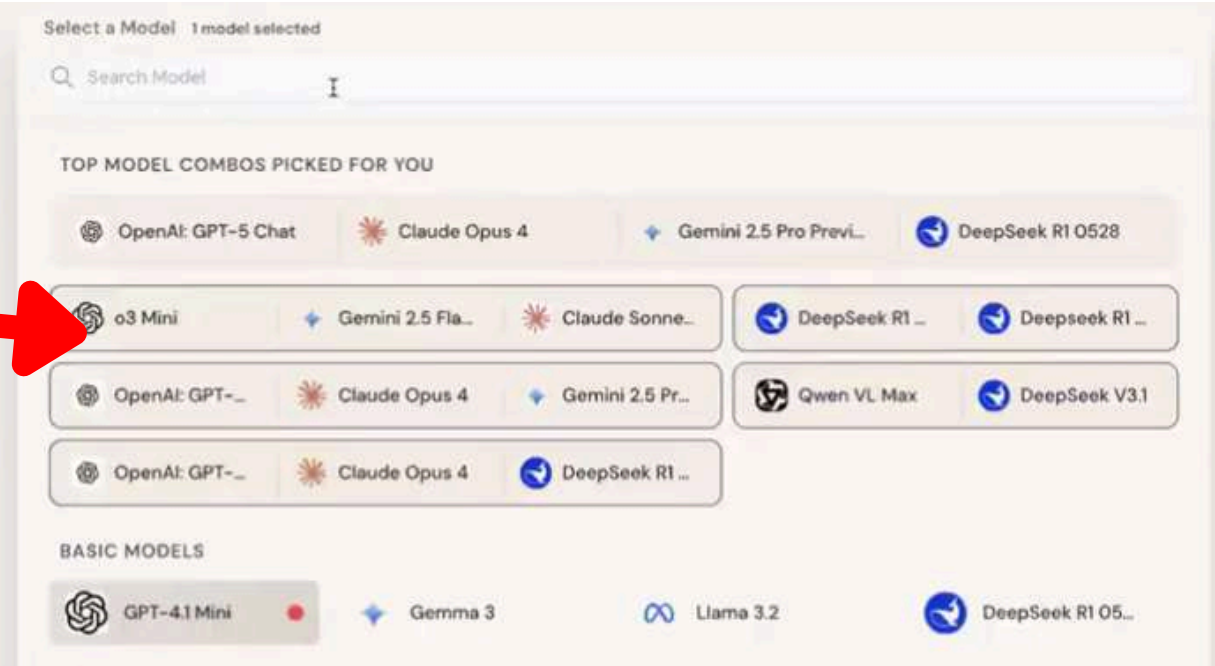


Step 2: Give it a customized prompt according to your need by typing in the box

A screenshot of the chat input area. It shows the same header and sidebar as the previous image. The main input box contains a customized prompt: 'Role: Act as a senior Ph.D. graduate. Objective: make a detailed research report on the future of jobs because of this AI revolution. Context: make a very data-backed research report. Basically, do a lot of data research before you make the report. Also, cover all sorts of professions.' A 'Send' button is located at the bottom right of the input box. A red arrow points from the text 'Step 2: Give it a customized prompt according to your need by typing in the box' to the input box. Another red arrow points from the 'Compare Model' button in this image to the text 'Step 3: Select the different models that you want to compare by clicking on Compare Model'.

Step 3: Select the different models that you want to compare by clicking on Compare Model

Step 4: Select all the models to compare



GPT-4.1 Mini	Claude Opus 4.5	DeepSeek: R1 Distill Llama 70B
Role: Act as a senior Ph.D. graduate. Objective: make a detailed research report on the future of jobs because of this AI revolution. Context: make a very data-backed research report. Basically, do a lot of data research before you make the report. Also, cover all sorts of professions.	Role: Act as a senior Ph.D. graduate. Objective: make a detailed research report on the future of jobs because of this AI revolution. Context: make a very data-backed research report. Basically, do a lot of data research before you make the report. Also, cover all sorts of professions.	Role: Act as a senior Ph.D. graduate. Objective: make a detailed research report on the future of jobs because of this AI revolution. Context: make a very data-backed research report. Basically, do a lot of data research before you make the report. Also, cover all sorts of professions.
<p>Research Report: The Future of Jobs in the Age of AI Revolution</p> <p>Executive Summary:</p> <p>The AI revolution is transforming global labor markets, automating routine tasks, and creating new job categories. This report synthesizes extensive data from sources like McKinsey, World Economic Forum, OECD, and LinkedIn economic reports to analyze AI's impact across professions, highlighting trends, risks, and opportunities.</p>	<p>The Future of Jobs in the AI Revolution</p> <p>A Data-Driven Research Report</p> <p>Author: Research Analysis Report Date: January 2026 Classification: Comprehensive Employment Impact Assessment</p> <p>Executive Summary</p> <p>The artificial intelligence revolution represents the most</p>	<p>Research Report: The Future of Jobs in the AI Revolution</p> <p>Introduction</p> <p>As AI technologies evolve, their implications for the labor market are profound. This report analyzes the potential impact across various professions, highlighting opportunities and challenges.</p> <p>1. Overview of AI Advancements</p> <p>AI technologies like machine learning, natural language processing, and robotics are advancing rapidly. By 2023, AI could create 97 million new jobs while eliminating 85 million, according to the World Economic Forum.</p> <p>2 Professions Affected</p>

All models generate answers simultaneously, and you can choose the best output .

Bonus Tool

Too lazy to type?

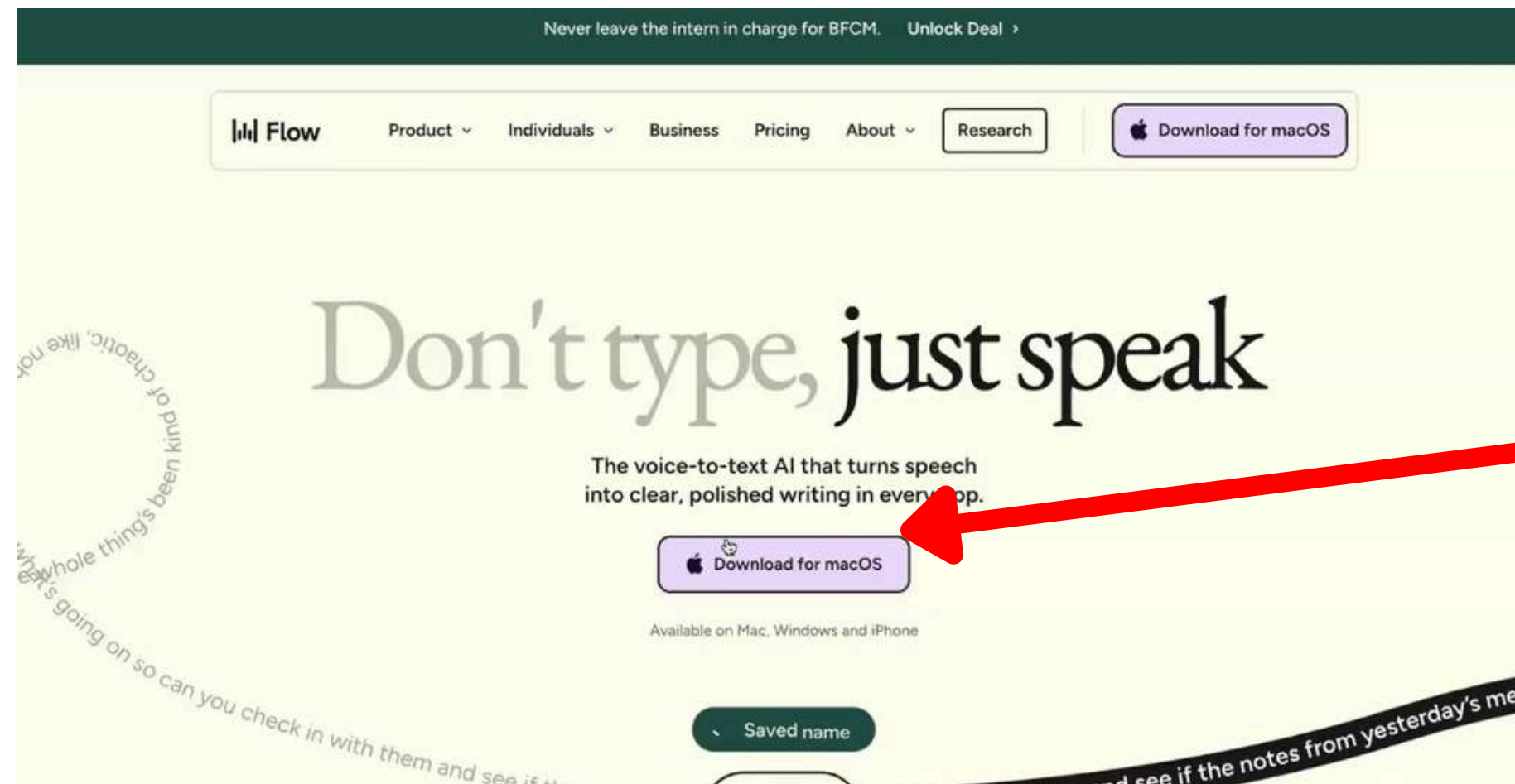

Wispr Flow AI

APPLICATION:

- No more typos. No more distractions. Just effortless, voice-powered writing. Write effortlessly with AI-powered dictation.



Step 1: Go to wisprflow.ai



Step 2: Download it from here
— available for Windows,
macOS, and mobile devices.

Click the trigger button and speak - your words will be captured by the system.



Tool #2

Want to analyse a scanned PDF or a file
and find insights from it?

Would you like to analyze stocks like Warren Buffet?

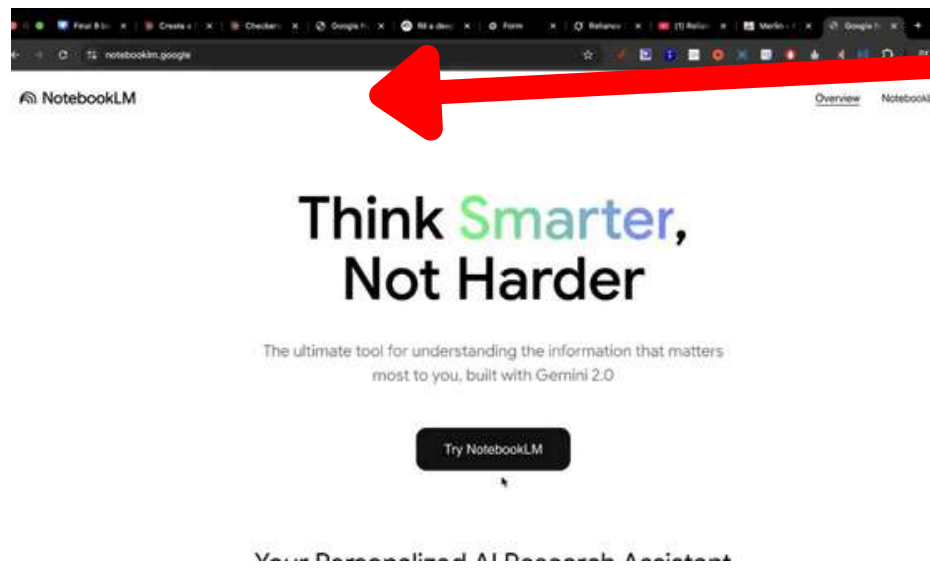


Notebook LM

APPLICATION:

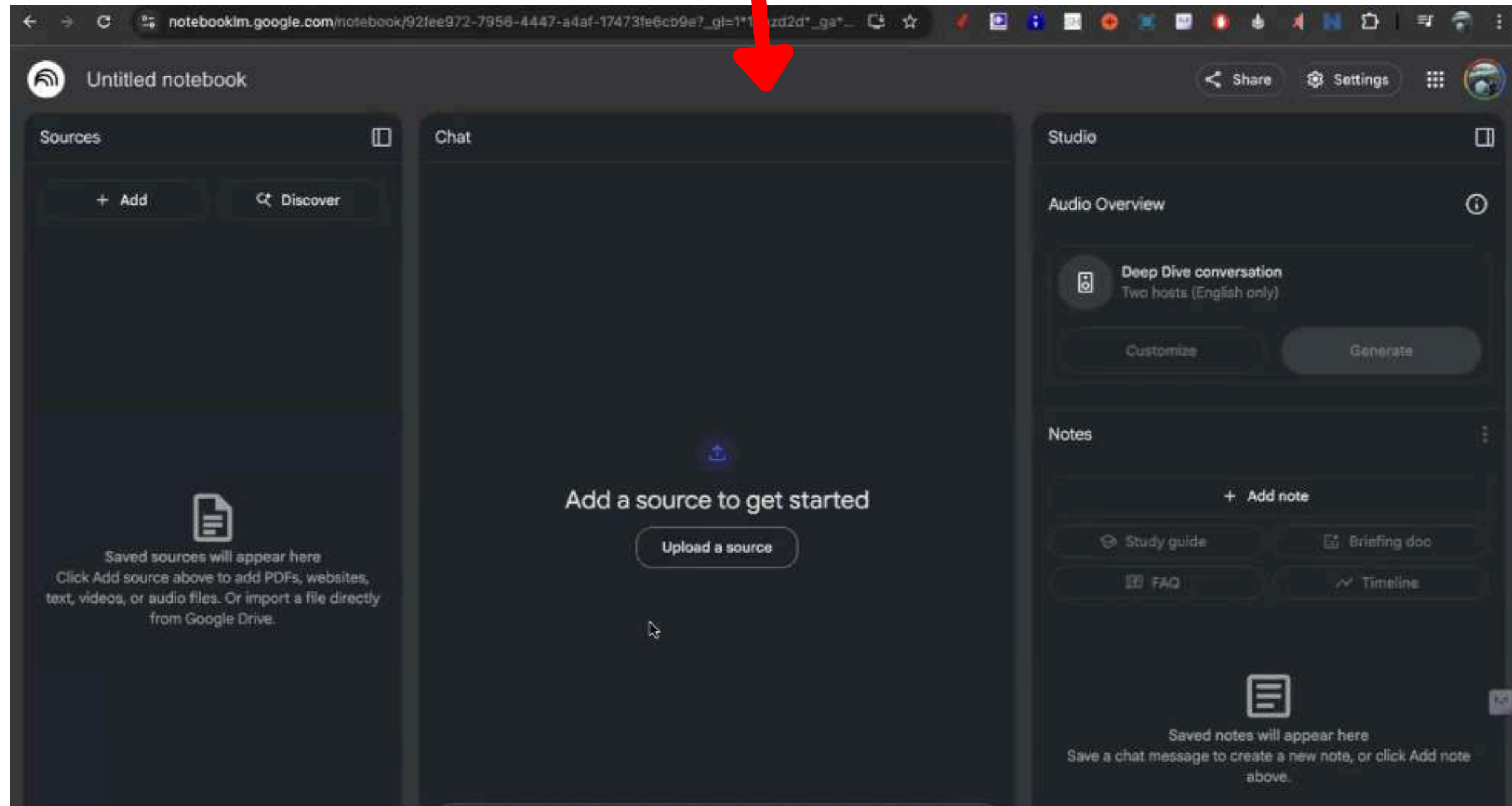
- Summaries any PDF, scanned document, book, link, article at click of a button. Generate PPTs, Infographics, Podcasts, etc

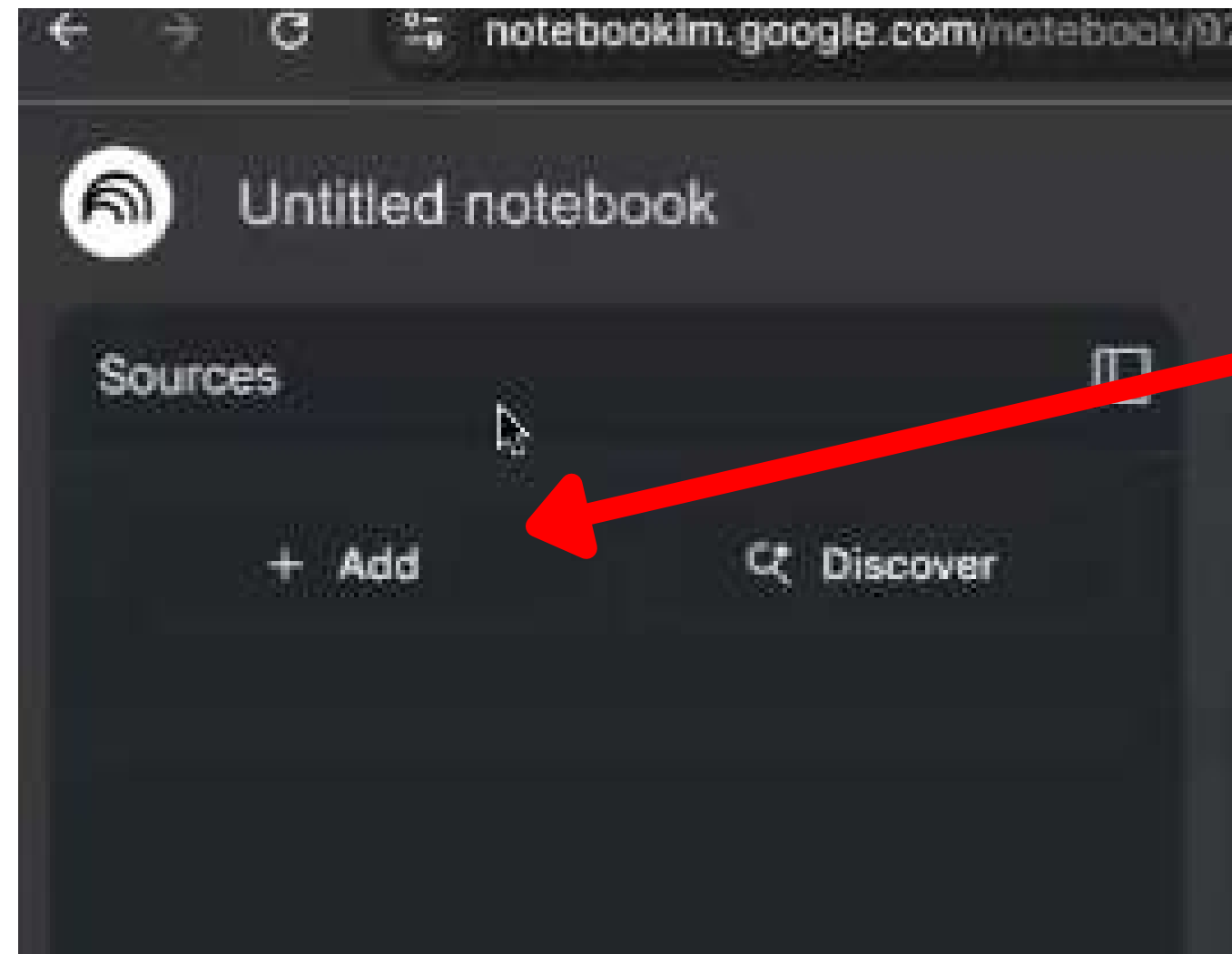




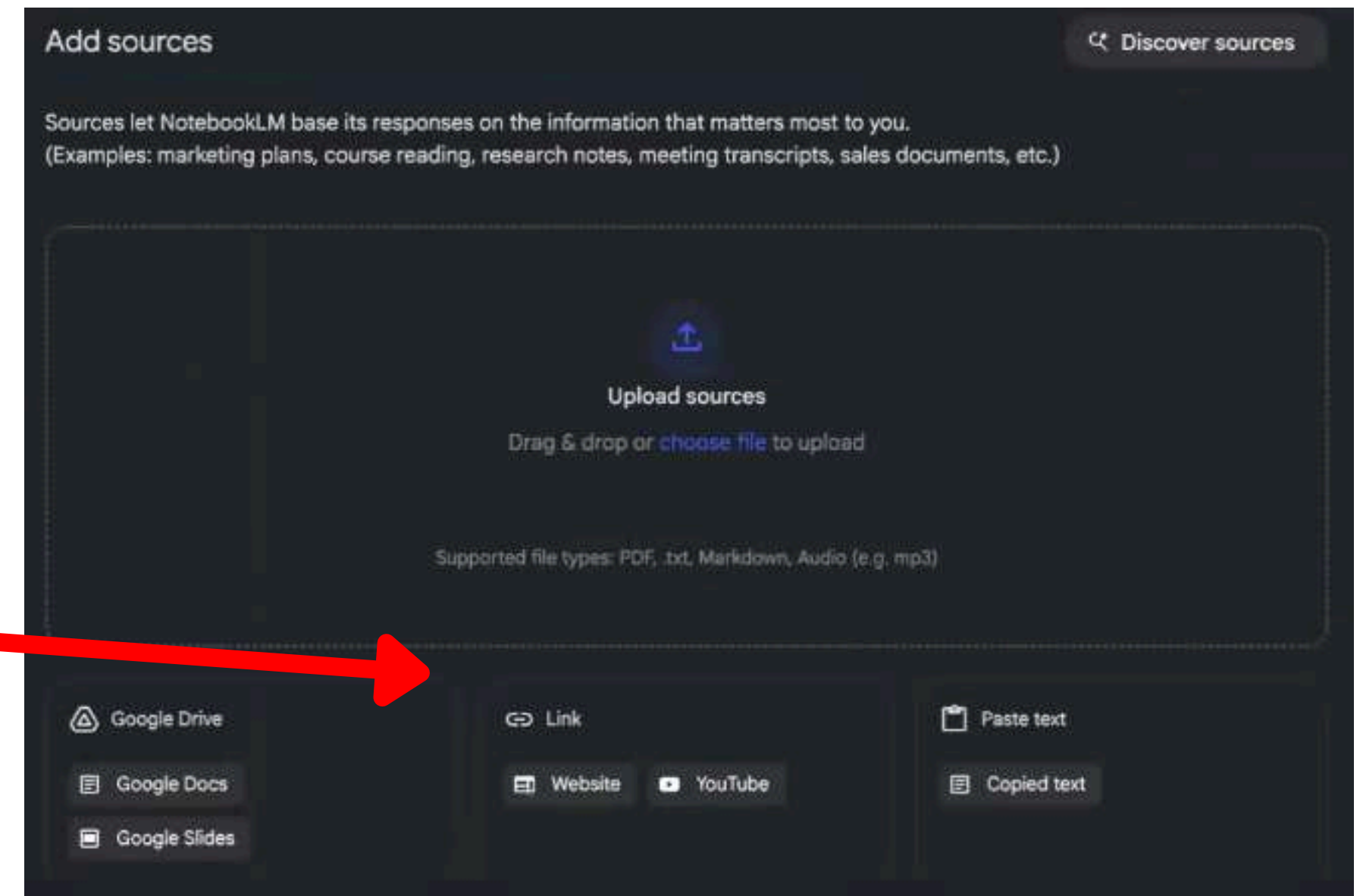
Step 1: Go to NotebookLM

You will get a interface like this



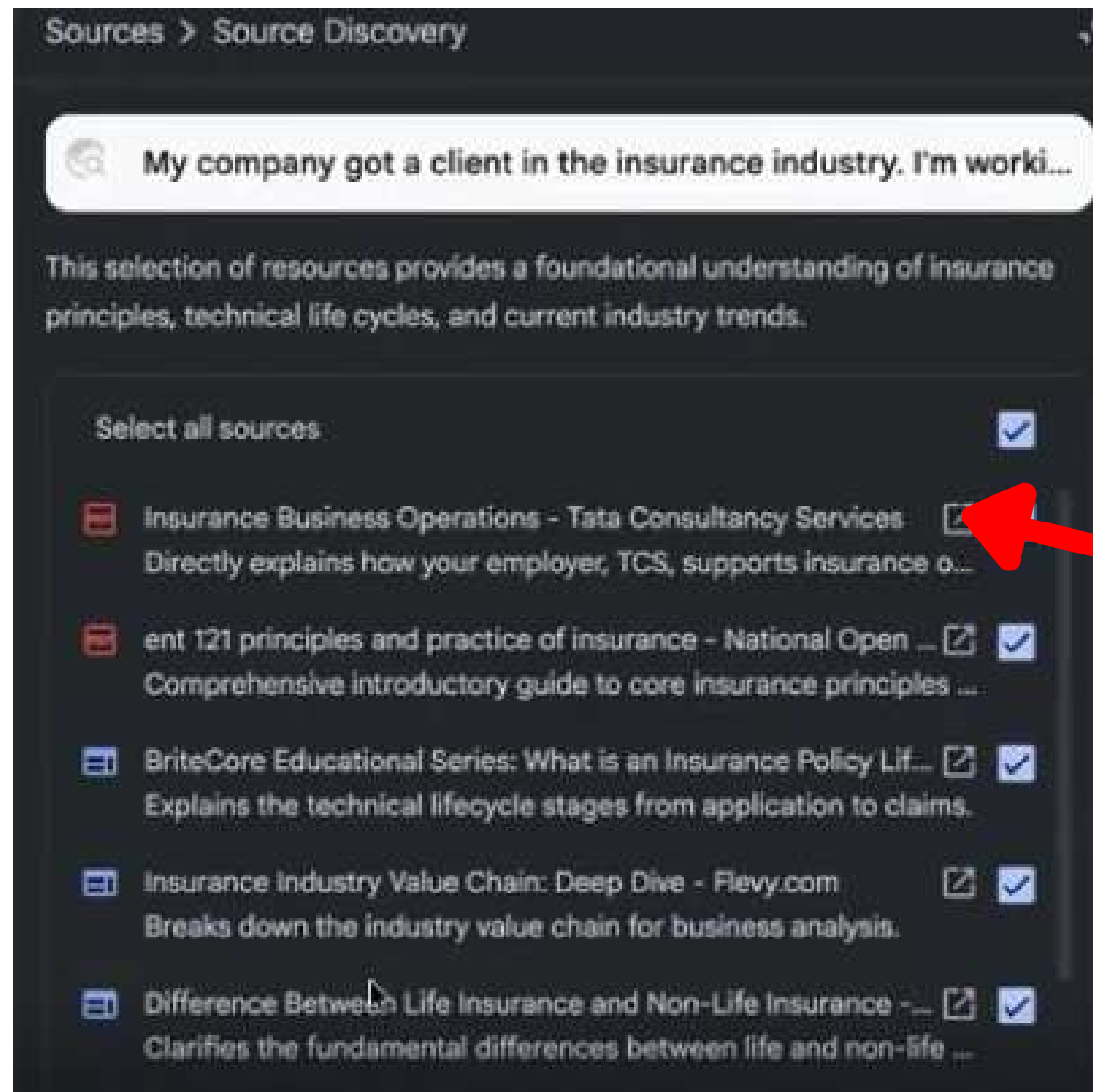


You can add your sources(multiple) from here



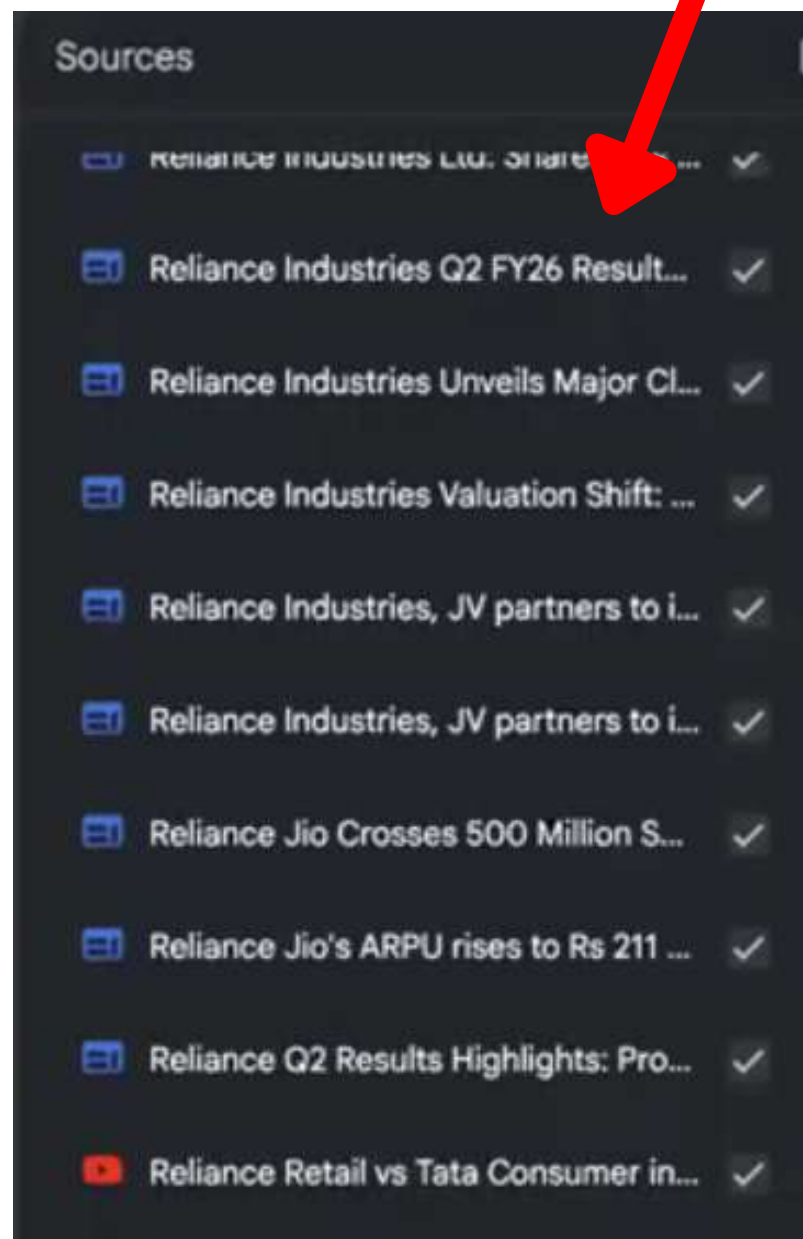
You can upload multiple type of content like document, audio, video, YT link, Copied text and more

You can also search the file by providing a prompt based on your needs and start a chat; it will find all the relevant documents.

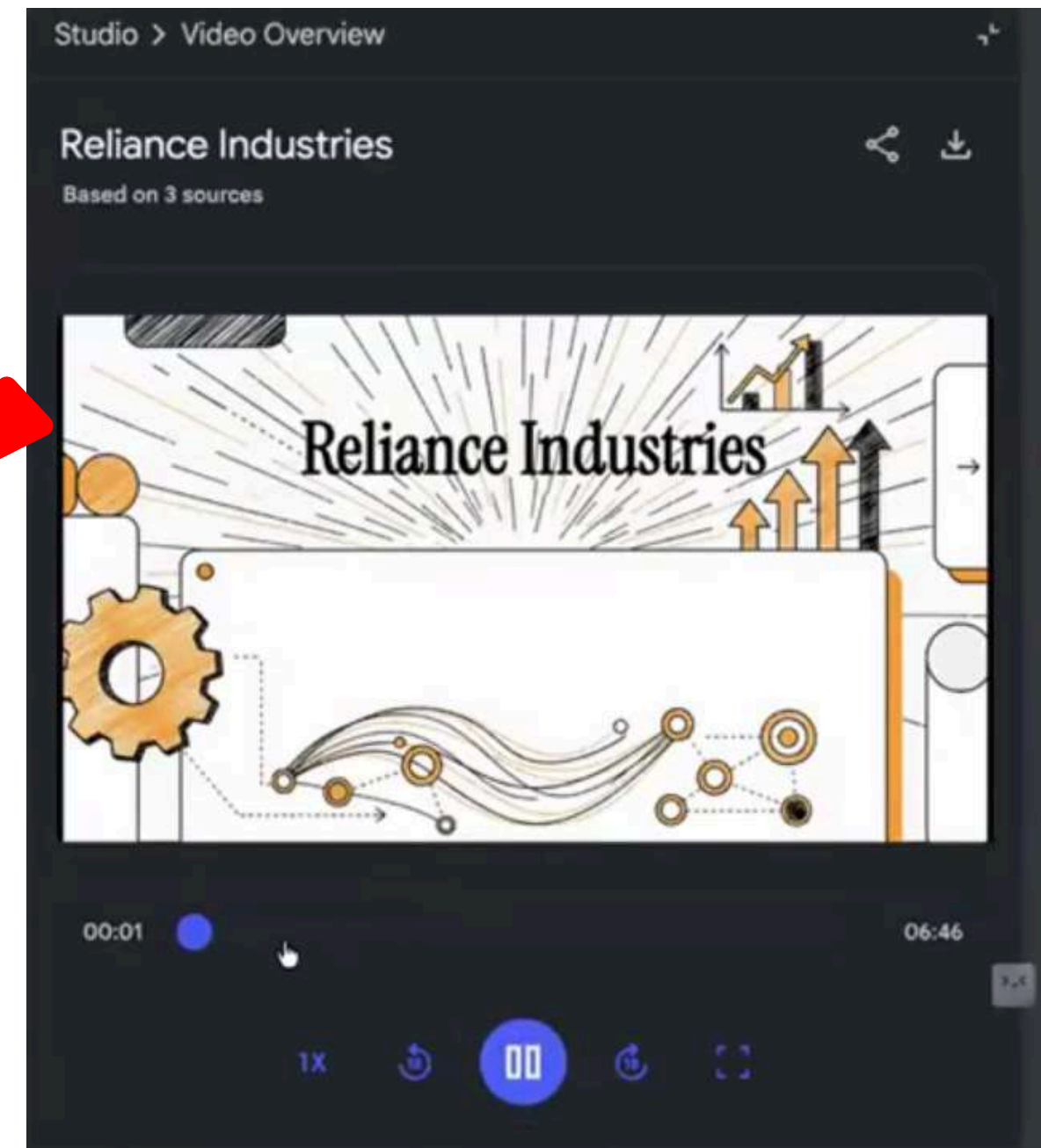
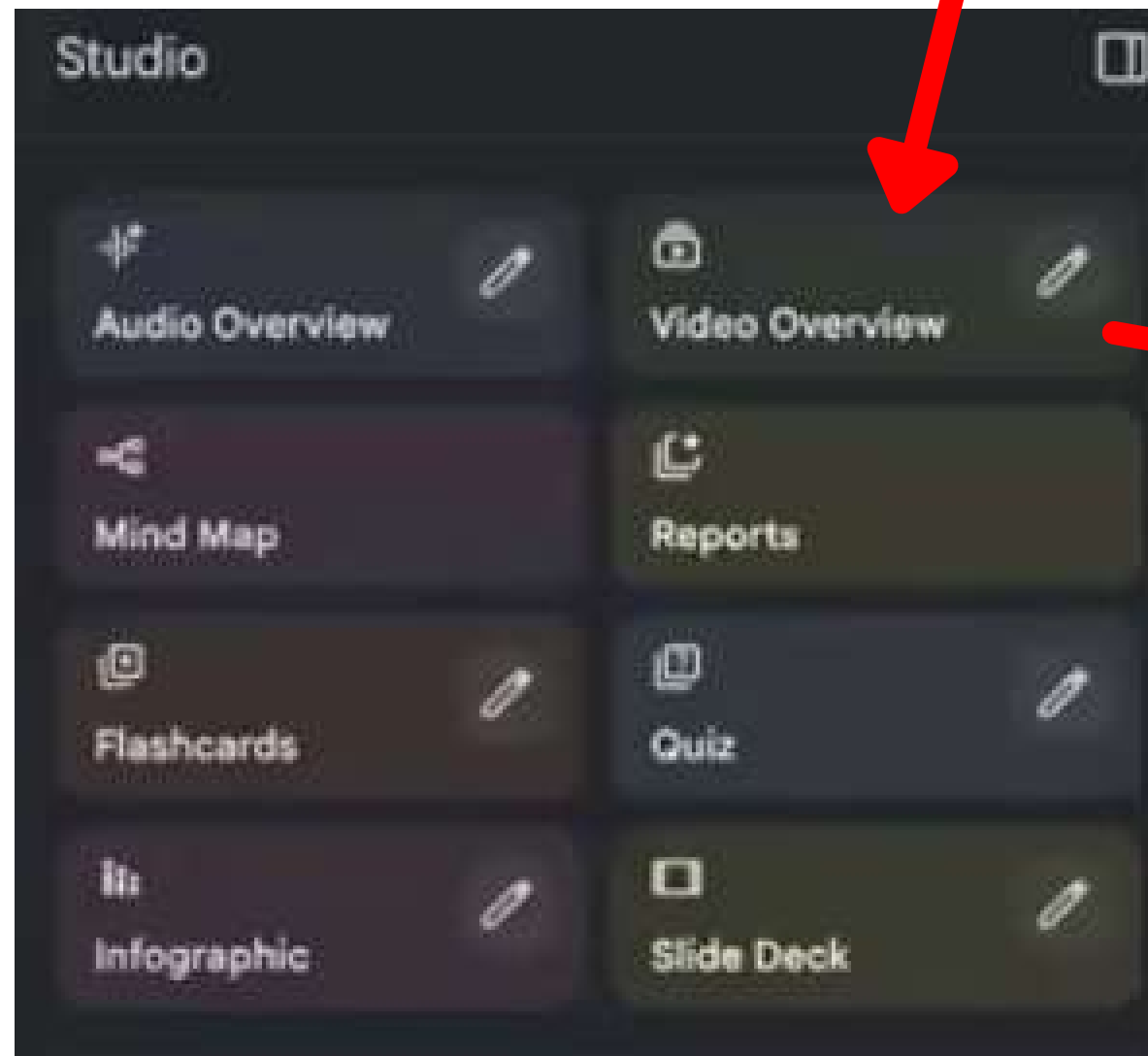


Describe what you want to search here; the system will search for it and then display the results.

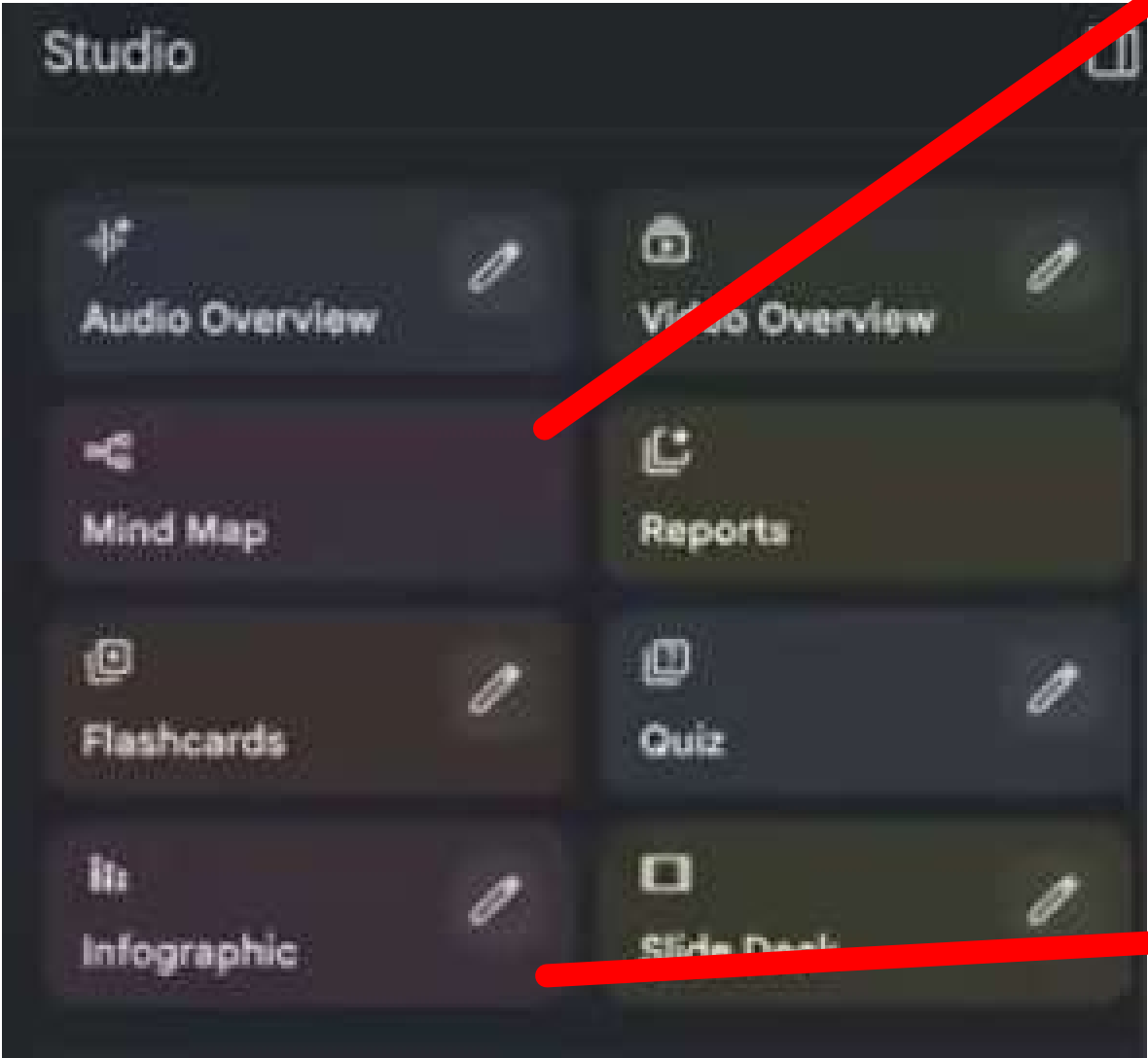
Any document you upload here can be turned into a podcast — just click “Audio Overview,”



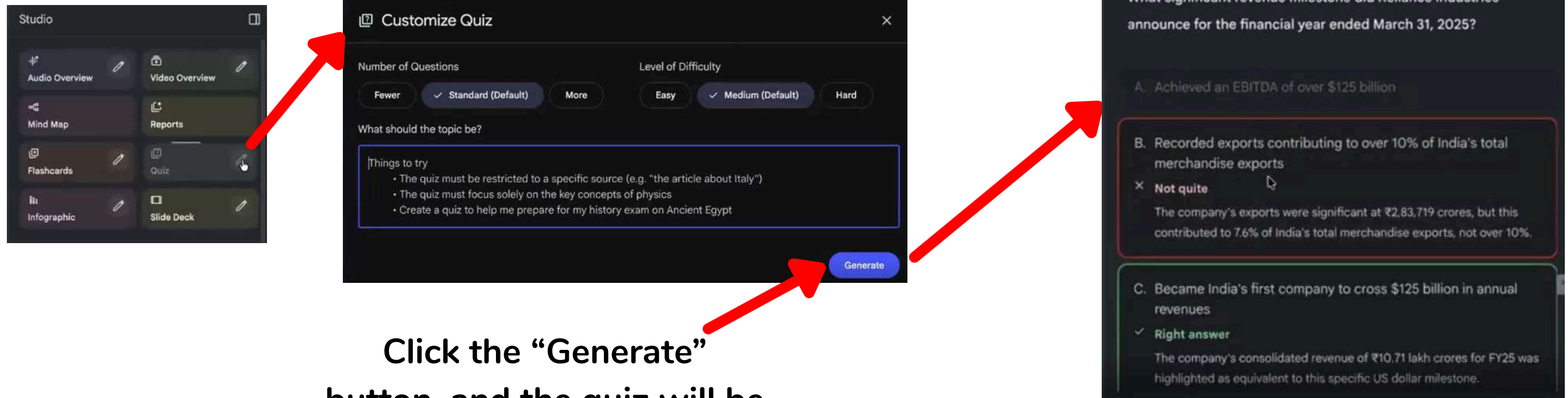
Click “Video Overview” to watch a video about the uploaded resource.



You can also create mind maps, and infographics.



You can also create quizzes and customize them by adjusting the difficulty and the number of questions.



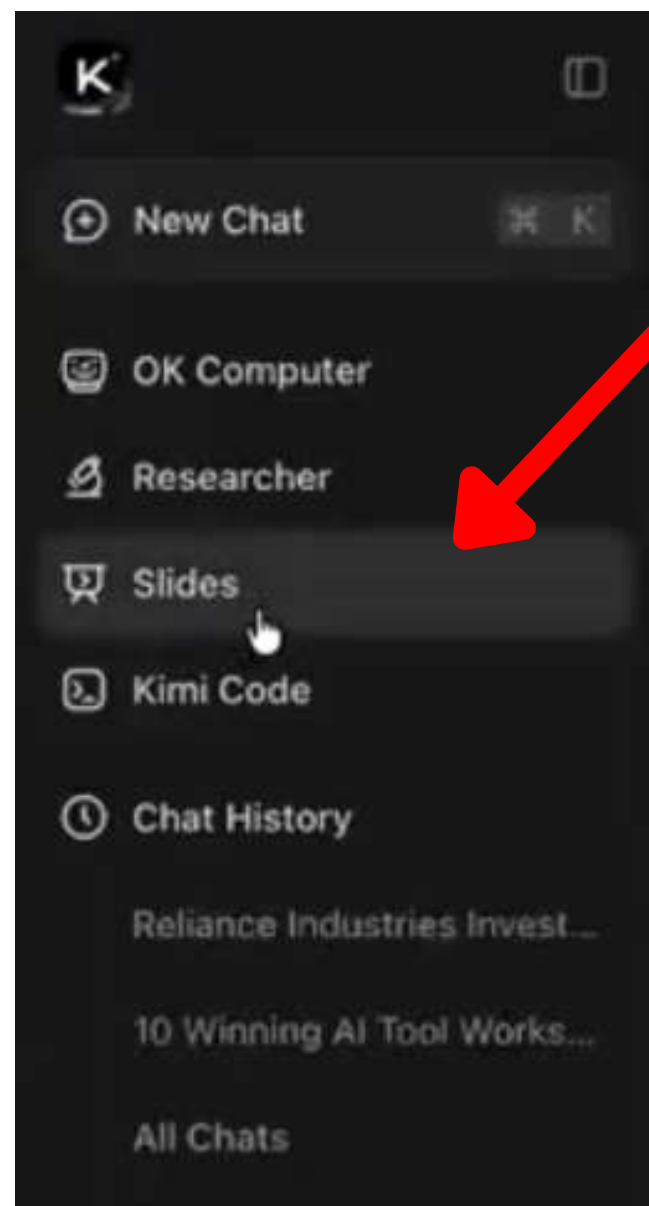
The image illustrates the process of creating a quiz through three sequential screenshots:

- Studio Interface:** A sidebar menu titled "Studio" contains various tool icons. The "Quiz" icon, located in the third row, second column, is highlighted with a red arrow.
- Customize Quiz Dialog:** A modal window titled "Customize Quiz" is shown. It features two sections: "Number of Questions" with buttons for "Fewer", "Standard (Default)" (selected), and "More"; and "Level of Difficulty" with buttons for "Easy", "Medium (Default)" (selected), and "Hard". Below these is a text input field labeled "What should the topic be?" containing a list of suggestions under the heading "Things to try". A red arrow points to the "Generate" button at the bottom right of the dialog.
- Reliance Quiz Result:** The final screenshot displays the generated quiz titled "Reliance Quiz" based on 35 sources. It asks: "What significant revenue milestone did Reliance Industries announce for the financial year ended March 31, 2025?". Two options are provided:
 - A. Achieved an EBITDA of over \$125 billion
 - B. Recorded exports contributing to over 10% of India's total merchandise exportsOption B is marked as incorrect with a red 'X' and labeled "Not quite". Option C, "Became India's first company to cross \$125 billion in annual revenues", is marked as correct with a green checkmark and labeled "Right answer". A red arrow points from the "Generate" button in the previous screenshot to this final quiz result.

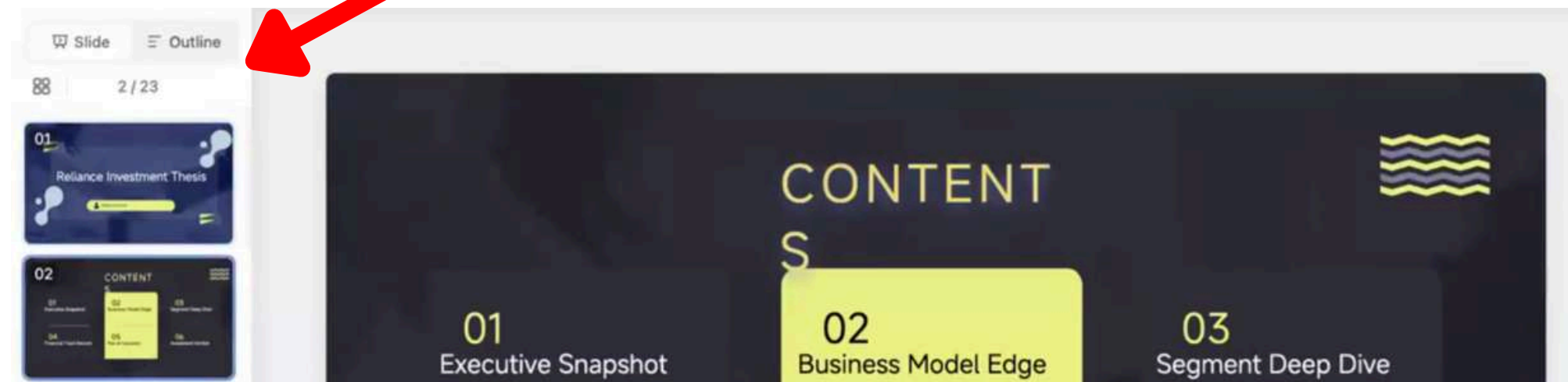
Click the “Generate” button, and the quiz will be created.

If you want to create a presentation, there is a bonus tool

Go to kimi.com and select the slide mode




Give it a prompt based on your needs and start the chat. In just a few minutes, Kimi can generate an entire editable presentation.




Tool #3

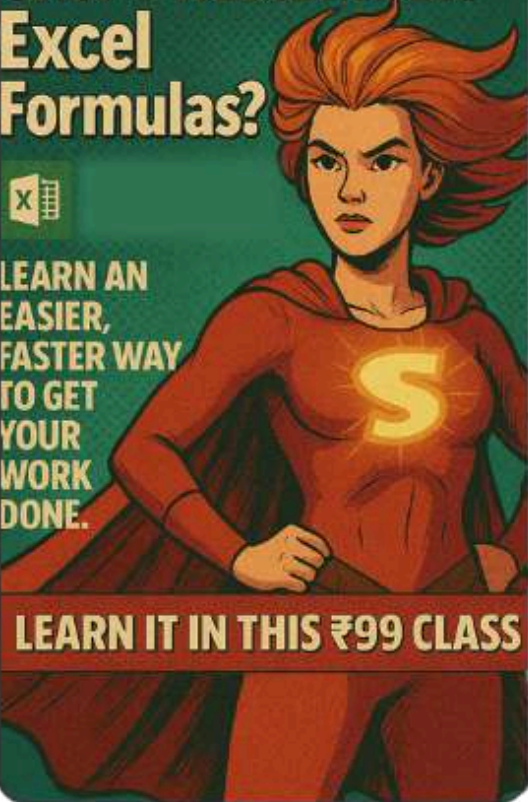
Want to create posters / creatives for your
work using AI?



**CAN'T REMEMBER
Excel
Formulas?**

 **LEARN AN
EASIER,
FASTER WAY
TO GET
YOUR
WORK
DONE.**

LEARN IT IN THIS ₹99 CLASS



**DON'T GET LEFT BEHIND
UPGRADE NOW!**

**JOIN THE 3-HOUR EXCEL
USING AI WORKSHOP**



**YOU DESERVE
a Bigger
Paycheck!**

 **LEARN
EXCEL USING
AI & Land
18+ LPA Jobs!**

₹99

JOIN THE MASTERCLASS NOW



 **AI IN EXCEL =
₹30+ LPA JOBS &
50% SALARY HIKE!**

**MASTER
IT IN
3 HOURS**

₹99

REGISTER NOW

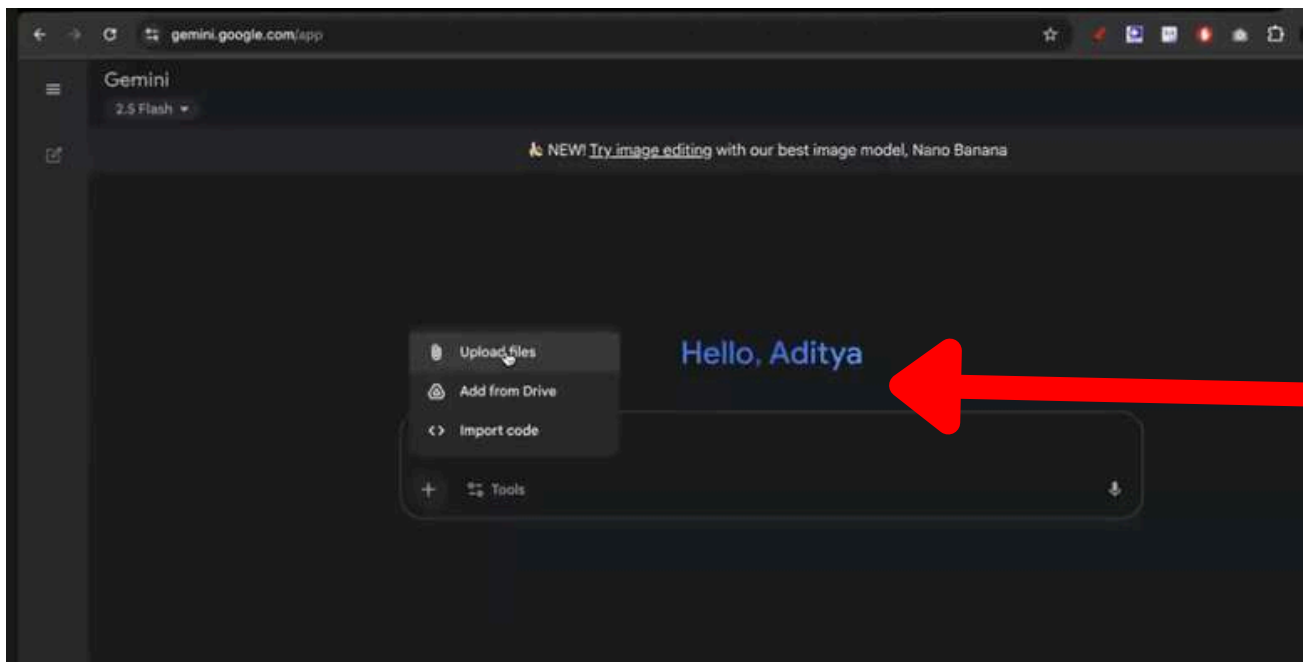


Gemini

APPLICATION:

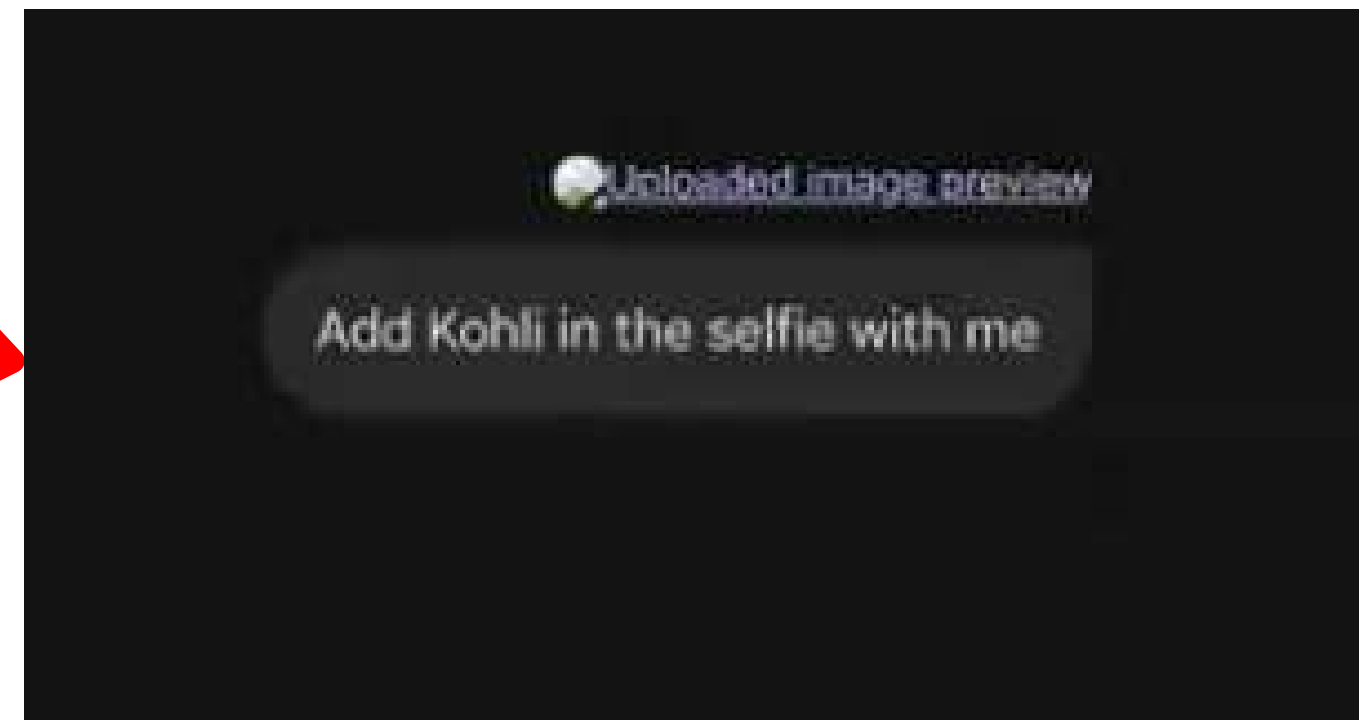
- Creating unique and engaging visuals for projects, social media content, and personal branding.





Go to gemini.ai and select the file that you want to upload via upload file option.

Give it a prompt as per your need and start the chat.



Done your desired result will be ready in seconds.

Tool #4

Takes a lot of time to do web development?

Or you don't know how to do it?

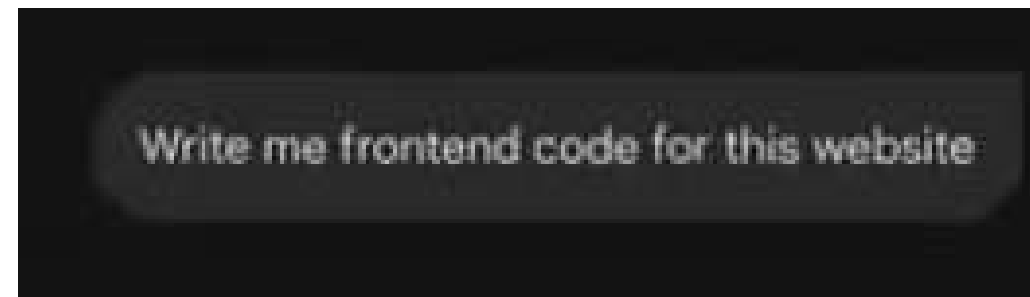
Gemini

APPLICATION:

- Can create UI for the website
- Can write code for the frontend
- Can write code for the backend



You can create a website from the image you provide.



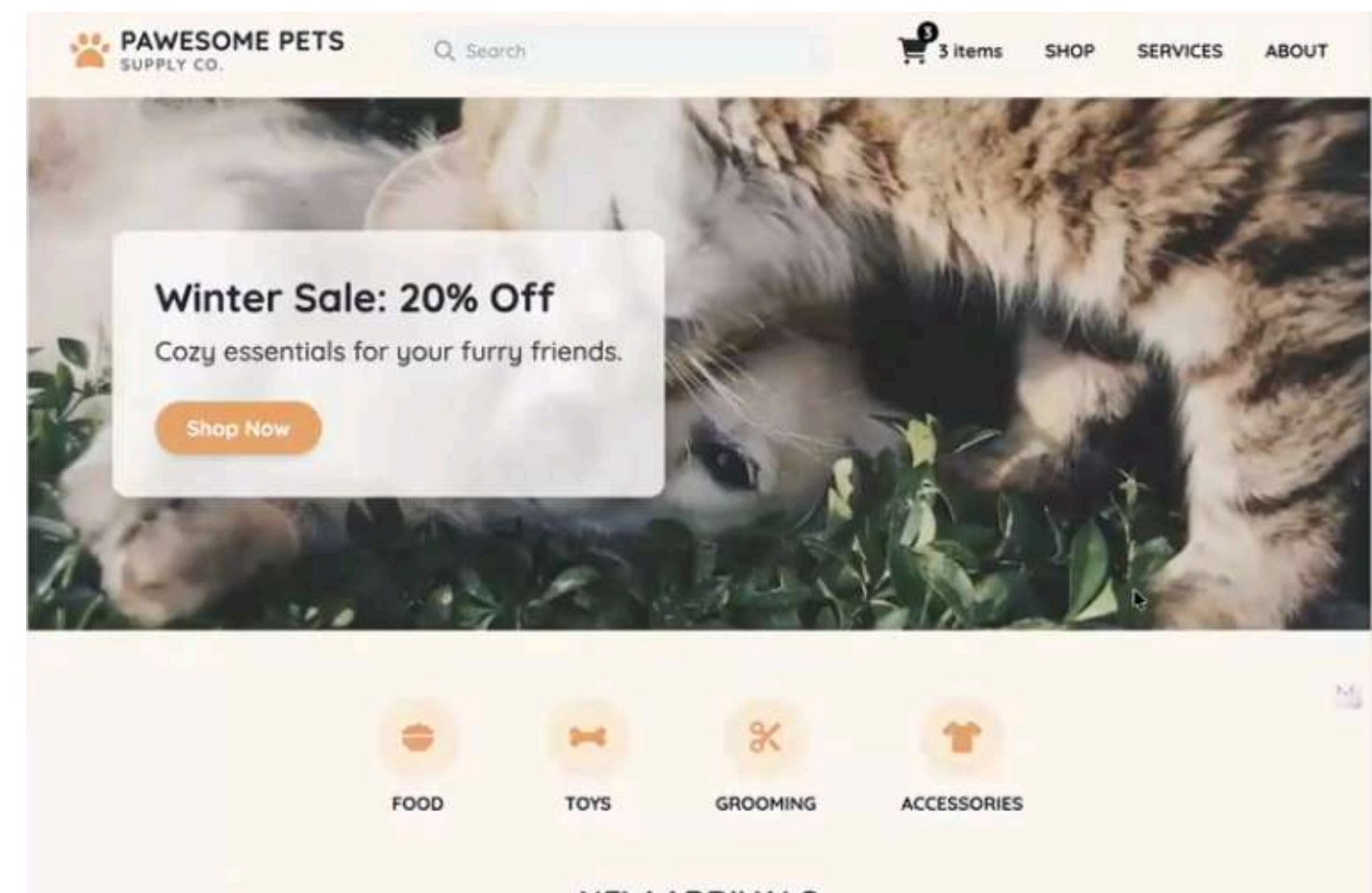
Give the prompt as well as the image as per your need and start the chat

Done your desired result will be ready in few minutes.

```
HTML

<div class="hidden md:flex items-center bg-gray-100 rounded-full px-4 py-2">
  <i class="fa-solid fa-search text-gray-400 mr-2"></i>
  <input type="text" placeholder="Search" class="bg-transparent outline-none">
</div>

<div class="flex items-center space-x-8 font-bold text-sm">
  <div class="flex items-center space-x-2 cursor-pointer">
    <div class="relative">
      <i class="fa-solid fa-cart-shopping text-xl"></i>
      <span class="absolute -top-2 -right-2 bg-black text-white text-xs">3 items</span>
    </div>
    <span>3 items</span>
  </div>
  <a href="#" class="hover:text-orange-500 transition">SHOP</a>
  <a href="#" class="hover:text-orange-500 transition">SERVICES</a>
  <a href="#" class="hover:text-orange-500 transition">ABOUT</a>
</div>
</nav>
```



Tool #5

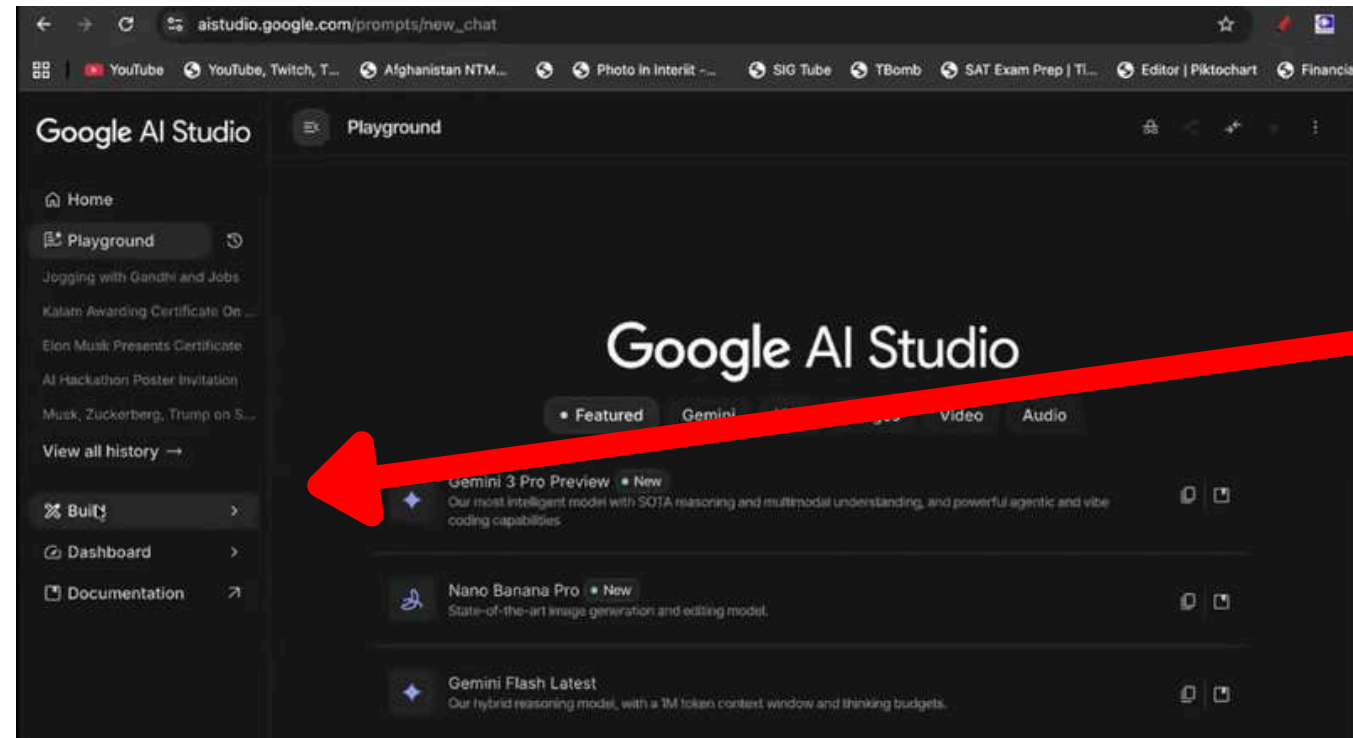
Want to build entire applications as well
without coding knowledge?

Google AI Studio

APPLICATION:

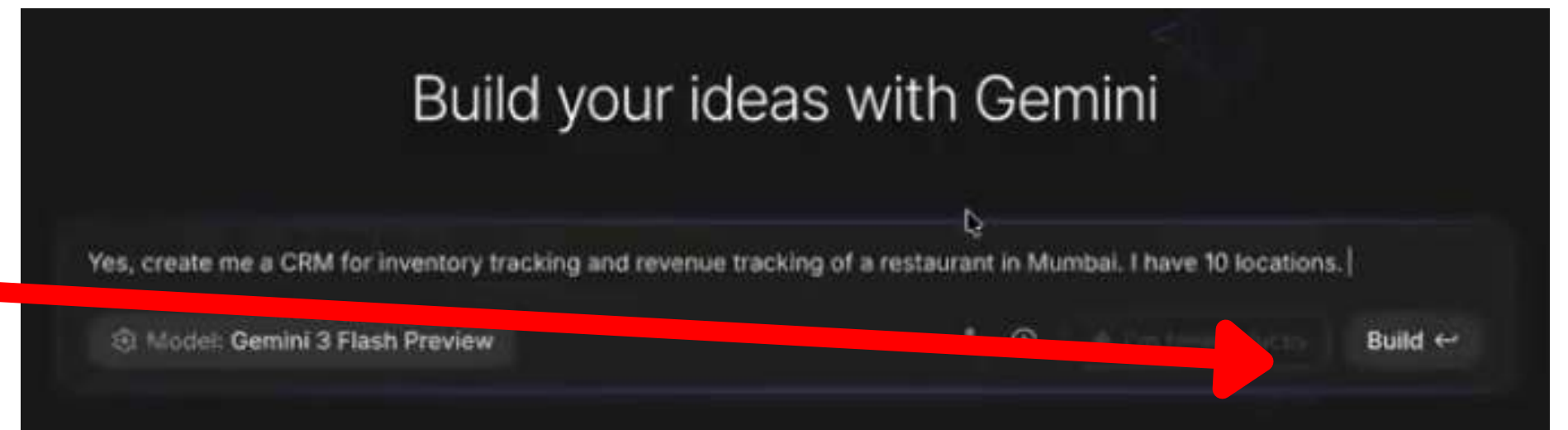
- Use latest models from google and create applications for free





Go to aistudio.google.com and click on build .

Give the prompt as per your need and start the chat





Done your desired result will be ready in seconds.

Tool #6

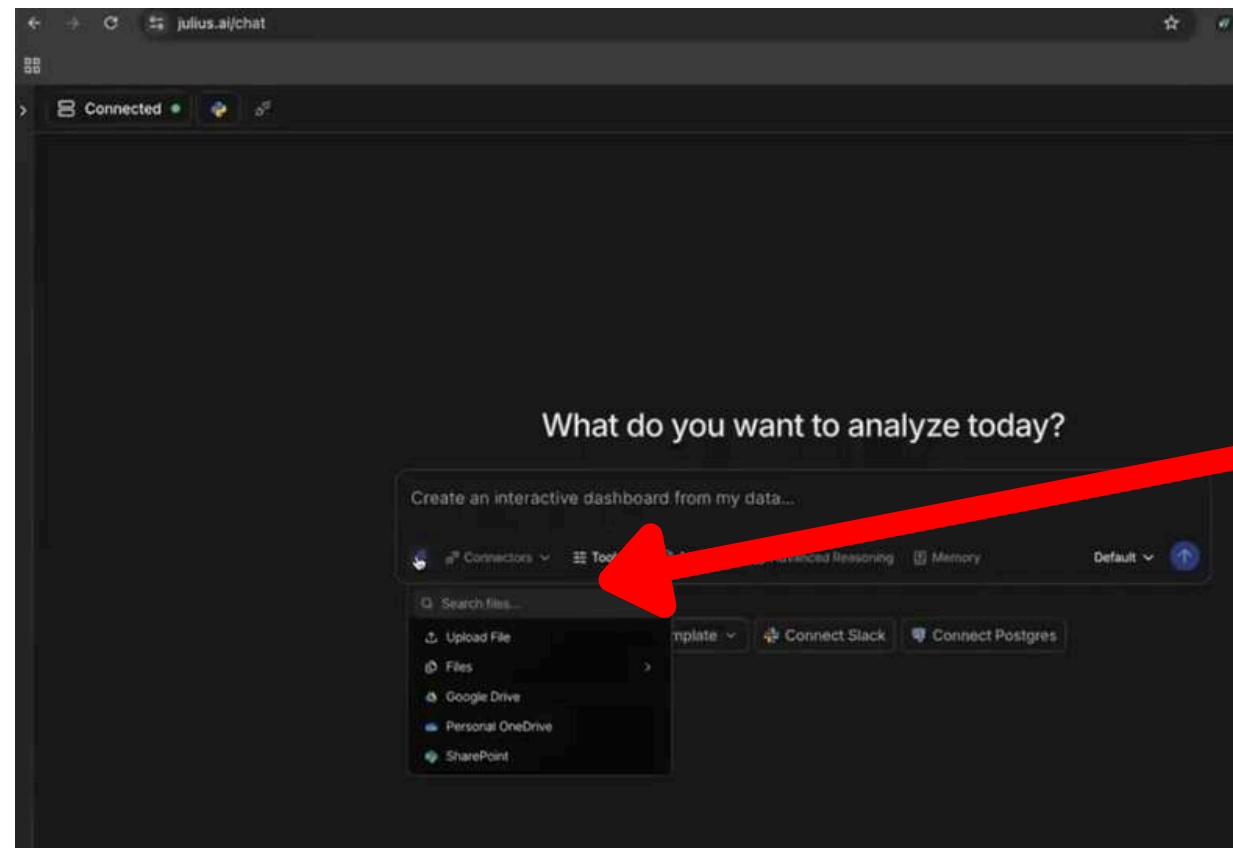
Find it too time consuming to
do Data Analysis and
derive meaningful insights out of it?

Julius AI

APPLICATION:

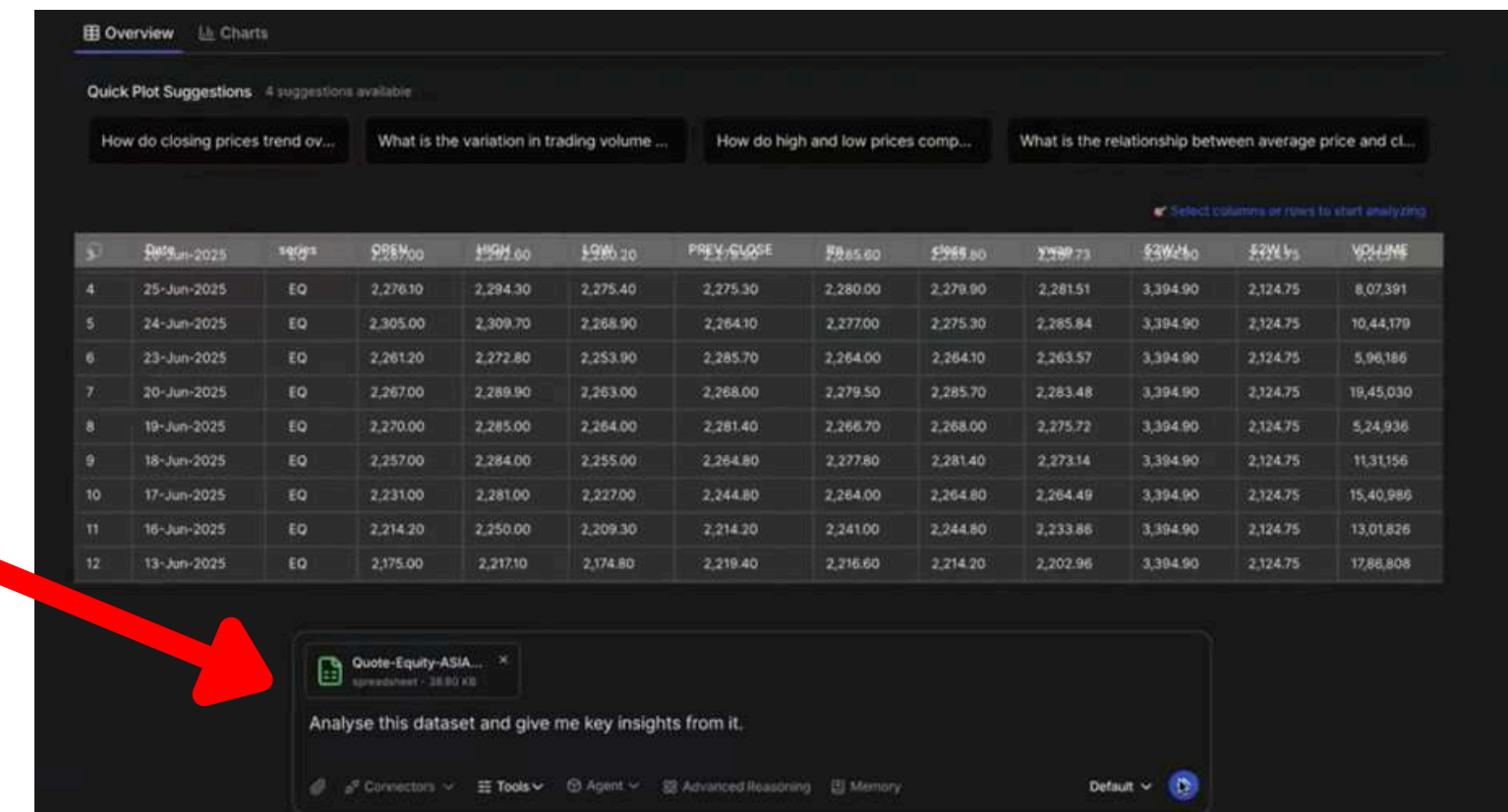
- Helps you analyse and visualise your data 10x better

Julius



Go to julius.ai and upload your dataset.

Give the prompt as per your need and start the chat



It provides useful insights along with different types of charts that are helpful for data analysis.



5. Practical interpretation

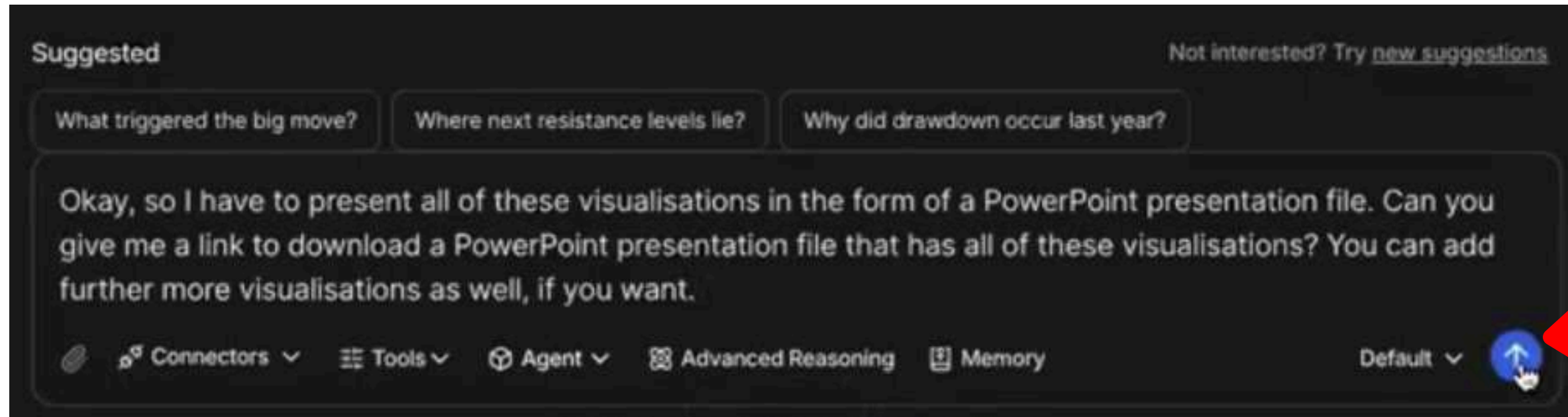
Putting it all together:

- **Trend:** No obvious long-term breakdown; price levels toward the latter part of the sample remain relatively strong versus the 52-week low.
- **Risk/vol:** Daily volatility is moderate; 20-day rolling vol fluctuates but does not show persistent extreme stress.
- **Liquidity:** Volume and trade counts indicate a consistently liquid stock with periodic high-activity sessions.

If you tell me what you care about (e.g., "I'm a swing trader", "I want to backtest a strategy", or "I'm a long-term investor"), I can:

- Build and interpret **moving averages / RSI / MACD**.
- Run a **backtest** for simple strategies on this exact dataset.
- Compute **max drawdown**, **Sharpe-like metrics**, or identify best/worst days.

You can also create a PPT containing all the useful insights.



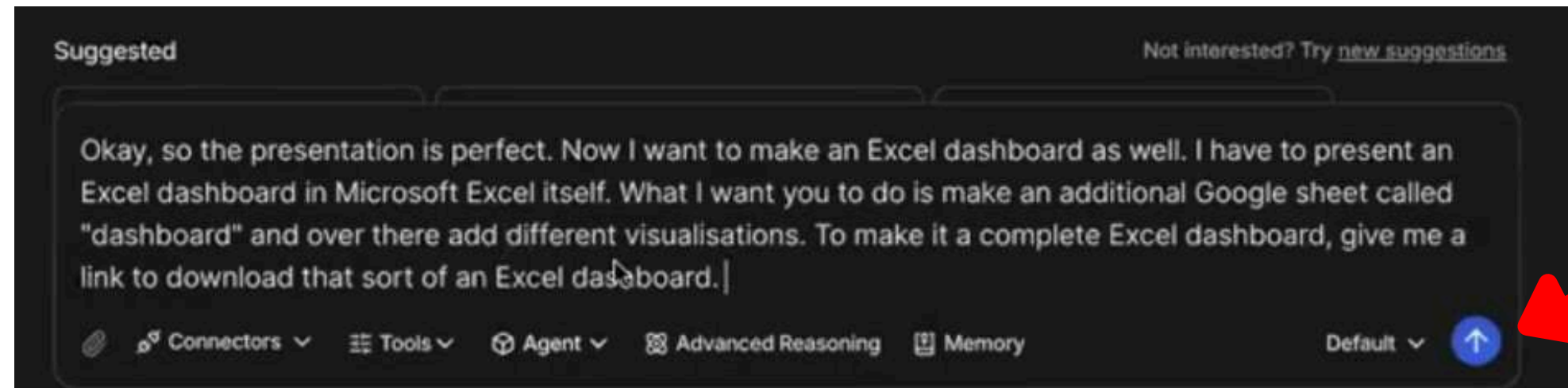
Give the prompt and start the chat



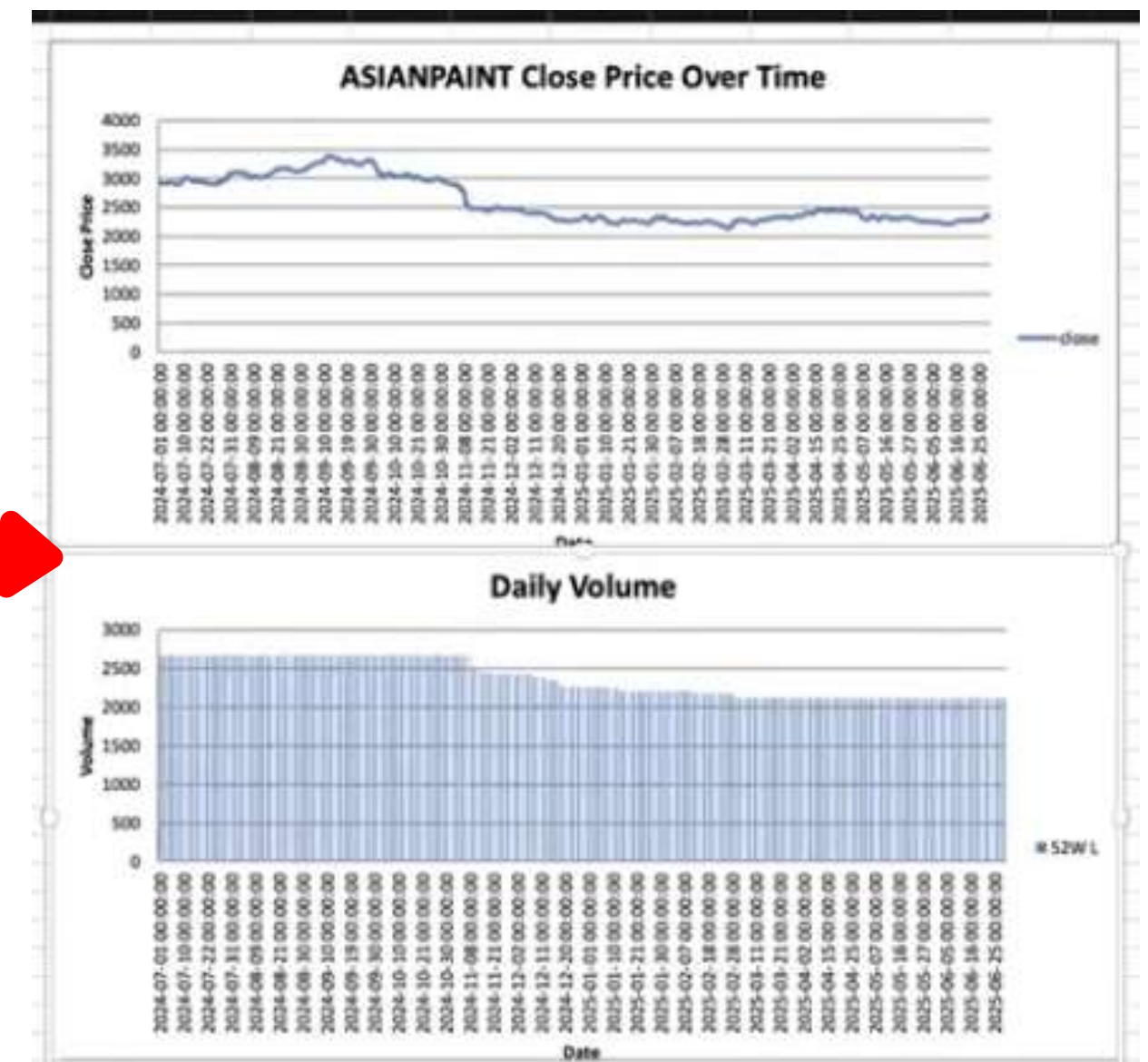
Done your desired result will be ready in seconds.

You can also create an Excel dashboard for the given dataset.

Provide a prompt tailored to your needs and start the chat



Done your desired result will be ready in seconds.



Tool #7

Not getting enough interview calls for
the jobs you're applying for?

10X Resume Hack

APPLICATION:

- Create ATS friendly resume
- Get shortlisting

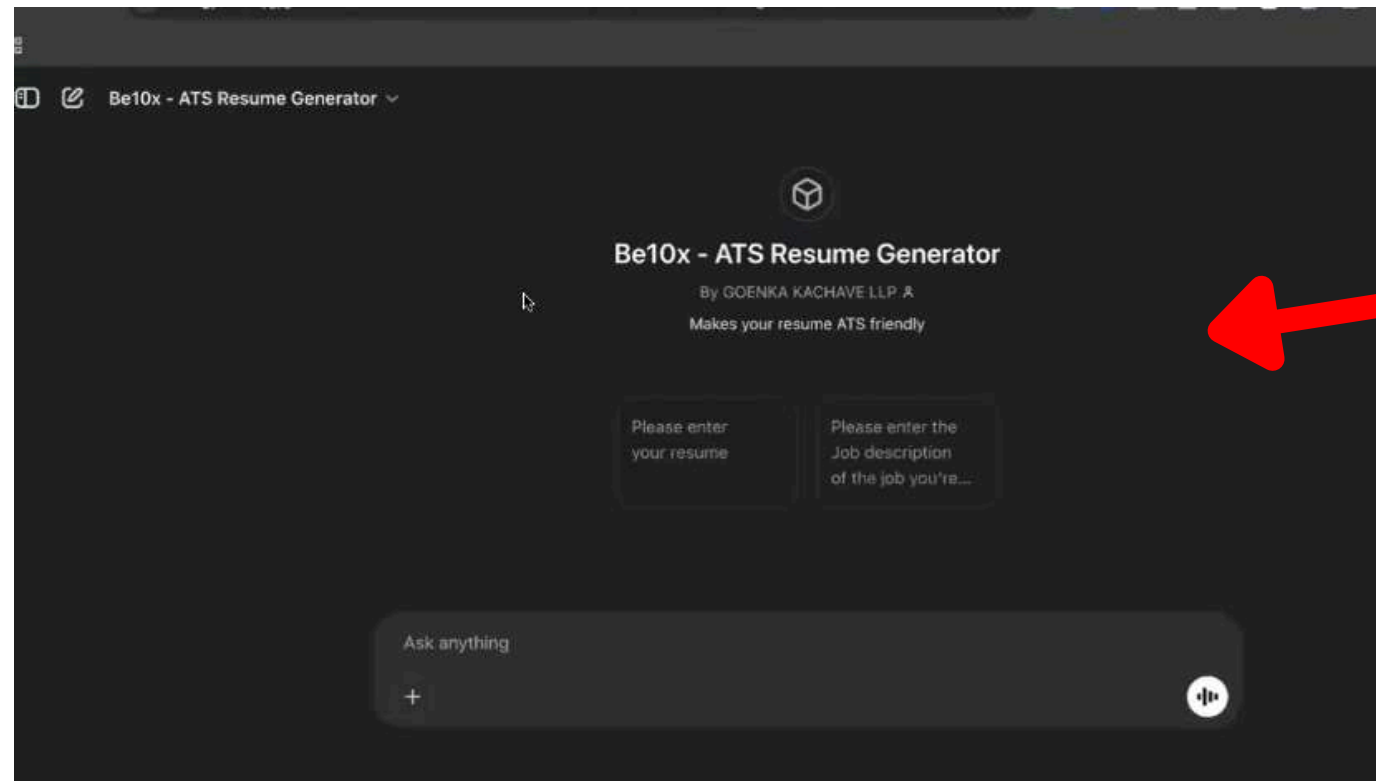


https://docs.google.com/document/d/1_Ef60_Q2KyAJRYNUbEsB77tpTXVV3a75A2XRmGSIsx8/edit?usp=sharing

Be10x's ATS Resume Generator



<https://chatgpt.com/g/g-67b866a648a88191b29e8274026994fd-be10x-ats-resume-generator>



Step 1: Go to our customized resume tool.

Step 2: Upload your resume and start the chat

Step 3: After pasting your resume start the chat.

Gen AI Prompt Engineer

eProSoft · India (Remote)

Easy Apply

Save

...

About the job

Job Title: Gen AI Prompt Engineer

Full-time

Hybrid role (Vishakhapatnam/Hyderabad)

Role Summary

We are seeking a Gen AI Prompt Engineer to design, develop, and optimize prompts for Large Language Models (LLMs). The role focuses on improving AI responses, automating workflows, and enabling consistent and accurate outputs for business use cases. The ideal candidate combines strong communication skills, structured thinking, and a deep understanding of AI behavior.

Key Responsibilities

- Create, refine, and test prompts to improve LLM performance across various use cases.
- Convert business requirements into structured prompt flows, templates, and reusable prompt libraries.
- Perform A/B testing of prompts and evaluate output accuracy, tone, and consistency.
- Analyze AI-generated results, identify gaps or hallucinations, and fine-tune prompts accordingly.

After that it will ask you the required job description.

Step 4: Copy the job description and again paste it in the tool.

After that it will provide you the updates it need, your old and new ATS score.
Update your resume after this.

Thanks for providing the job description! You're applying for a **freelance Mathematics AI training role at Outlier**, which focuses on evaluating AI-generated mathematical content and writing/explaining math-related concepts.

Step 1: ATS Score Analysis (Before Optimization)

Based on the comparison between your current resume and the job description, here's a breakdown of the ATS relevance:

Category	Match
Mathematics domain knowledge	✗ Not mentioned explicitly
AI/ML experience	✓ Strong match
Writing/communication skills	✓ Mentioned briefly

Tool #8

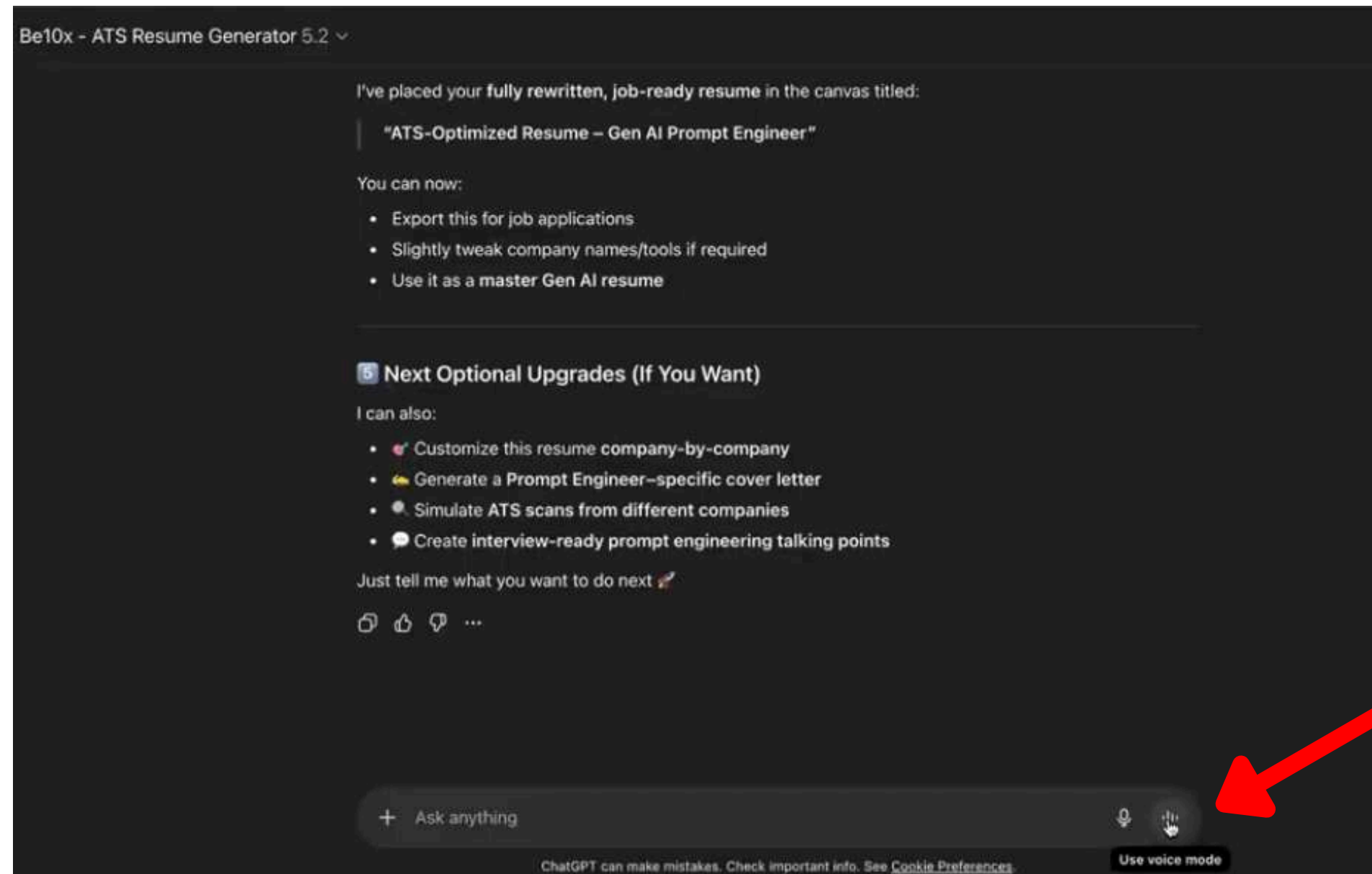
Finally resume got shortlisted but
don't have enough confidence to crack
such job interviews?

ChatGPT

APPLICATION:

Use ChatGPT's Voice Feature to practice real-time mock interviews and boost your confidence!





Use the ChatGPT Voice feature to have ChatGPT act as your interviewer, ask challenging questions related to the job role, and help you prepare for your interview

Tool #9

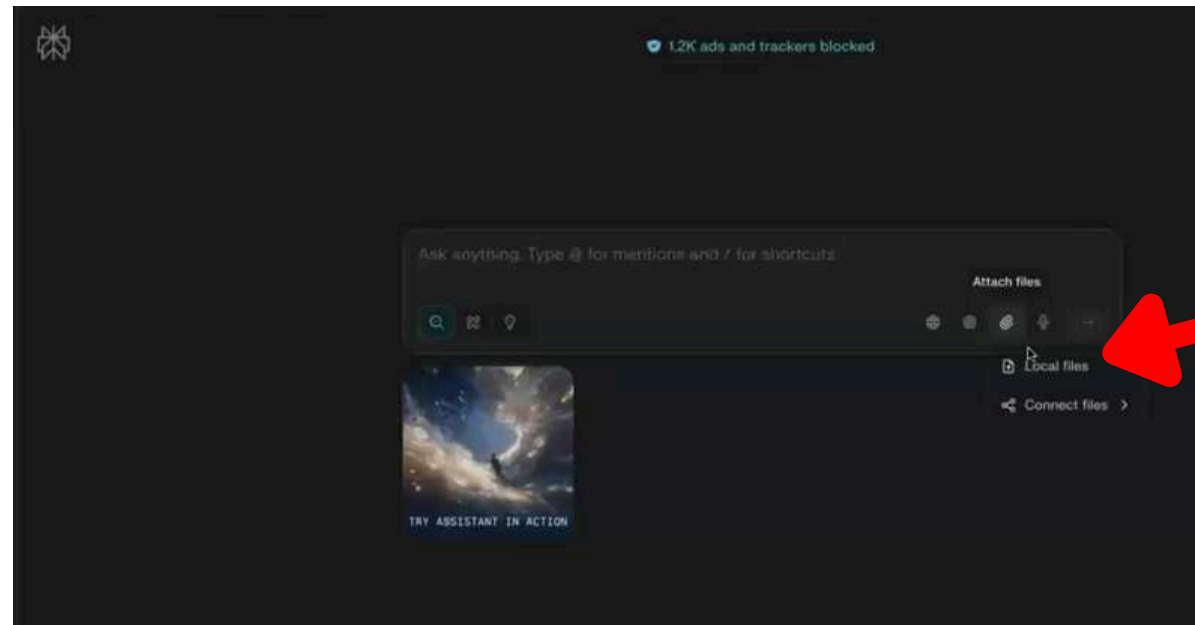
Difficult to find high paying jobs where
you can apply?

Comet

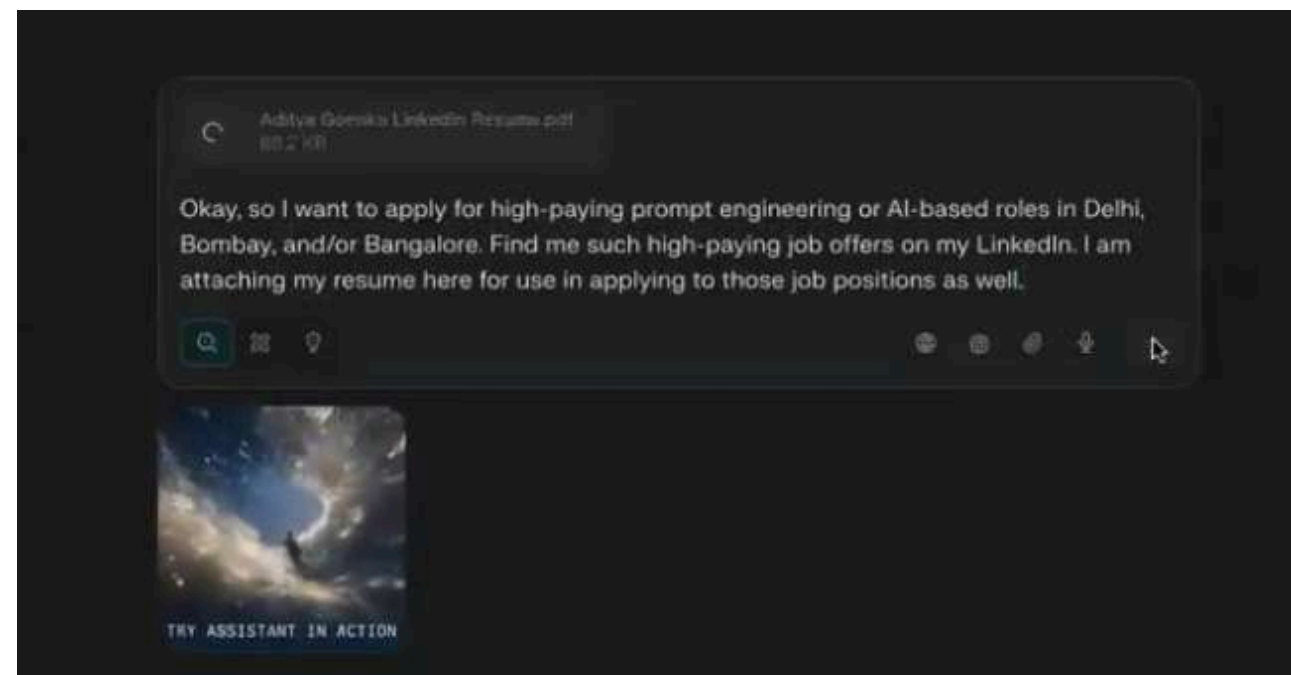
APPLICATION:

- Use Comet to find and apply for high-paying, AI-matched job opportunities tailored to your profile and goals.



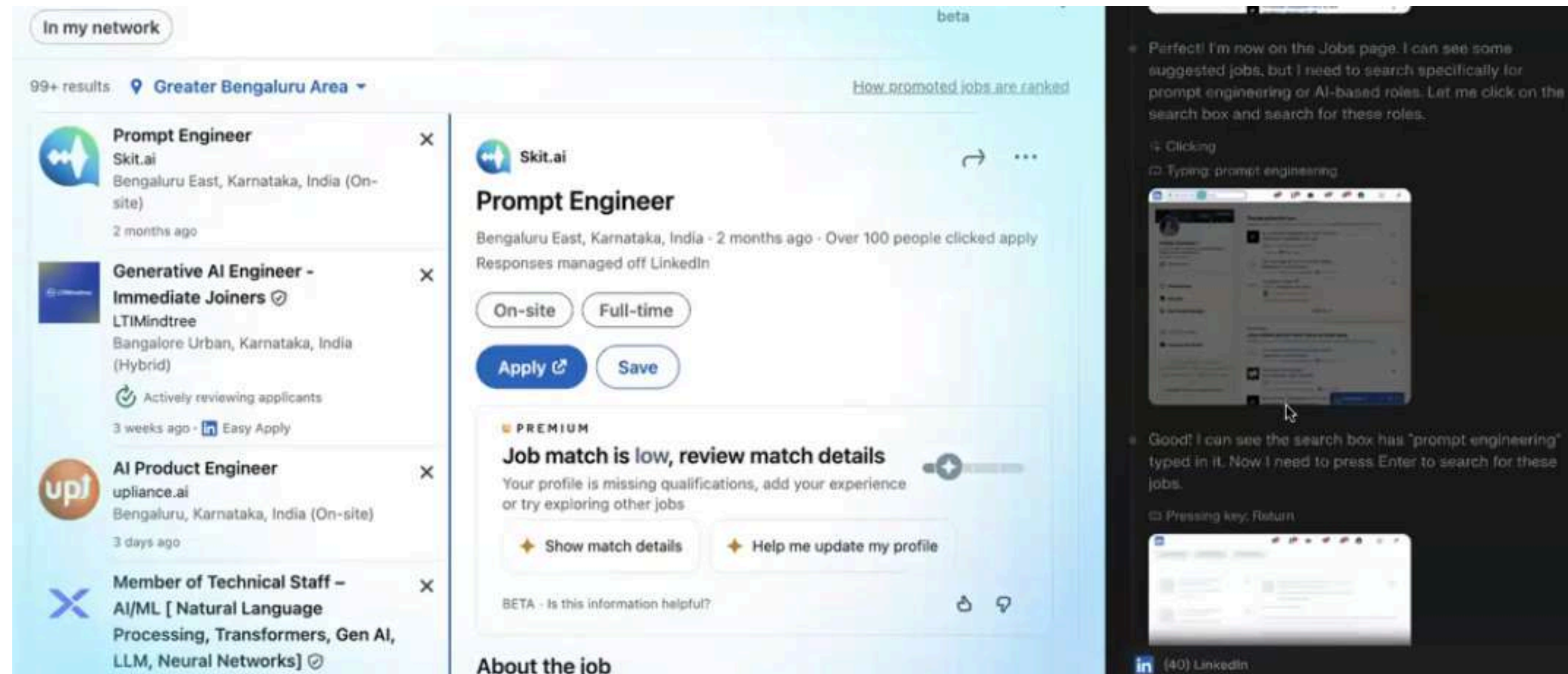


Step 1: Download the Comet browser and attach your resume.



Step 2: Give the prompt as per your need and start the chat.

It will go to your LinkedIn and search for jobs based on the prompt you enter.



The image displays a LinkedIn job search interface. On the left, a list of job results is shown under the heading "In my network". The results include:

- Prompt Engineer** at Skit.ai, Bengaluru East, Karnataka, India (On-site), posted 2 months ago.
- Generative AI Engineer - Immediate Joiners** at LTIMindtree, Bangalore Urban, Karnataka, India (Hybrid), posted 3 weeks ago.
- AI Product Engineer** at uplance.ai, Bengaluru, Karnataka, India (On-site), posted 3 days ago.
- Member of Technical Staff - AI/ML [Natural Language Processing, Transformers, Gen AI, LLM, Neural Networks]**, posted 3 days ago.

The main view shows the details for the **Prompt Engineer** job at Skit.ai. It indicates the location as Bengaluru East, Karnataka, India, and notes that over 100 people have clicked apply. The job is categorized as "On-site" and "Full-time". There are buttons for "Apply" and "Save". A "PREMIUM" badge is present, along with a message: "Job match is low, review match details". Below this, it states: "Your profile is missing qualifications, add your experience or try exploring other jobs". There are two buttons: "Show match details" and "Help me update my profile". At the bottom, it says "BETA - Is this information helpful?".

On the right side, there is a video overlay with a dark background. It contains the following text:

- Perfect! I'm now on the Jobs page. I can see some suggested jobs, but I need to search specifically for prompt engineering or AI-based roles. Let me click on the search box and search for these roles.
- Clicking
- Typing: prompt engineering

The video shows a screenshot of the LinkedIn search bar with "prompt engineering" typed in. Below this, it says:

- Good! I can see the search box has "prompt engineering" typed in it. Now I need to press Enter to search for these jobs.
- Pressing key: Return

The video ends with a screenshot of the search results page and a LinkedIn logo with the text "(40) LinkedIn".

Tool #10

Want to see how my
Personal Assistant (an agentic AI
employee) works 24*7 for me?

n8n

APPLICATION:

- Automate workflows, integrate apps, and streamline tasks with no-code automation to improve productivity and business efficiency.

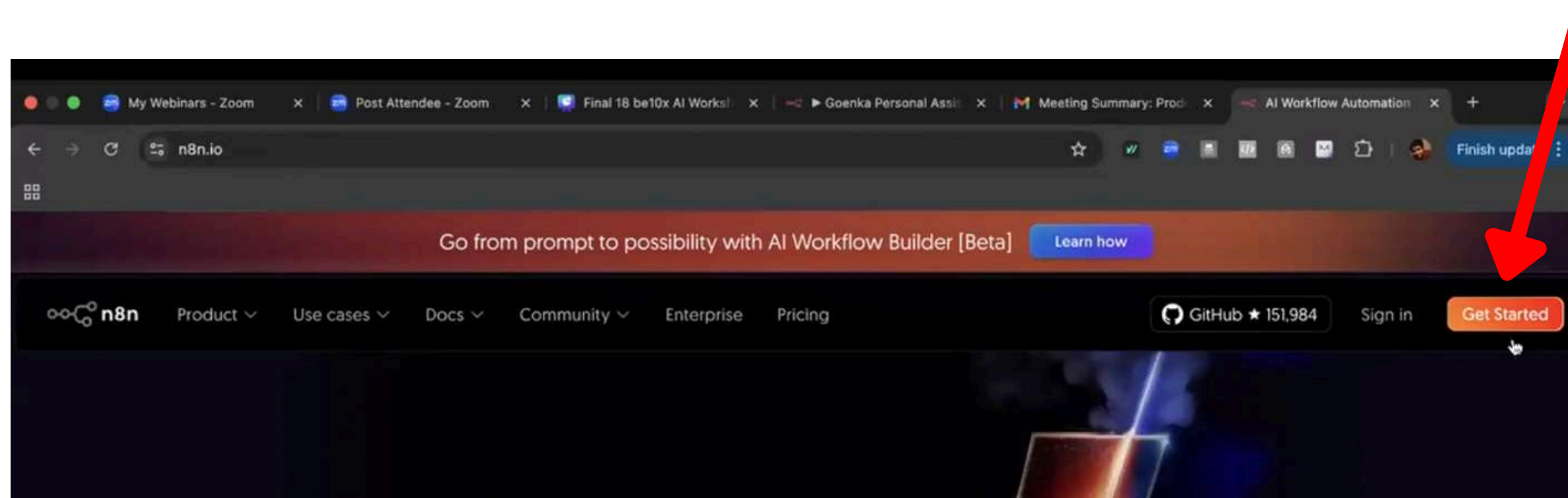


Introduction to n8n

Functionality: n8n is a tool used to automate workflows, integrate applications, and streamline tasks with no-code automations.

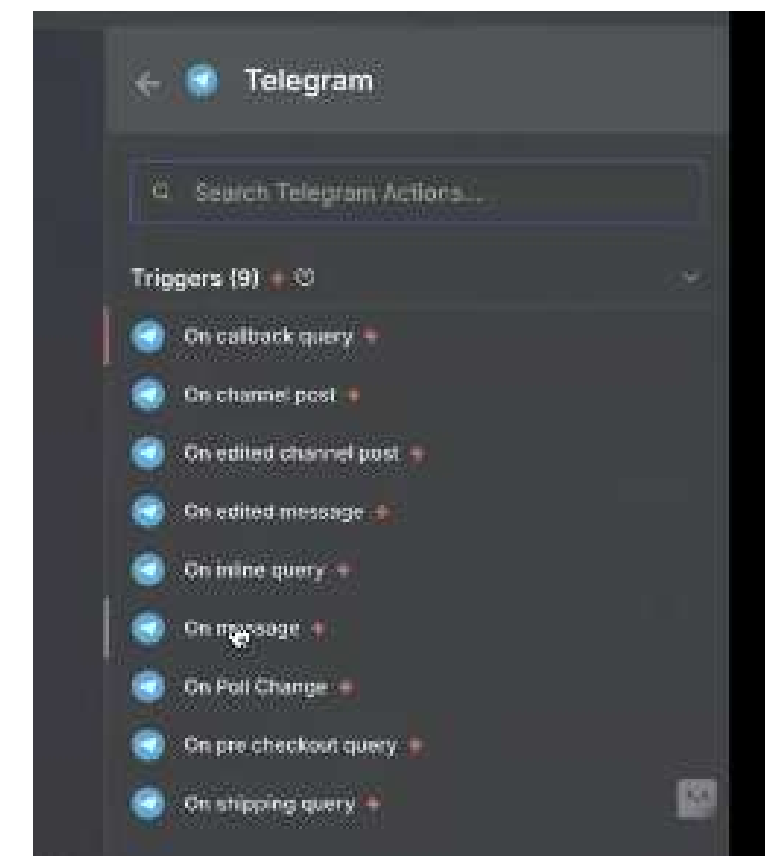
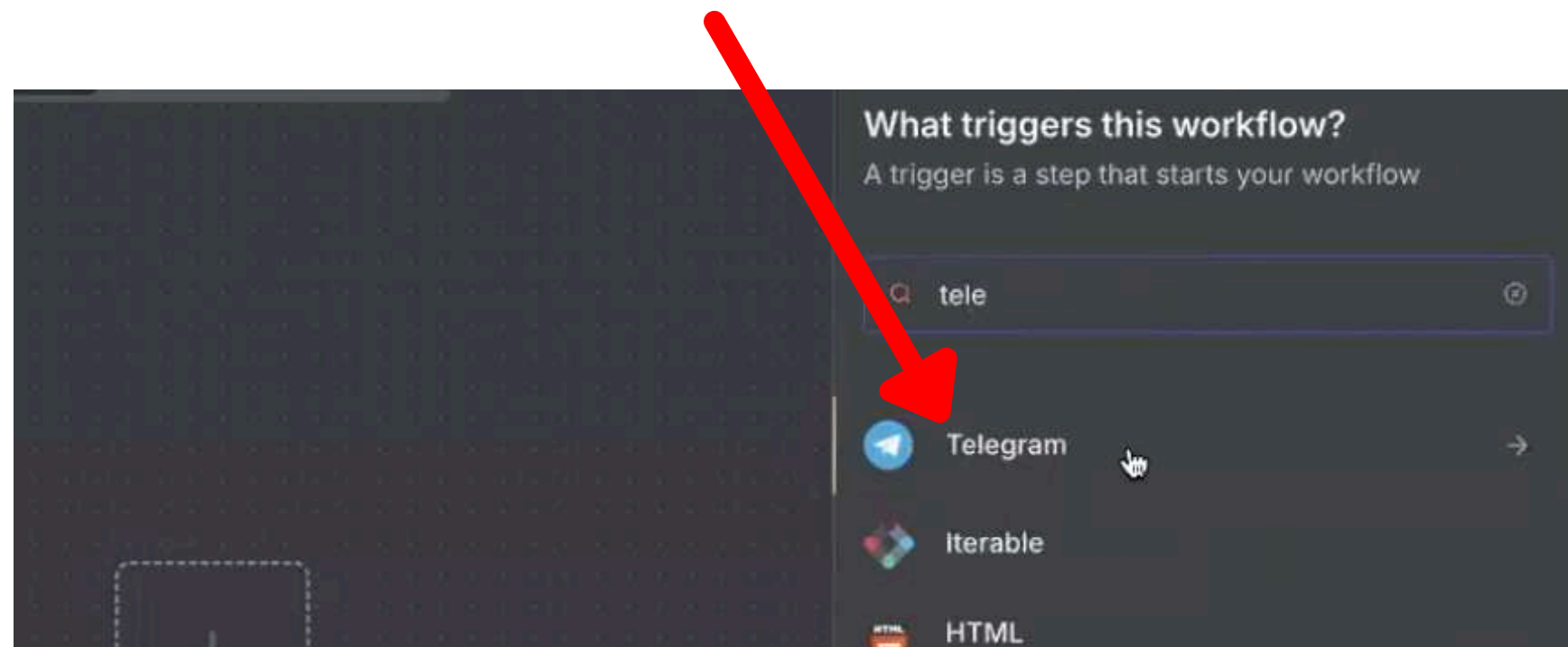
Setup: Accessing the n8n Workflow Canvas

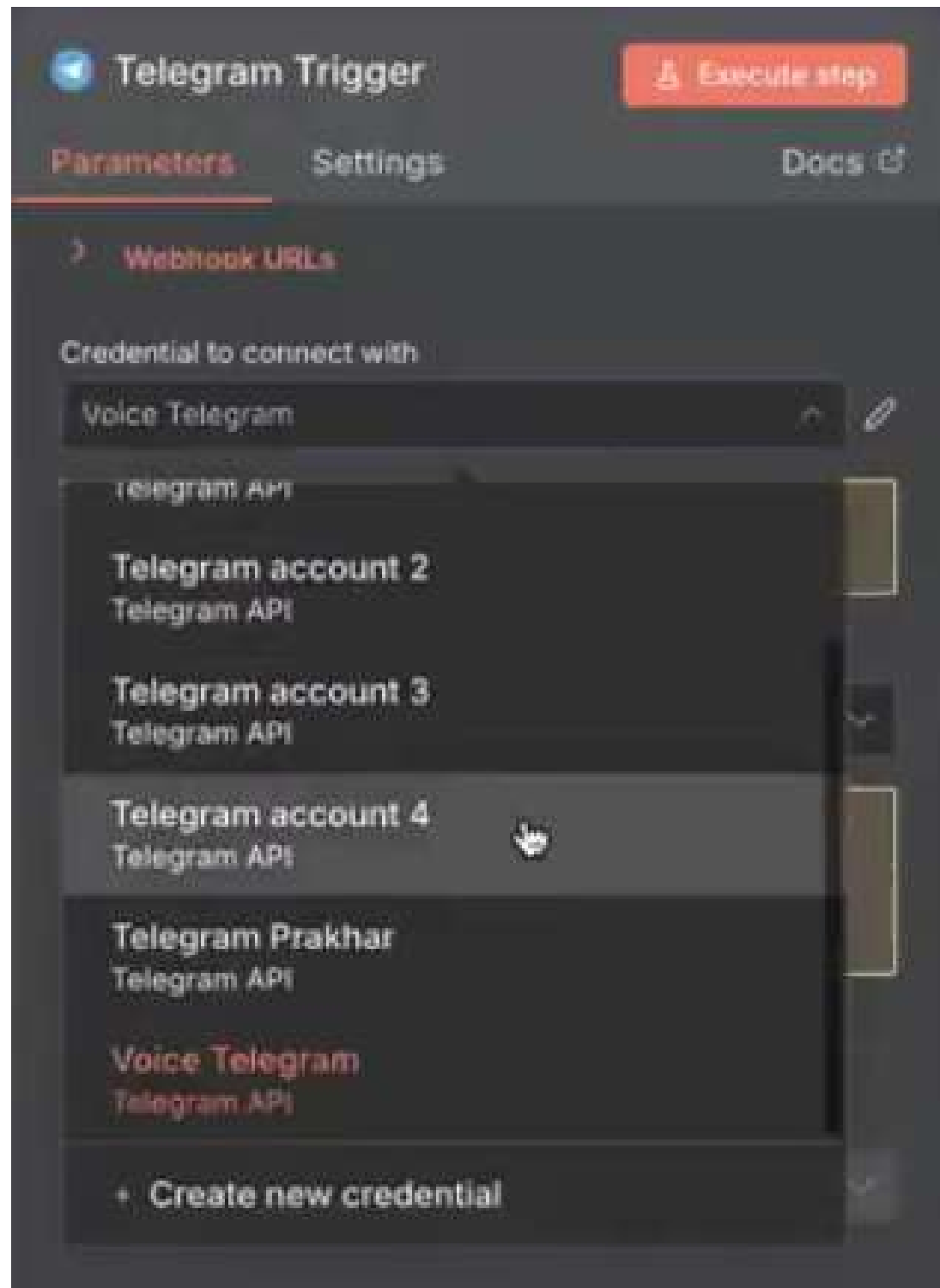
1. Navigate to the n8n website (n8n.io).
2. Click on "Get Started" and create a free account.
3. Once logged in, navigate to the Workflows section.
4. Click on "Create workflow" to access a blank canvas where automation building begins



Step 1: Define the Input (Trigger Node)

- Click on the "Add first step" button.
- The first step defines how you will provide input (the prompt) to the personal assistant.
- Search for your desired input platform (e.g., Telegram, Slack, Microsoft Teams, Google Chat, Zendesk).





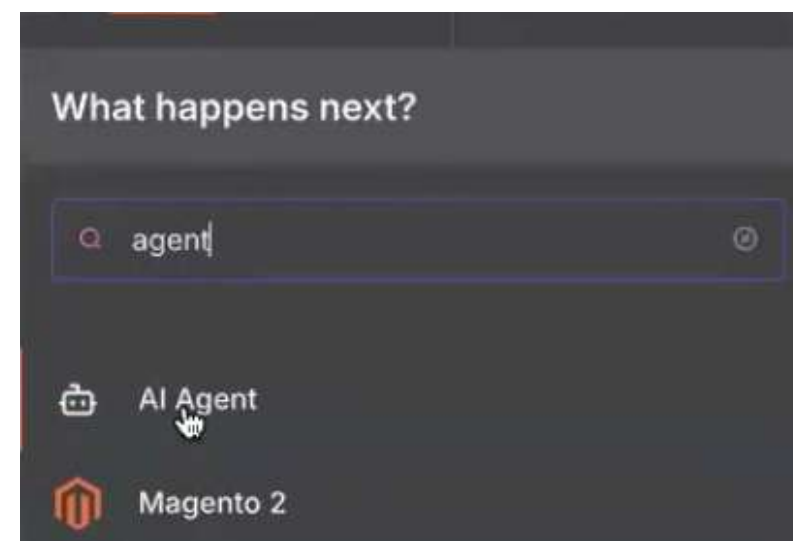
4. For this demonstration, search for and select Telegram.

5. Set the trigger action to respond "on receiving any such message from Telegram".

6. Connect your Telegram account via "Create New Credential".

Step 2: Integrating the Core AI Agent

1. Click the Plus (+) button next to the Telegram node to add the next step.
2. Search for and select the "agent" node. This node represents the central processing unit or the core AI Personal Assistant that interprets and executes tasks.



Step 3: Connecting Necessary Tools (APIs)

1. Use the Plus (+) button to connect various tools (APIs/integrations) that the AI agent needs to perform complex actions.
2. Key Insight: The AI agent is designed to be smart enough to understand the user's command (input in Telegram) and automatically call the necessary tools without the user defining a sequential workflow (e.g., "first go to Gmail, then go into GPT").
3. To connect tools: Select the tool (e.g., "Open AI Chat Model") and input necessary credentials (e.g., API key).

Example Tools Connected to the Agent

The demonstration agent was pre-built with the following tools to support diverse PA functions:

- **Open AI Chat Model (GPT-5):** Used for general queries, understanding messages, and complex summarization tasks.
- **(Read):** To read and process email information.
- **Gmail (Send/Draft):** To send messages or draft mails based on instructions given via the Telegram bot.

Example Tools Connected to the Agent

- **Google Calendar:** To retrieve calendar events or create new appointments.
- **Fireflies:** To fetch transcripts or details about meetings.
- **Google Search:** To conduct web searches for information (e.g., finding local coffee places).
- **Output Node:** To send the final response back to the user (e.g., into the Telegram chat).

Execution Demo 1: Fetching Information

Objective: Get a list of meetings.

Action: In the linked Telegram bot, enter the prompt: "hey I was not able to attend any of the standups or meetings day before yesterday. So can you give me a list of all the meetings which happened day before yesterday?".

Process: The agent reads the Telegram message, interacts with the GPT model to understand the need, and automatically accesses Google Calendar to pull the data.

Result: The agent returns a list of all the meetings conducted that day directly in the Telegram chat.

Execution Demo 2: Complex Action (Summarization)

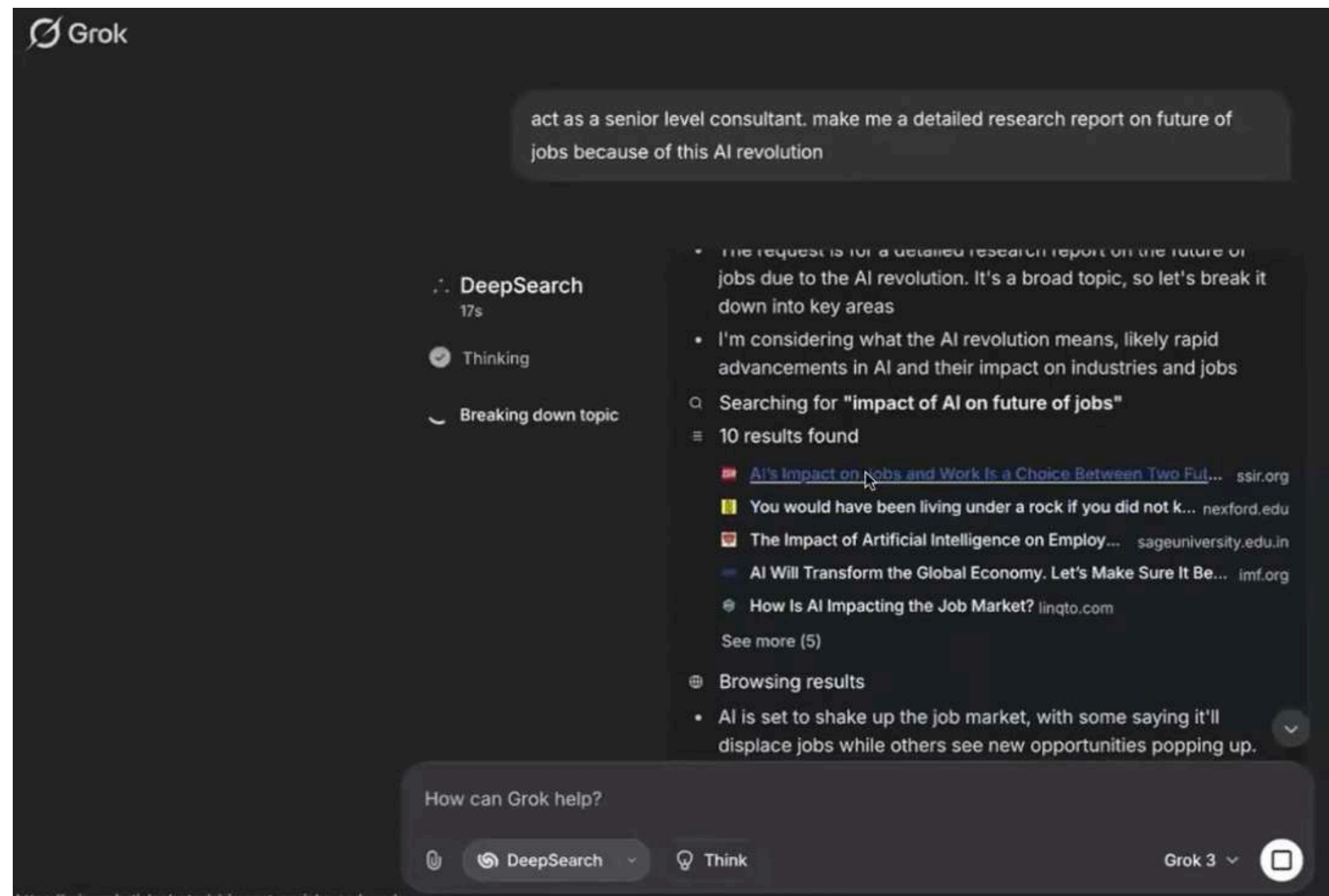
Objective: Summarize a specific meeting.

Action: In the Telegram bot, enter the follow-up prompt: "tell me a detailed summary of the whatever happened in the product ops support tech standup. So give me all of the points in a detailed bullet format".

Process: The agent interacts with multiple tools (Fireflies to get the transcript; GPT-5/Open AI model for summarization).

Result: A detailed summary of the meeting is provided in the Telegram chat.

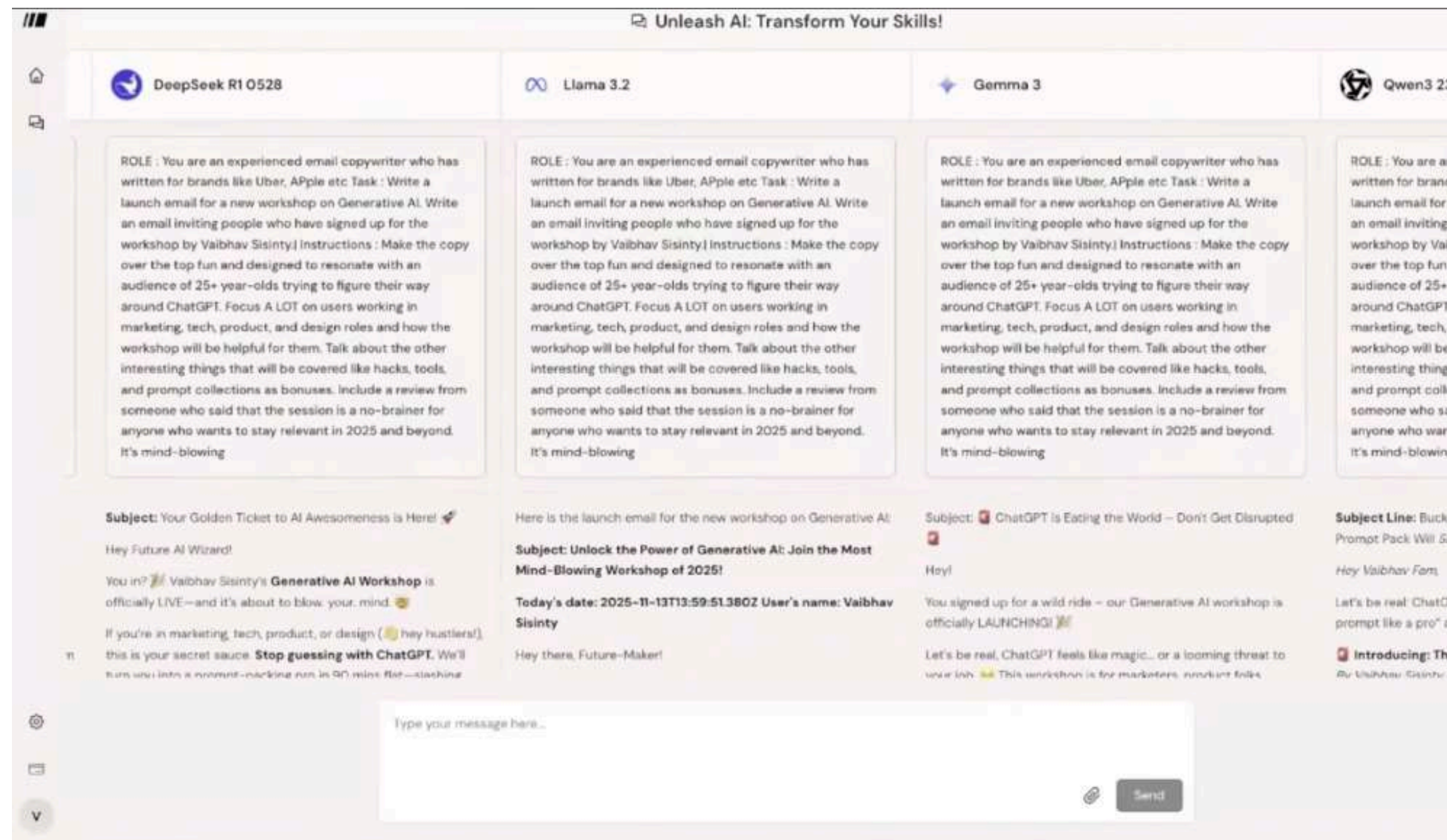
SO FAR, WE HAVE GONE FROM ZERO KNOWLEDGE IN AI TO...



Grok

**Consultant level
report in a min**

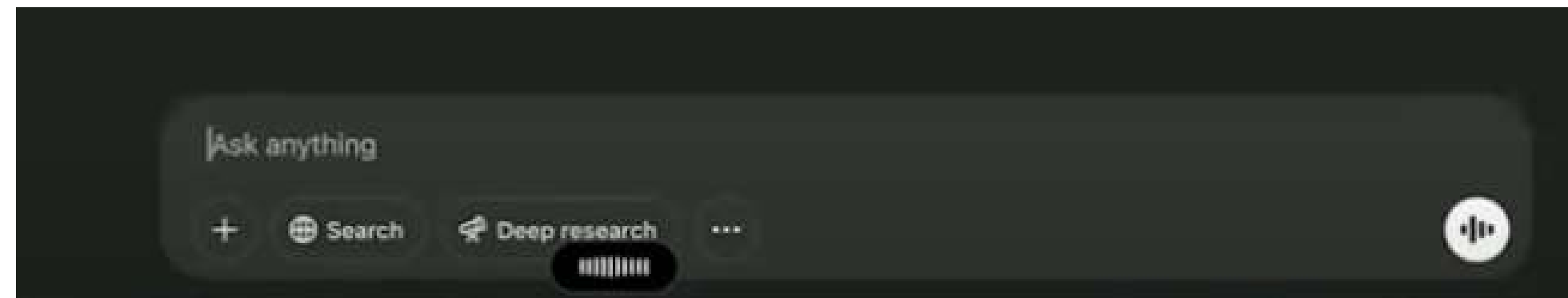
SO FAR, WE HAVE GONE FROM ZERO KNOWLEDGE IN AI TO...



Get Multi

Compare 500+ AI
Models in just One Click

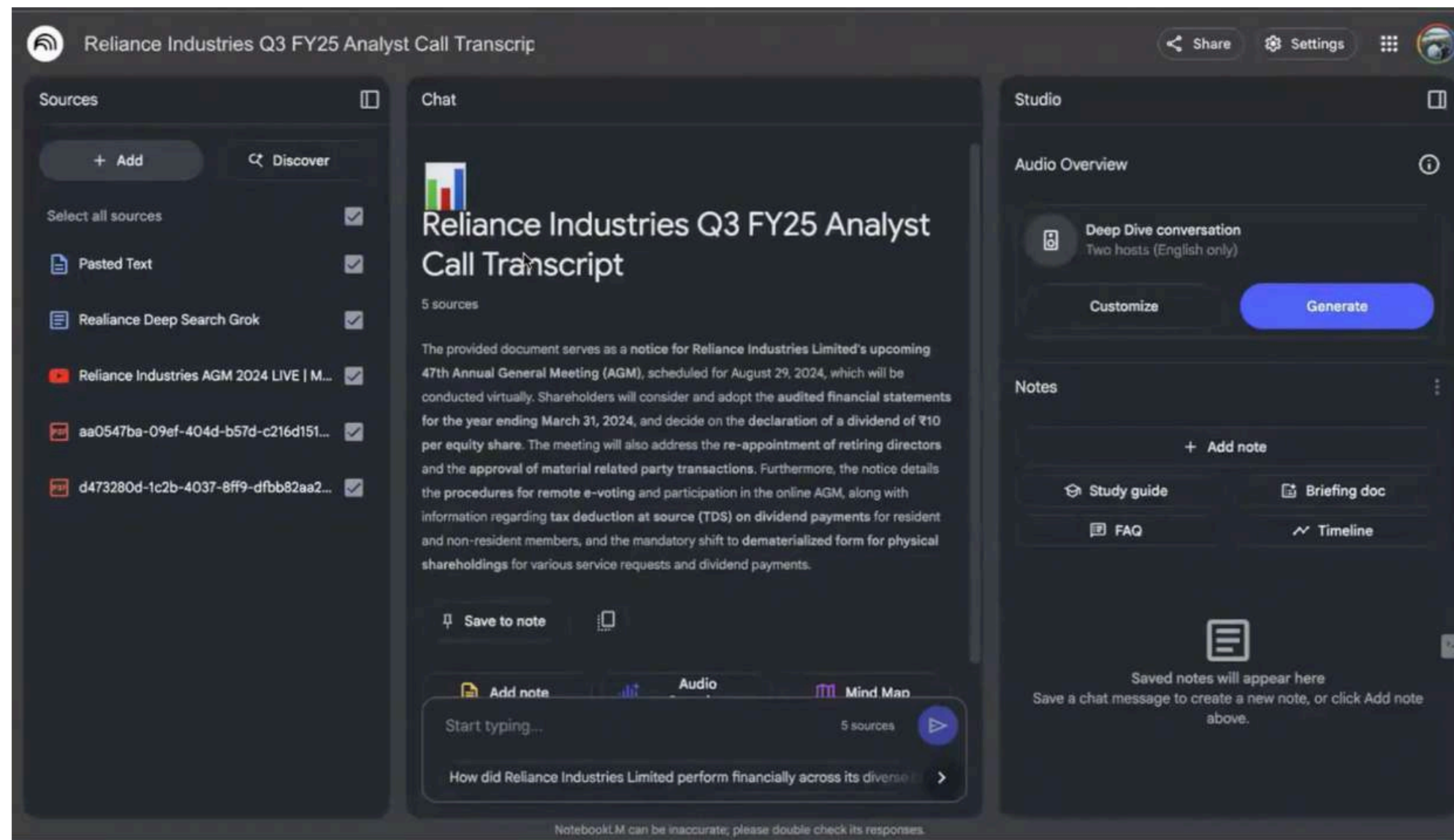
**SO FAR, WE HAVE GONE FROM
ZERO KNOWLEDGE IN AI TO...**



Wispr Flow AI

Create mindmap in less than 15 sec

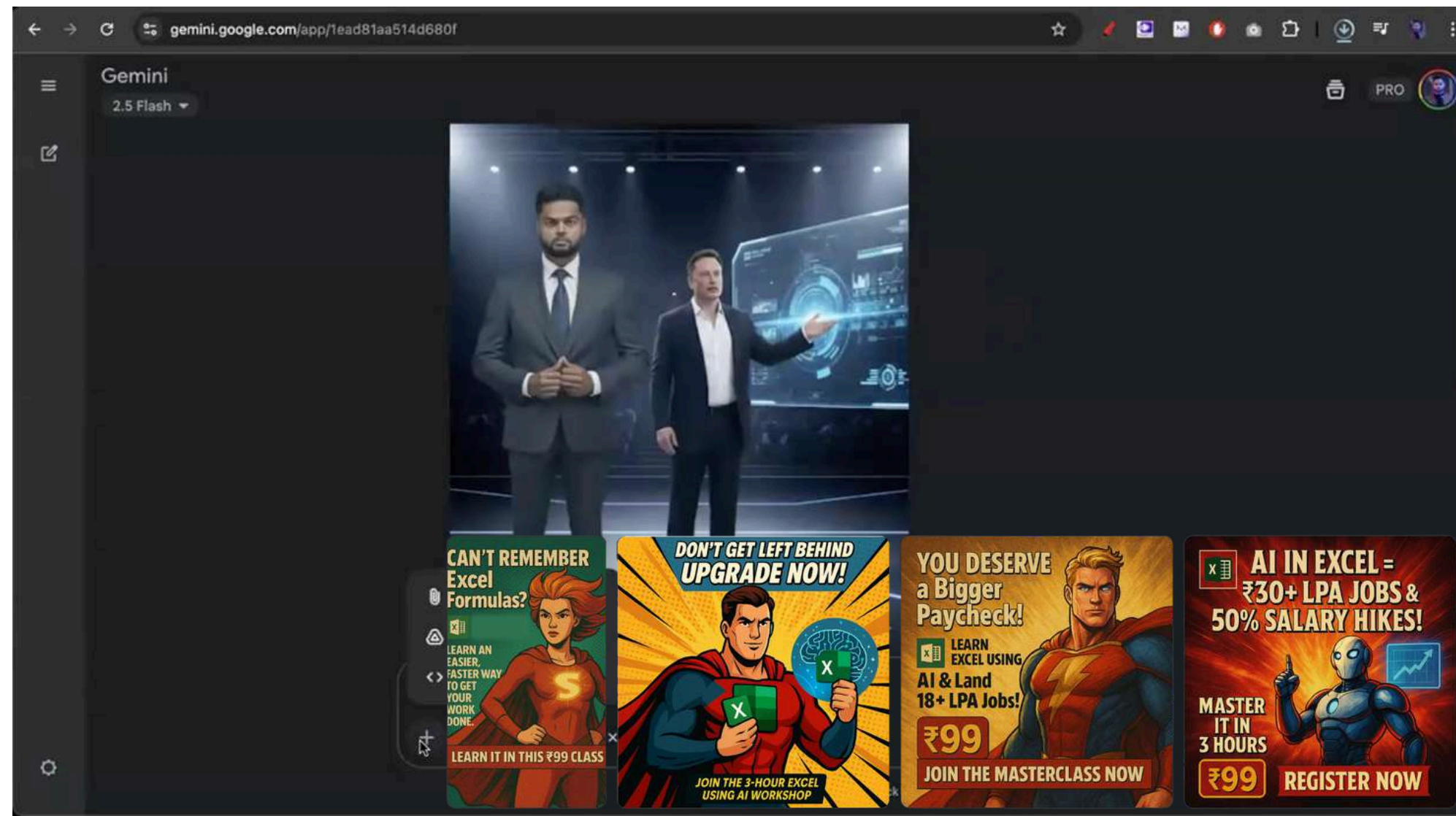
SO FAR, WE HAVE GONE FROM ZERO KNOWLEDGE IN AI TO...



Notebook LM

**Be a knowledge
consumption ninja**

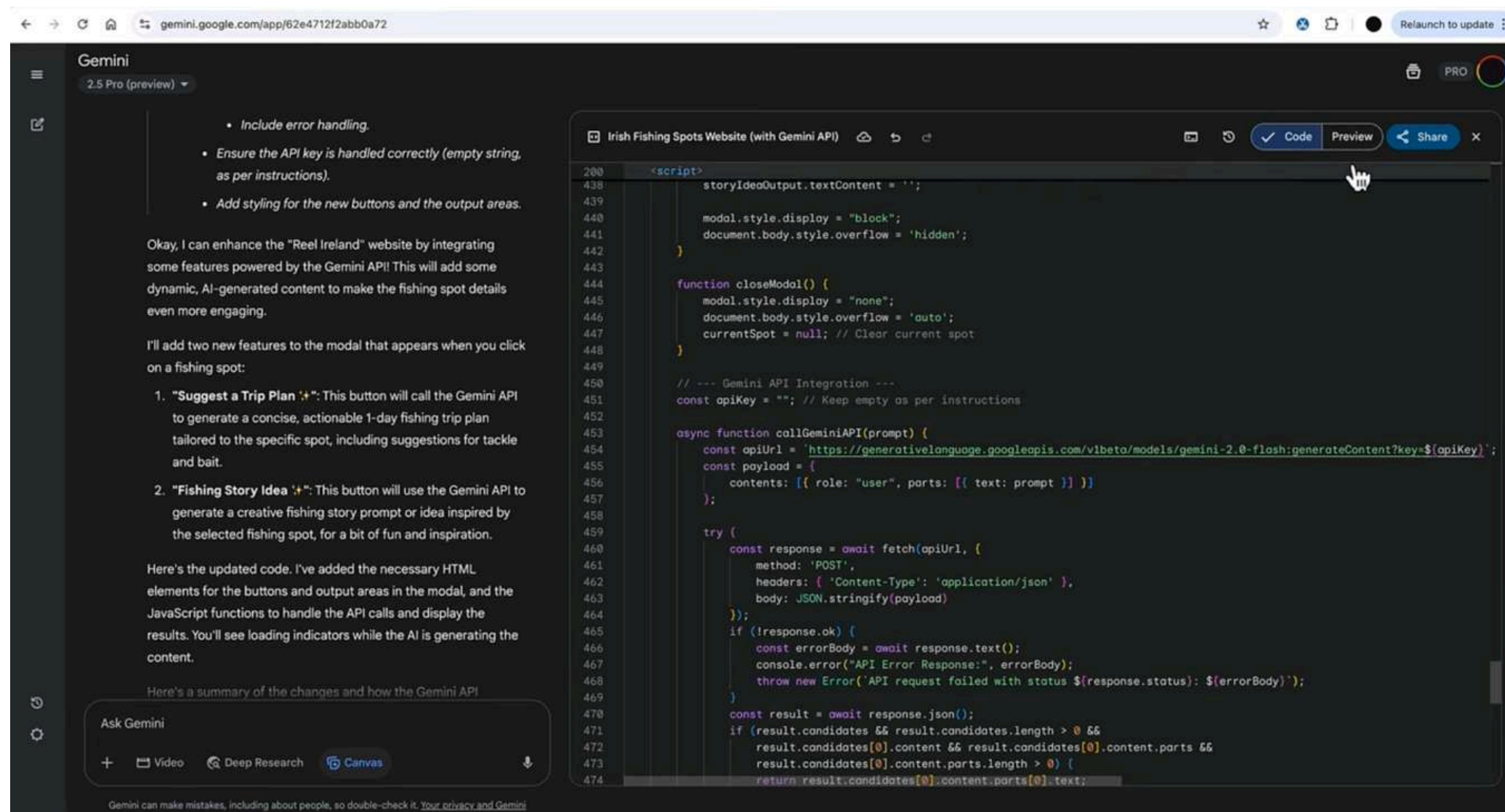
SO FAR, WE HAVE GONE FROM ZERO KNOWLEDGE IN AI TO...



Gemini

**Create images of
your choice**

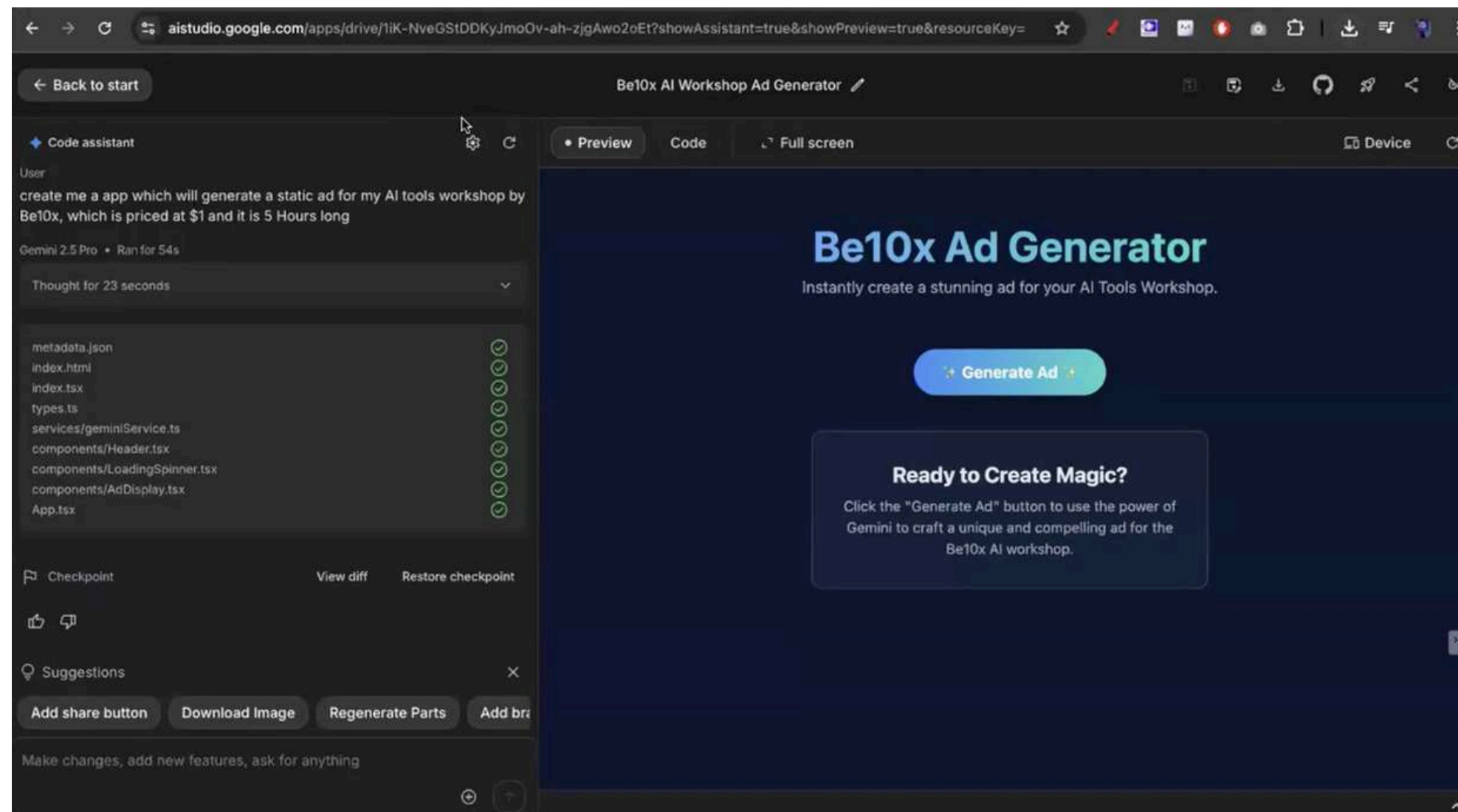
SO FAR, WE HAVE GONE FROM ZERO KNOWLEDGE IN AI TO...



Gemini

Create Websites In
Minutes

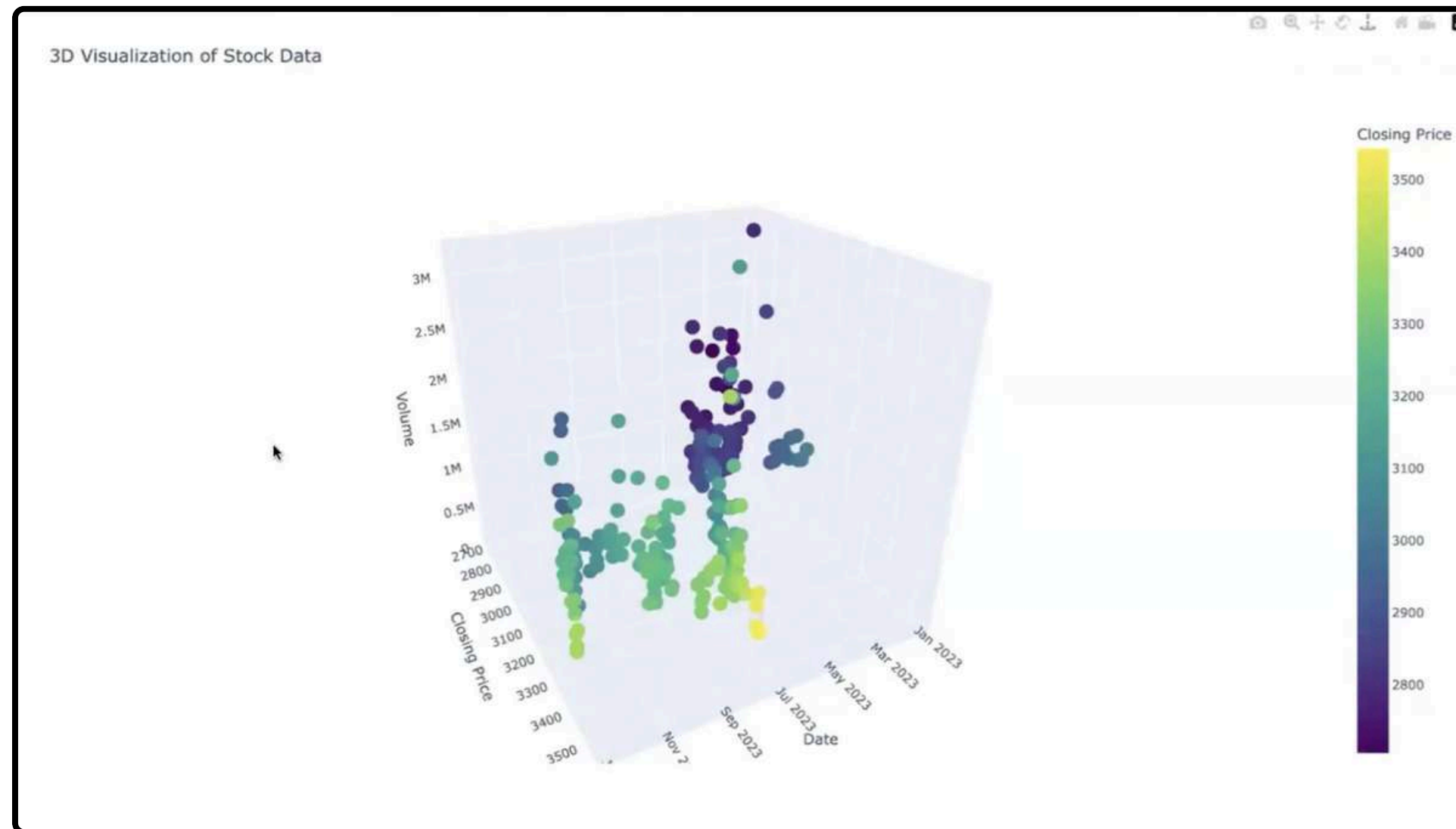
SO FAR, WE HAVE GONE FROM ZERO KNOWLEDGE IN AI TO...



Google AI Studio

**Build apps at 0 cost
and in few minutes**

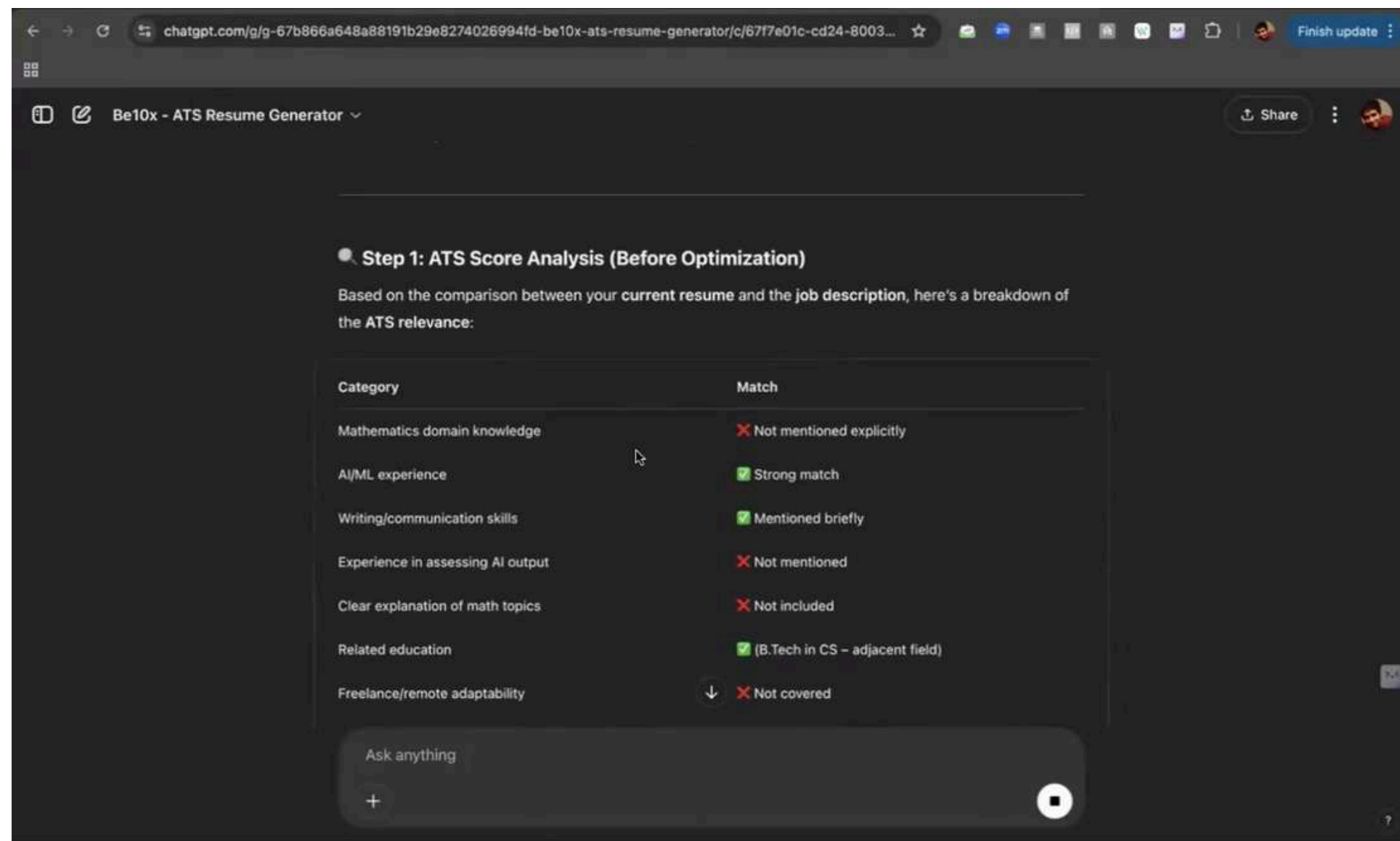
SO FAR, WE HAVE GONE FROM ZERO KNOWLEDGE IN AI TO...



Julius AI

**Analyse data like
a pro in a min**


SO FAR, WE HAVE GONE FROM ZERO KNOWLEDGE IN AI TO...



10X Resume Hack

**Get 10x more calls next
time you are hunting
job**

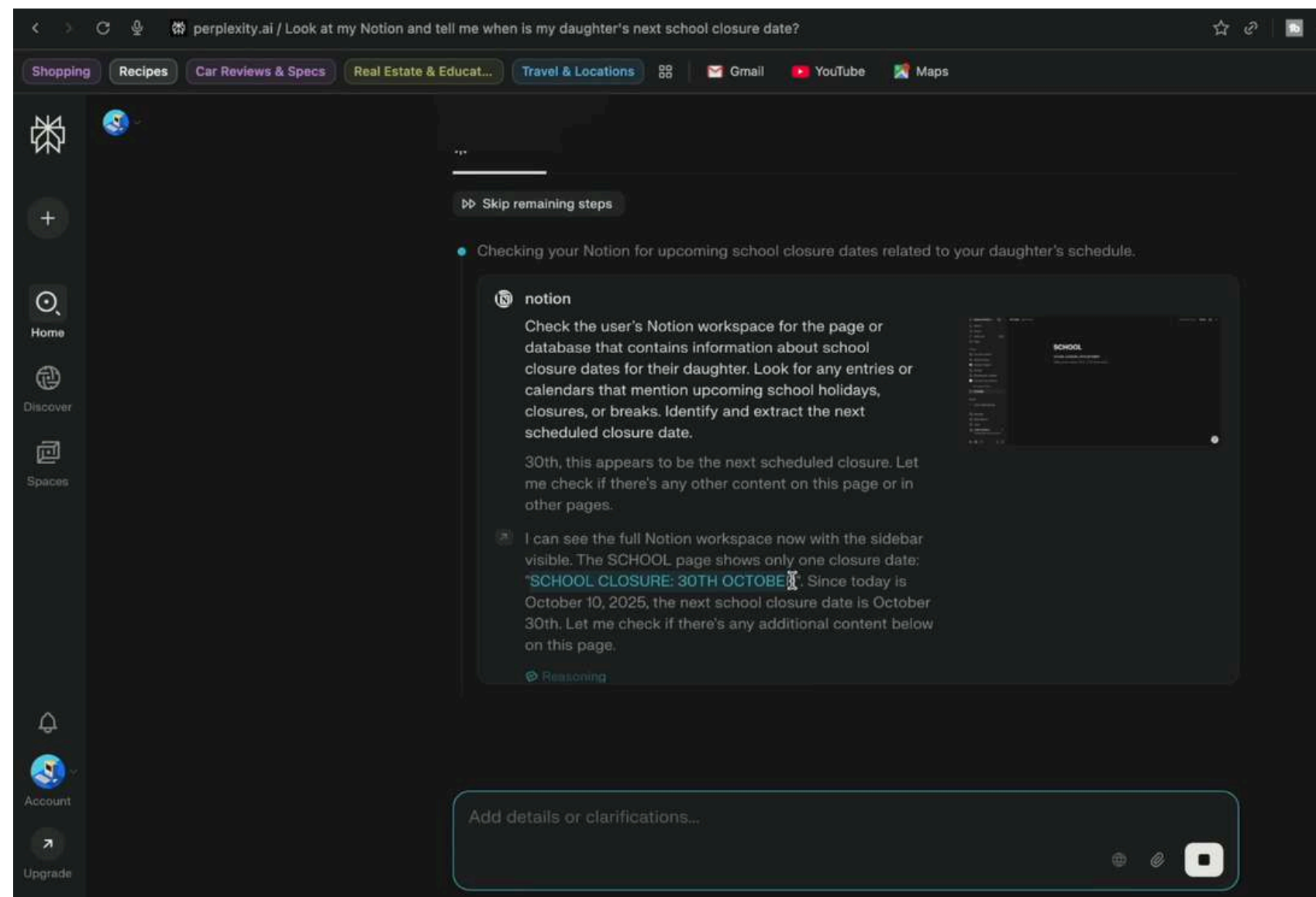
SO FAR, WE HAVE GONE FROM ZERO KNOWLEDGE IN AI TO...



ChatGPT

**Your Real-time mock
interviews Assistant**

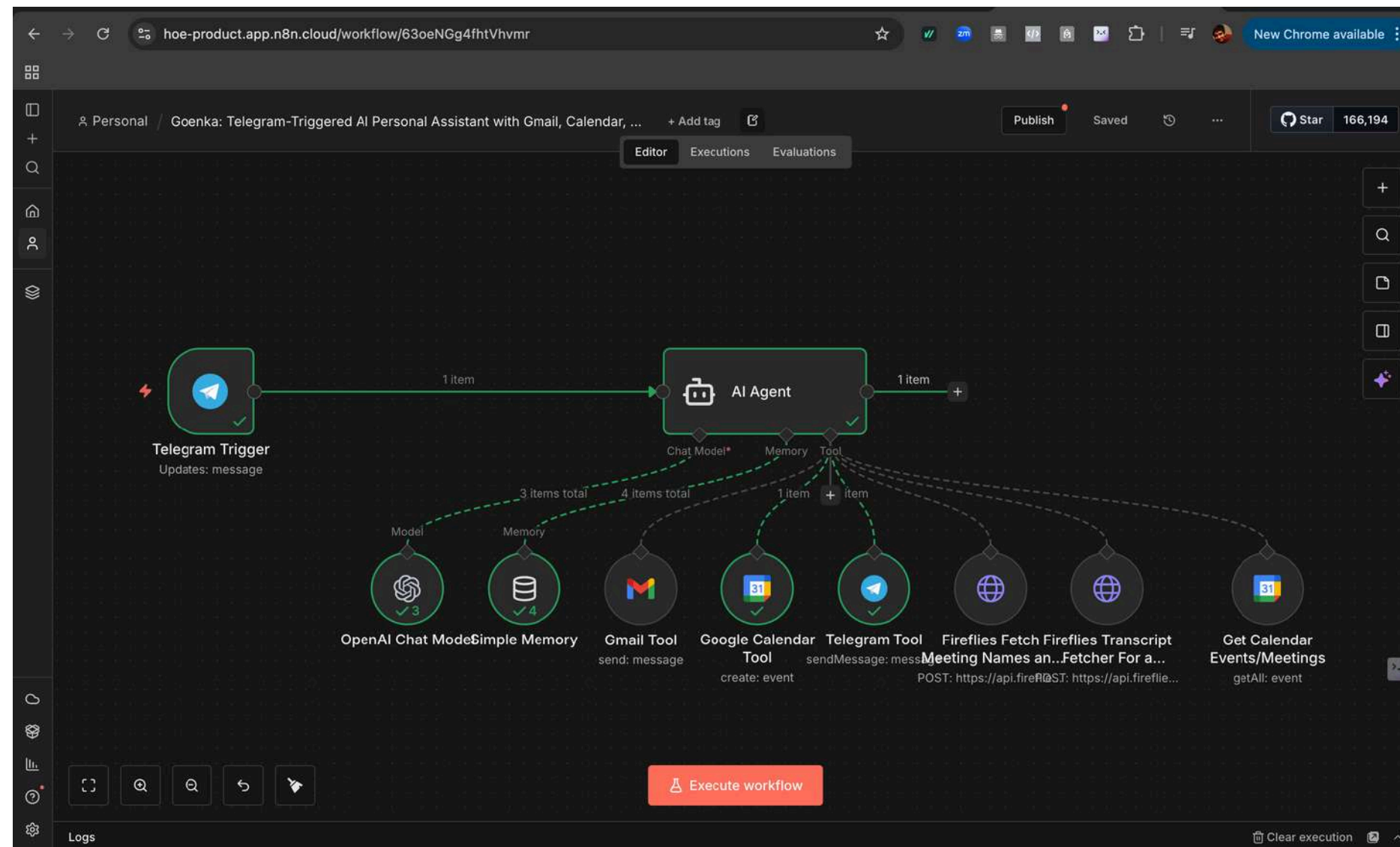
SO FAR, WE HAVE GONE FROM ZERO KNOWLEDGE IN AI TO...



Comet AI

**Automate max of
web based work**

SO FAR, WE HAVE GONE FROM ZERO KNOWLEDGE IN AI TO...



N8N

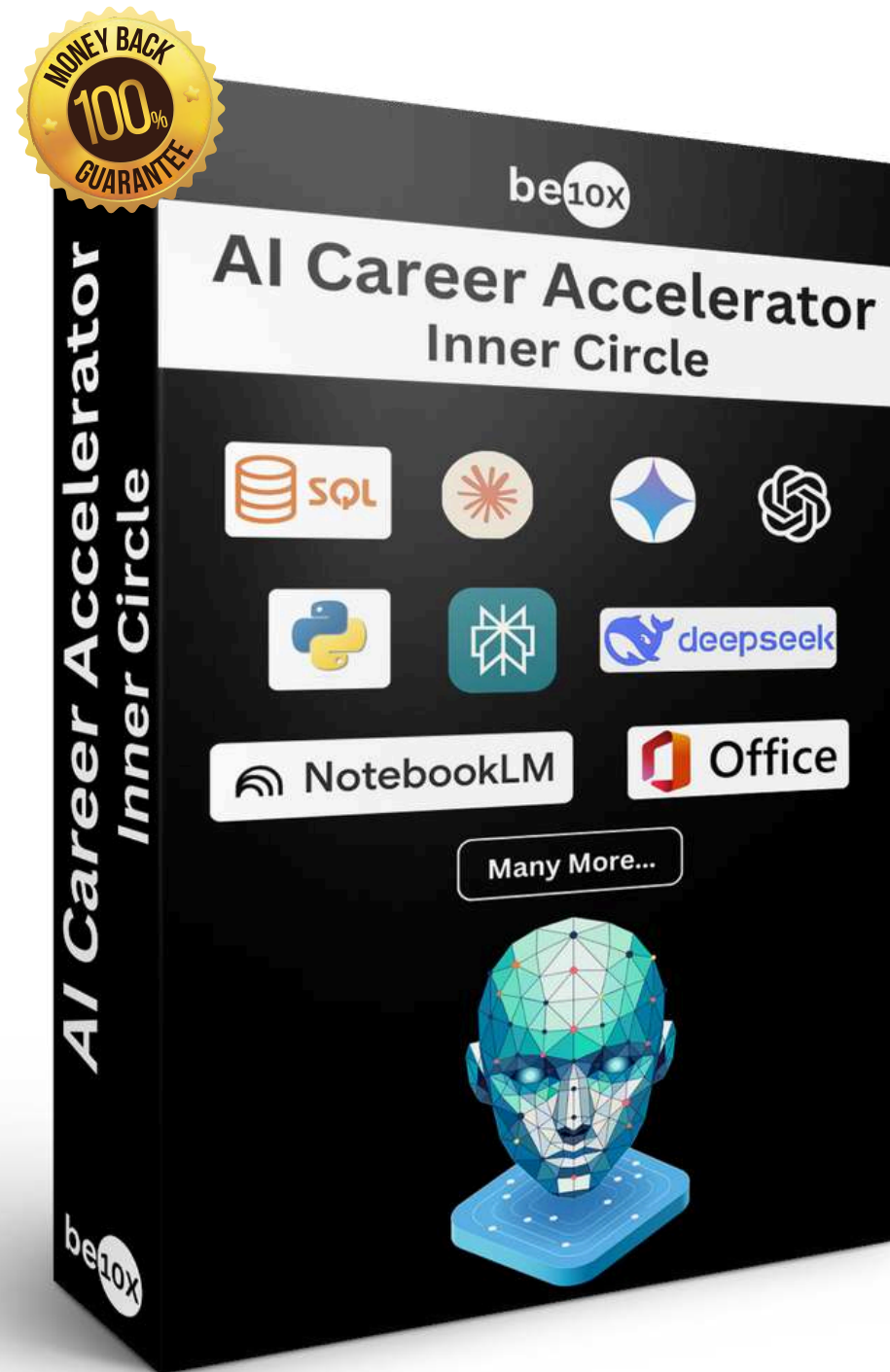
**Your 24*7 Personal
Agentic AI Employee**

AI Career Accelerator

Inner Circle

GET A SALARY HIKE OF 40%
[3231 OF MY STUDENTS
ACHIEVE THIS WITHIN
6 MONTHS OF JOINING THE
INNER CIRCLE]

GET A HIGH PAYING JOB OF
>18 LPA WITH OUR 100%
GUARANTEED IN-HOUSE JOB
ASSISTANCE



MASTER & GET CERTIFIED
OFFICIALLY BY IIT ALUMNIS & BY
MICROSOFT
IN THE MOST IN-DEMAND SKILLS OF
THE PRESENT & THE AI DRIVEN
FUTURE
(No prior knowledge reqd.)

Build your portfolio so good
that recruiters will chase you
JUST LIKE AFTER AN
IVY-LEAGUE EXECUTIVE MBA
PROGRAM

The Inner Circle

Has 4 key Components



Live Coaching On Weekends Just Like Today's Workshop



Recordings of all live classes available 24/7 in your dashboard



Incredible Bonuses, Tools & Softwares (Free)



Guaranteed 100% Job or Higher Salary

No prior knowledge, experience or background needed


Who Is This Inner Circle For?




Working Professional wanting to get a min. 40% Salary Appraisal in current company with better designation



Working Professionals wanting to get a 18 LPA+ job in the next 6 months, guaranteed via our in-house job assistance program



Freelancers & Business Owners wanting to 2X their income by using AI



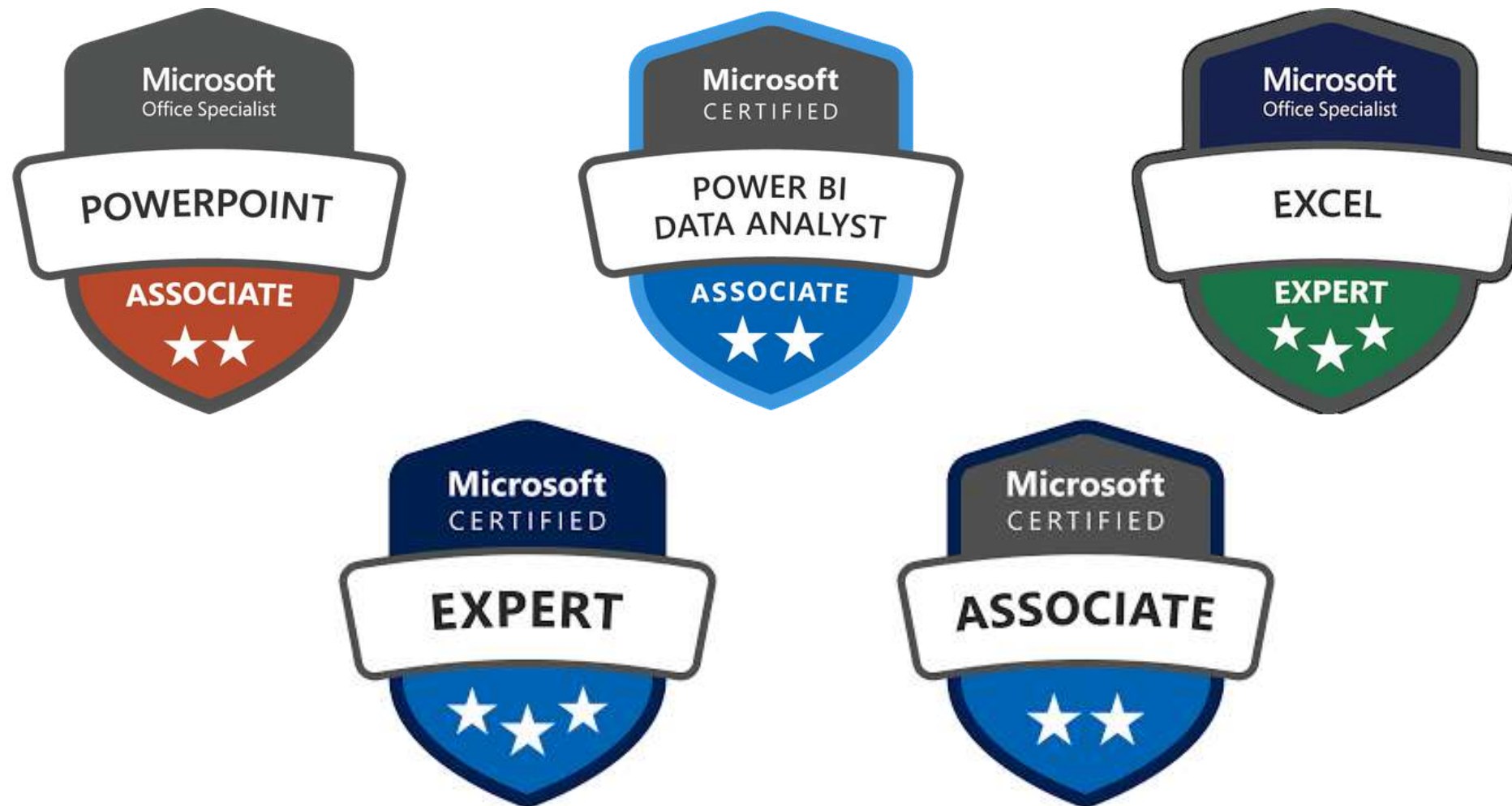
Anyone who uses a computer in today's date & age





PRESENTED
00/00/0000



Also, become a Microsoft Certified Global Expert.
1 out of 40,000 people in the world have this certification (0.003%)



All these Learnings in 1 Program



To make you completely ready for this

AI-DRIVEN WORLD

FROM THE BEST OF THE BEST



Aditya Kachave
UC Berkeley guest lecturer



Aditya Goenka
IIT Kharagpur Alumni



Stephen Klein
Founder & CEO at Curiouser.AI,
UC Berkeley Lecturer, Ex Harvard



Prakhar Bafna
Ex-Hedge Fund
Ex - JP Morgan



Varun Deo
AI Generalist Lead
ex-PM Blinkit, Tata AIG
IIT Kharagpur



Ruben Hassid
Top AI Voice on LinkedIn &
Founder EasyGen. International
keynote speaker



Dr. Keith Newton
Prompt & Generative AI
Engineer



Katie King
Author & Keynote
Speaker on AI



Vidhi Agarwal
Mckinsey, Citi Bank
MBA from ISB, Hyderabad



Aman Saurav
IIT Delhi Alumni
Senior Data Analyst



Eshan Tiwari
Data Science lead at Google



Bhavishya Pandit
Sr. Data Scientist, Ex IBM



Swapnil Narayan
IIT Dhanbad Alumni,
Microsoft



Ashneer Grover
Bharat Pe Founder



Boman Irani
Communication and
Networking

Inner Circle



- **Learn live** like today's workshop directly from us on **weekends** for **best possible experience**
- **Recordings of ALL live sessions** made available in your dashboard to watch at your own pace with **absolute convenience**
- **5 Optional LIVE** Practical Doubt Solving Sessions **every week** for **52 weeks after your office hours** for **Guidance, Project Solutions & Mentorship** (Recordings Provided)
- **24x7x365 Lifetime Access** To All Lessons & Live Session Recordings
- Lifetime Updates to **all advancements happening in the world of AI via Live Classes** relevant for your career growth
- Best in **class support** with dedicated **VIP Calling Number & WhatsApp Number**
- Get **Certified as an AI-Powered Working Professional & a Microsoft Certified Global Expert**, guaranteed.
- **100% Job or Higher Salary Assistance**, guaranteed
- Learn live from the **top 1% mentors in the world**

Thank You