

COFFEE SHOP SALES |

Month Year

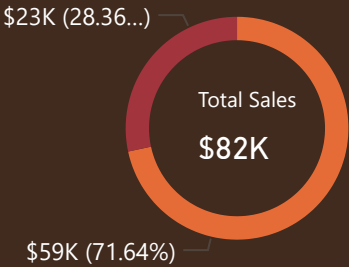
Jan 2023

Jan 2023

Mon Tue Wed Thu Fri Sat Sun

						1
9	10	11	12	13	14	15
16	17	18	19	20	21	22
2	3	4	5	6	7	8
23	24	25	26	27	28	29
30	31	Hover on this visual to see details				

Total Sales by Weekday / Weekend



Total Sales by store_location

Astoria 27313.66
Astoria 27313.66
Hell's Kitchen 27820.65
Hell's Kitchen 27820.65
Lower Manhattan 26543.43
Lower Manhattan 26543.43

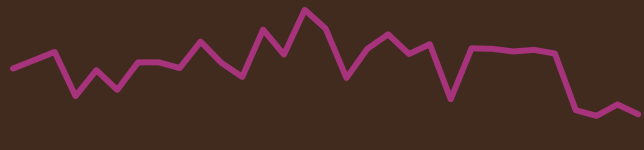
Total Sales

\$82K



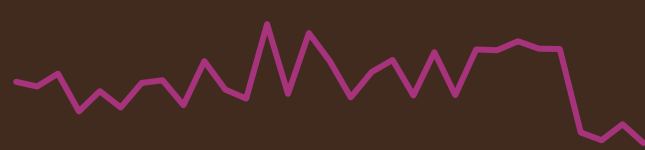
Total Orders

17314

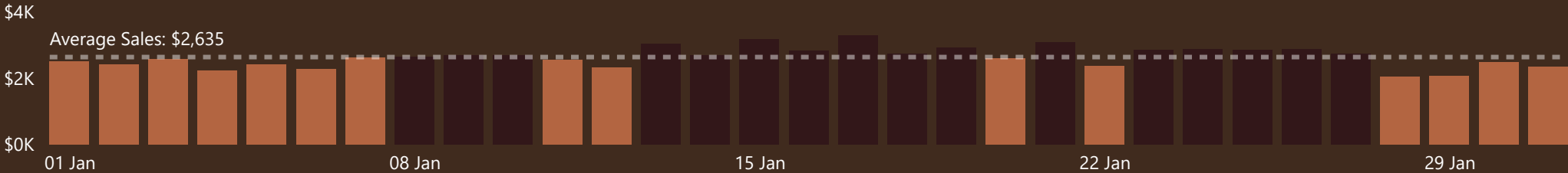


Total Quantity sold

24870



Sales Trend Over the Period



Total sales by product_category



Total sales by product_type



Sales by Hours

HOURL	Mon	Tue	Wed	Thu	Fri	Sat	Sun
6	\$411	\$594	\$547	\$595		\$22	\$316
7	\$1,280	\$1,491	\$1,085	\$1,121	\$842	\$674	\$1,036
8	\$1,636	\$1,466	\$1,117	\$1,159	\$1,599	\$1,808	\$1,185
9	\$1,583	\$2,251	\$1,110	\$1,131	\$1,308	\$1,634	\$1,509
10	\$1,650	\$1,539	\$1,167	\$1,081	\$1,462	\$1,734	\$1,483
11	\$939	\$965	\$697	\$672	\$473	\$525	\$892
12	\$882	\$630	\$615	\$653	\$656	\$507	\$833
13	\$713	\$732	\$686	\$575	\$432	\$586	\$890
14	\$836	\$880	\$651	\$594	\$588	\$425	\$815
15	\$626	\$797	\$610	\$709	\$819	\$508	\$733
16	\$744	\$775	\$549	\$588	\$726	\$529	\$762
17	\$812	\$630	\$646	\$661	\$612	\$507	\$800
18	\$608	\$468	\$481	\$629	\$604	\$419	\$769
19	\$498	\$508	\$398	\$355	\$431	\$408	\$680

Total Orders

01 January 2023

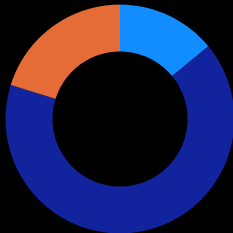
149K

Total Sales

\$699K

Total Quantity sold

214K



orders

Sales

Qty