

Cotrpro

Plan sekcji/wykresów

(skriny sa pogladowe, mozna sie sugerowac kolorami linii/barow itd)

### Sekcja1 Title: Intraday ES/SPY

Tutaj zrobie osobny pdf, to beda dane intraday odswiezane co kilkanascie sekund. Reszta sekcji nie potrzebuje odsweizania takiego ciaglego, wystarczy co godzinne.

### Sekcja2 Title: SPX/VIX

Chart1 Title: Master Composite Index

File: spxvix.json

Content: Date, SPX (line/left axis), Master Composite Index (bars, right axis)



Chart2 Title: Asset Managers Long/Mid term average portfolios.

File: spxvix.json

Content: Date, SPX (line/right axis), Long Term (stepped area, left axis), Mid Term (stepped area, left axis)



Chart3 Title: Master Strategy Performance (Max 5 units - no trades if VXX above average)

File: spxvix.json

Content: Date, SPX (line/left axis/color almost invisible), Master Equity (area, right axis)

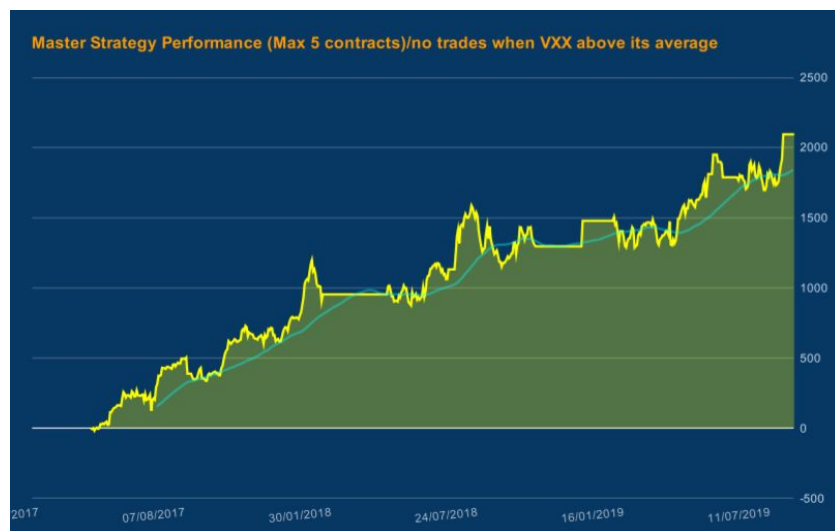


Chart4 Title: Gamma - Extreme Activity of Large Speculators

File: spxvix.json

Content: Date, SPX (line/right axis), Gamma (bars, left axis), SPX Signal (stepped area, left axis)

Chart5 Title: Gamma/Volatility

File: spxvix.json

Content: Date, VXX (line/right axis), Gamma VXX (bars, left axis), VXX Signal (stepped area, left axis)

Chart6 Title: VIX vs. Mid Term Asset Managers

File: spxvix.json

Content: Date, VIX ←--uwaga, nie vxx tylko vix (line, right axis), Mid Term (stepped area, left axis)

### Sekcja3 Title: Macro/Fx

Chart1 Title: Macro Scores

File: macrofx.json

Content: Date, USD EUR GBP JPY CHF CAD AUD NZD MXN TRY CNH  
RUB ZAR SEK PLN NOK CZK HUF (line, right axis)

Chart2 Title: Macro Trade Matrix

File: macrofx.json

Content: Date, USD+ EUR+ GBP+ JPY+ CHF+ CAD+ AUD+ NZD+ MXN+ TRY+ CNH+  
RUB+ ZAR+ SEK+ PLN+ NOK+ CZK+ HUF+ (line, right axis)

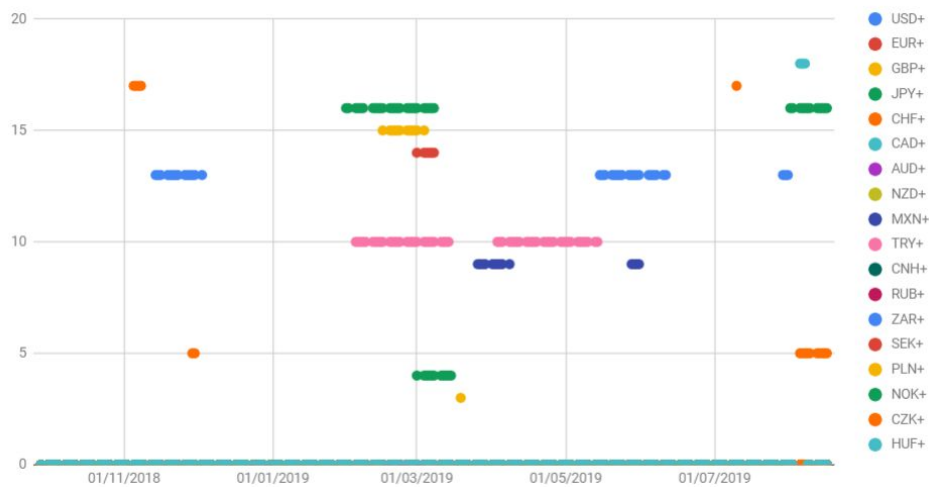


Chart3 Title: Default Fx Portfolio

File: portfolio1.json

Content: EURUSD USDEUR USDGBP USDJPY USDCHF USDCAD  
USDAUD USDNZD USDMXN USDTRY USDCNH USDRUB  
USDZAR USDSEK USDPLN USDNOK USDCZK USDHUF

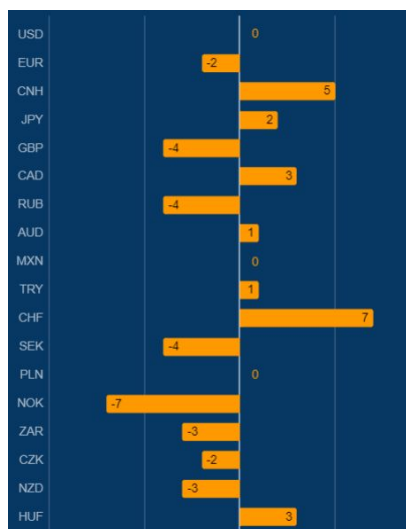


Chart4 Title: Macro Cycle

File: macrofx.json

Content: Date, EURUSD (line, left axis), Macro Cycle (bars, right axis)

Chart5 Title: EURUSD Macro Score

File: macrofx.json

Content: Date, EURUSD (line, right axis), EUR (bars, left axis)

Chart6 Title: GBPUSD Macro Score

File: macrofx.json

Content: Date, GBPUSD (line, right axis), GBP (bars, left axis)

#### Sekcja4 Title: Cycles

To tez dorobie jeszcze, mozna dac na razie Coming soon w tej sekcji