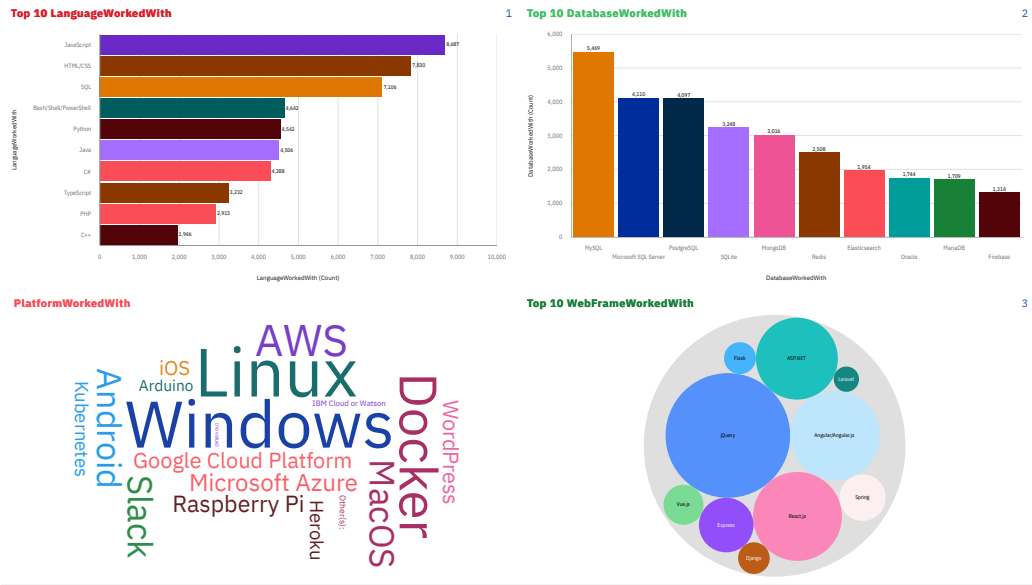


Current Technology Usage



Filter(s) applied to the visualization(s) on the previous page:**Widget 1**

LanguageWorkedWith Top 10

Widget 2

DatabaseWorkedWith Top 10

Widget 3

WebFrameWorkedWith Top 10

Top 10 LanguageDesireNextYear



Filter(s) applied to the visualization(s) on the previous page:

Widget 1

LanguageDesireNextYear Top 10

Widget 2

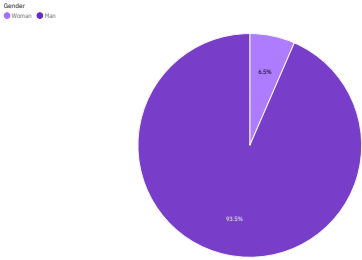
DatabaseDesireNextYear Top 10

Widget 3

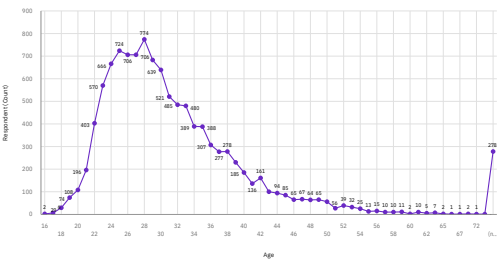
WebFrameDesireNextYear Top 10

Demographics

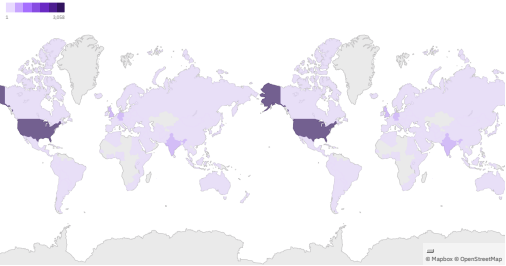
Respondent classified by Gender



Respondent Count by Age



Respondent Count for Countries



Respondent Count by Gender, classified by Formal Education Level

