

Sales Revenue  
984.81M

Sales Quantity  
2M

Sales by Year

2017

2018


2019

2020


Sales by Month

All


Revenue by Customer



Sales by Customer

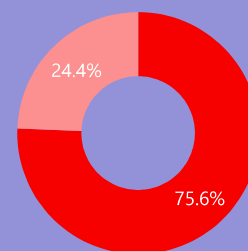


Revenue Trend

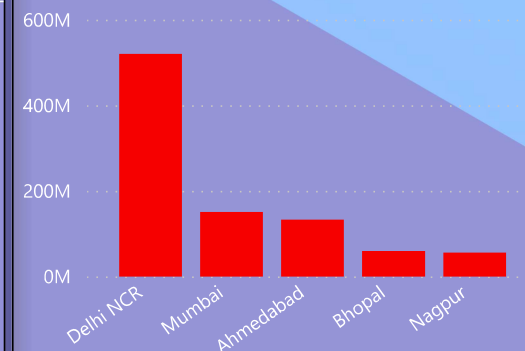


Revenue by Customer Type

Brick & Mortar E-Commerce



Revenue by Place



Sales by Year

Central

North

Other

South