



# ROAD ACCIDENT DASHBOARD

Total Casualties **417883**



Fatal Casualties

**7135**



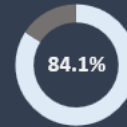
Serious Casualties

**59312**



Slight Casualties

**351436**



Casualties by Car

**333485**



Total Casualties by Vehicle Type



**333485**



**33472**



**12798**



**33764**

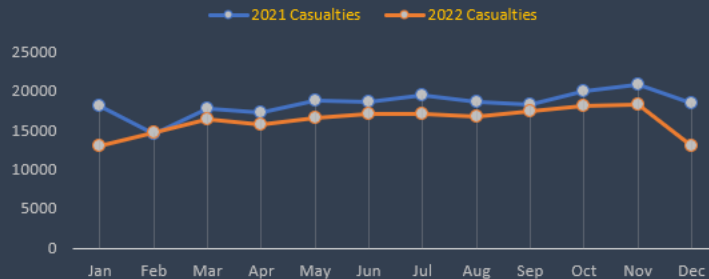


**1032**

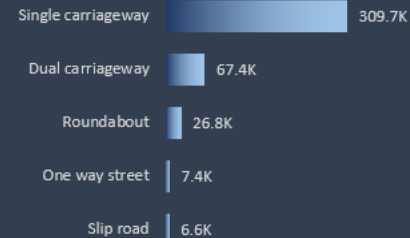


**3332**

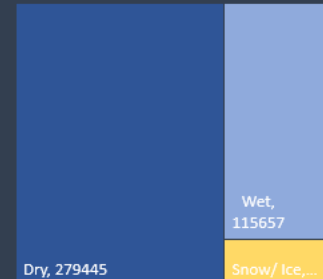
CY Casualties vs PY Casualties Monthly Trend



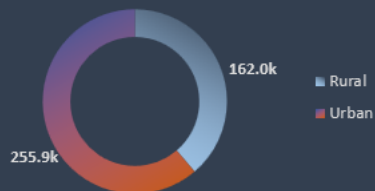
Casualties by Road Type



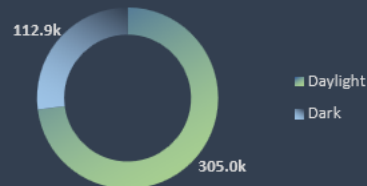
Casualties by Road Surface



Casualties by Location/ Area



Casualties by Light Condition




Filter Panel

Accident Date

All Periods

YEARS ▾

2021 2022 2023



Urban\_or\_Ru... ▾

Rural

Urban