

Cucumber Report

17 Dec 2024, 23:49:54

Start : Dec 17, 11:49:03.691 pm

End : Dec 17, 11:49:53.687 pm

Duration : 49.996 s

Features

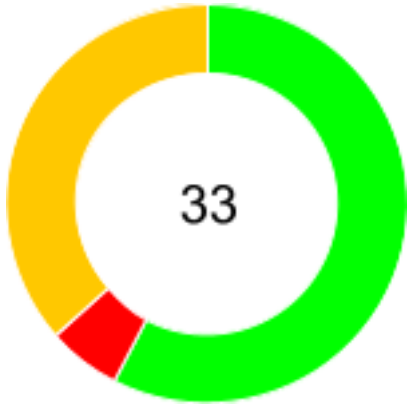
Scenarios

Steps

PASSED - 0
FAILED - 1
SKIPPED - 0

PASSED - 1
FAILED - 2
SKIPPED - 0

PASSED - 19
FAILED - 2
SKIPPED - 12



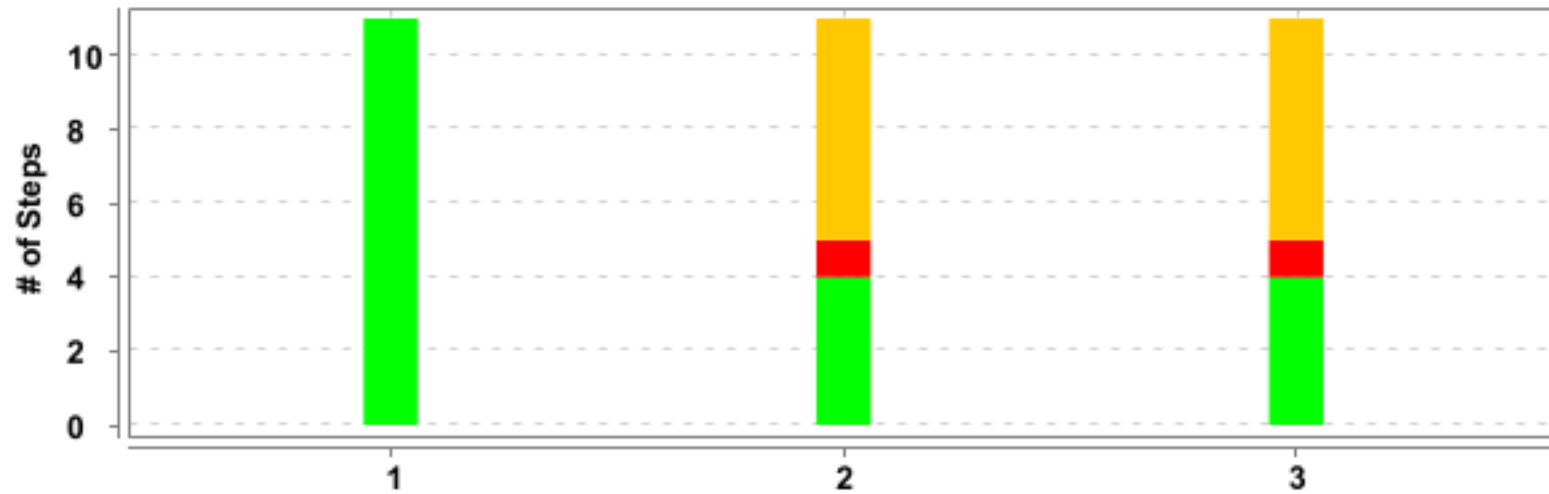
Feature		Scenario				Step			
Name	Duration	T	P	F	S	T	P	F	S
<u>computer page Test</u>	49.996 s	3	1	2	0	33	19	2	12

#	Feature Name	Scenario Name
1	<u>computer page Test</u>	<u>User should build your own computer and add them to cart successfully</u>
2		<u>User should build your own computer and add them to cart successfully</u>

TAG	Scenario				Feature			
Name	<i>T</i>	<i>P</i>	<i>F</i>	<i>S</i>	<i>T</i>	<i>P</i>	<i>F</i>	<i>S</i>
@regression	3	1	2	0	1	0	1	0
@register	3	1	2	0	1	0	1	0


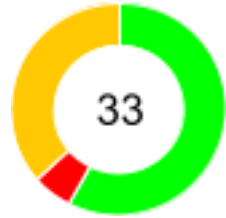


#	Feature Name	T	P	F	S	Duration
1	<u>computer page Test</u>	3	1	2	0	49.996 s

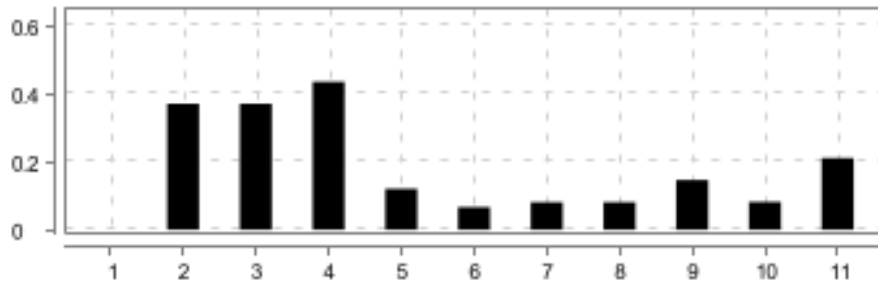
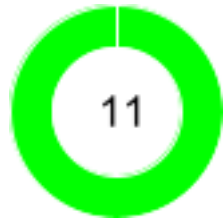


#	Feature Name	Scenario Name	T	P	F	S	Duration
1	<u>computer page Test</u>	<u>User should build your own computer and add them to cart successfully</u>	11	11	0	0	3.893 s
2		<u>User should build your own computer and add them to cart successfully</u>	11	4	1	6	22.989 s
3		<u>User should build your own computer and add them to cart successfully</u>	11	4	1	6	23.092 s

computer page Test

FAILED	DURATION - 49.996 s	Scenarios Total - 3 Pass - 1 Fail - 2 Skip - 0		Steps Total - 33 Pass - 19 Fail - 2 Skip - 12	
/ 11:49:03.691 pm // 11:49:53.687 pm /					

User should build your own computer and add them to cart successfully


<div>PASSED</div> <div>DURATION - 3.893 s</div>	<div></div>	<div>Steps</div> <div>Total - 11</div> <div>Pass - 11</div> <div>Fail - 0</div> <div>Skip - 0</div>	<div></div>
<div>/ 11:49:03.694 pm // 11:49:07.587 pm /</div>			
<div>computer page Test</div>			
<div>@regression @register</div>			

#	Step / Hook Details	Status	Duration
1	Given I am on homepage	PASSED	0.000 s
2	When I click on the computer tab	PASSED	0.371 s
3	And I click on the desktops link	PASSED	0.371 s
4	And I click on the product name Build your own computer	PASSED	0.436 s
5	And I select Processor "2.2 GHz Intel Pentium Dual-Core E2200"	PASSED	0.121 s
6	And I select RAM "2 GB"	PASSED	0.067 s
7	And I select HDD "320 GB"	PASSED	0.081 s
8	And I select OS "Windows 7 [+50.00]"	PASSED	0.081 s
9	And I select Software "Microsoft Office [+50.00]"	PASSED	0.147 s
10	And I click on ADD TO CART Button	PASSED	0.082 s
11	Then I should see the message The product has been added to your shopping cart	PASSED	0.211 s

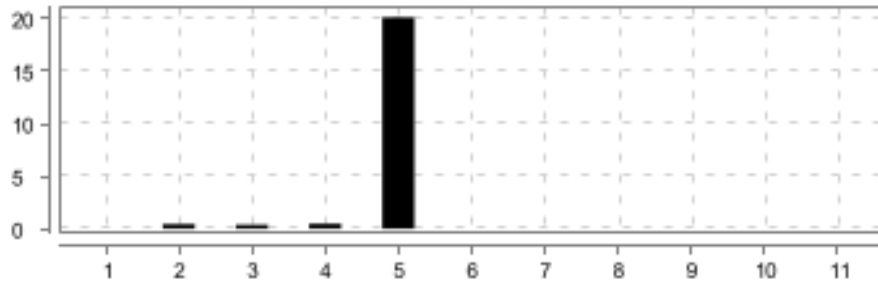
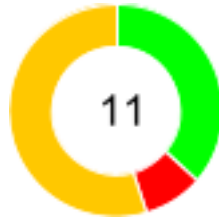
User should build your own computer and add them to cart successfully

FAILED	DURATION - 22.989 s	<p>A bar chart with 11 steps on the x-axis and duration in seconds on the y-axis (0 to 20). Step 5 has a bar reaching 20.118s. Steps 2, 3, and 4 have very short bars. Steps 6 through 11 have no visible bars, indicating they were skipped.</p>	Steps Total - 11 Pass - 4 Fail - 1 Skip - 6	<p>11</p>
/ 11:49:07.597 pm // 11:49:30.586 pm /				
computer page Test				
@regression @register				

#	Step / Hook Details	Status	Duration
1	Given I am on homepage	PASSED	0.001 s
2	When I click on the computer tab	PASSED	0.372 s
3	And I click on the desktops link	PASSED	0.391 s
4	And I click on the product name Build your own computer	PASSED	0.443 s
5	And I select Processor "2.5 GHz Intel Pentium Dual-Core E2200 [+\$15.00]" org.openqa.selenium.NoSuchElementException: Cannot locate option with text: 2.5 GHz Intel Pentium Dual-Core E2200 [+\$15.00] For documentation on this error, please visit: https://www.selenium.dev/documentation/webdriver/troubleshooting/errors#no-such-element-exception Build info: version: '4.26.0', revision: '8ccf0219d7' System info: os.name: 'Windows 11', os.arch: 'amd64', os.version: '10.0', java.version: '17.0.8' Driver info: driver.version: unknown at org.openqa.selenium.support.ui.Select.selectByVisibleText(Select.java:153) at com.tricentis.demowebshop.utility.Utility.selectByVisibleTextFromDropDown(Utility.java:142) at com.tricentis.demowebshop.pages.BuildYourOwnComputerPage.selectProcessorFromDropDown(BuildYourOwnComputerPage.java:45) at com.tricentis.demowebshop.steps.ComputerSteps.iSelectProcessor(ComputerSteps.java:42) at ?.I select Processor "2.5 GHz Intel Pentium Dual-Core E2200 [+\$15.00]"(file:///C:/Users/pinal/IdeaProjects/demo-webshop-tricentis-sw-6-cucumber-pinal/src/test/resources/features/computer.feature:23) * Not displayable characters are replaced by '?'. 	FAILED	20.118 s
6	And I select RAM "4GB [+\$20.00]"	SKIPPED	0.000 s
7	And I select HDD "400 GB [+\$100.00]"	SKIPPED	0.000 s
8	And I select OS "Windows 10 [+\$60.00]"	SKIPPED	0.000 s
9	And I select Software "Acrobat Reader [+\$10.00]"	SKIPPED	0.000 s
10	And I click on ADD TO CART Button	SKIPPED	0.000 s
11	Then I should see the message The product has been added to your shopping cart	SKIPPED	0.000 s
	AFTER - com.tricentis.demowebshop.steps.Hooks.tearDown(io.cucumber.java.Scenario)	PASSED	0.142 s
	User should build your own computer and add them to cart successfully		

#	Step / Hook Details	Status	Duration
			

User should build your own computer and add them to cart successfully

<div>FAILED</div> <div>DURATION - 23.092 s</div>		<div></div>	<div>Steps</div> <div>Total - 11</div> <div>Pass - 4</div> <div>Fail - 1</div> <div>Skip - 6</div>	<div></div>
<div>/ 11:49:30.595 pm // 11:49:53.687 pm /</div>				
<div>computer page Test</div>				
<div>@regression @register</div>				

#	Step / Hook Details	Status	Duration
1	Given I am on homepage	PASSED	0.001 s
2	When I click on the computer tab	PASSED	0.432 s
3	And I click on the desktops link	PASSED	0.390 s
4	And I click on the product name Build your own computer	PASSED	0.483 s
5	And I select Processor "2.5 GHz Intel Pentium Dual-Core E2200 [+\$15.00]" org.openqa.selenium.NoSuchElementException: Cannot locate option with text: 2.5 GHz Intel Pentium Dual-Core E2200 [+\$15.00] For documentation on this error, please visit: https://www.selenium.dev/documentation/webdriver/troubleshooting/errors#no-such-element-exception Build info: version: '4.26.0', revision: '8ccf0219d7' System info: os.name: 'Windows 11', os.arch: 'amd64', os.version: '10.0', java.version: '17.0.8' Driver info: driver.version: unknown at org.openqa.selenium.support.ui.Select.selectByVisibleText(Select.java:153) at com.tricentis.demowebshop.utility.Utility.selectByVisibleTextFromDropDown(Utility.java:142) at com.tricentis.demowebshop.pages.BuildYourOwnComputerPage.selectProcessorFromDropDown(BuildYourOwnComputerPage.java:45) at com.tricentis.demowebshop.steps.ComputerSteps.iSelectProcessor(ComputerSteps.java:42) at ?.I select Processor "2.5 GHz Intel Pentium Dual-Core E2200 [+\$15.00]"(file:///C:/Users/pinal/IdeaProjects/demo-webshop-tricentis-sw-6-cucumber-pinal/src/test/resources/features/computer.feature:23) * Not displayable characters are replaced by '?'. 	FAILED	20.121 s
6	And I select RAM "8GB [+\$60.00]"	SKIPPED	0.000 s
7	And I select HDD "320 GB"	SKIPPED	0.000 s
8	And I select OS "Ubuntu"	SKIPPED	0.000 s

#	Step / Hook Details	Status	Duration
9	And I select Software "Total Commander [+\$5.00]"	SKIPPED	0.000 s
10	And I click on ADD TO CART Button	SKIPPED	0.000 s
11	Then I should see the message The product has been added to your shopping cart	SKIPPED	0.000 s
	AFTER - com.tricentis.demowebshop.steps.Hooks.tearDown(io.cucumber.java.Scenario)	PASSED	0.138 s
	User should build your own computer and add them to cart successfully		
	