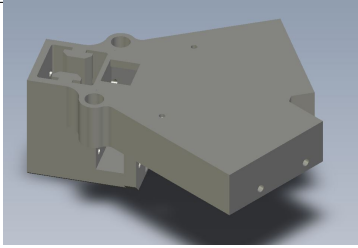









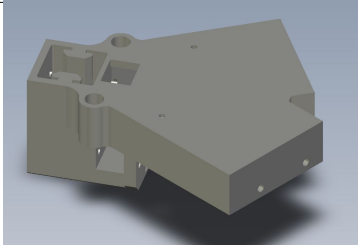











	Repère de plan	Désignation	Nombre
	FAB000001	Socle principal	3
	FAB000003	Bloc jonction supérieur	3
	FAB000004	Bloc chassis supérieur	3
	FAB000007	Chariot porte buse	1
	FAB000008	centreur supérieur	1
	FAB000010	mord accroche courroie	3
	FAB000015	TAQUET SUPT PLATEAU	6
	FAB000016	CHARIOT	6
	FAB000018	SUPPORT FIN DE COURSE	3
	FAB000019	TENDEUR COURROIE	3

	Repère de plan	Désignation	Nombre
	FAB000001	Socle principal	3
	FAB000003	Bloc jonction supérieur	3
	FAB000004	Bloc chassis supérieur	3
	FAB000007	Chariot porte buse	1
	FAB000008	centreur supérieur	1
	FAB000010	mord accroche courroie	3
	FAB000015	TAQUET SUPT PLATEAU	6
	FAB000016	CHARIOT	6
	FAB000018	SUPPORT FIN DE COURSE	3
	FAB000019	TENDEUR COURROIE	3