

PIZZA ANNUAL REPORT



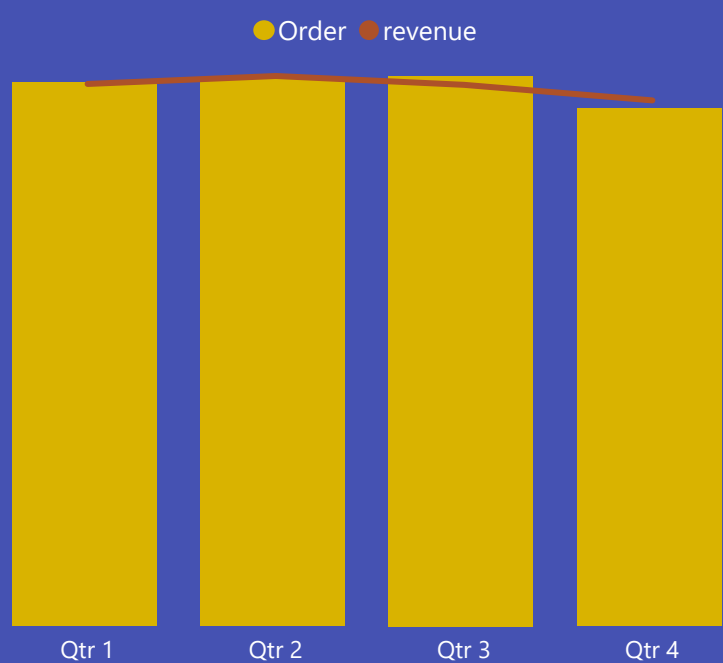
This Report Summarises the orders placed at Restaurant and how Revenue affects the trend and times at which order is happening.

Total Orders	Total Revenue	Time At Maximum Order	Total Orders At Peak Time	Average Order Value	Total Quantity Sold	Order Per Quarter	Order Per Month	Order Per Days
21,350	\$817,860	12PM	2,520	38	49574	5,338	1,779	60

How Revenue and Order affects At Quartly,Monthly and Daily Basis

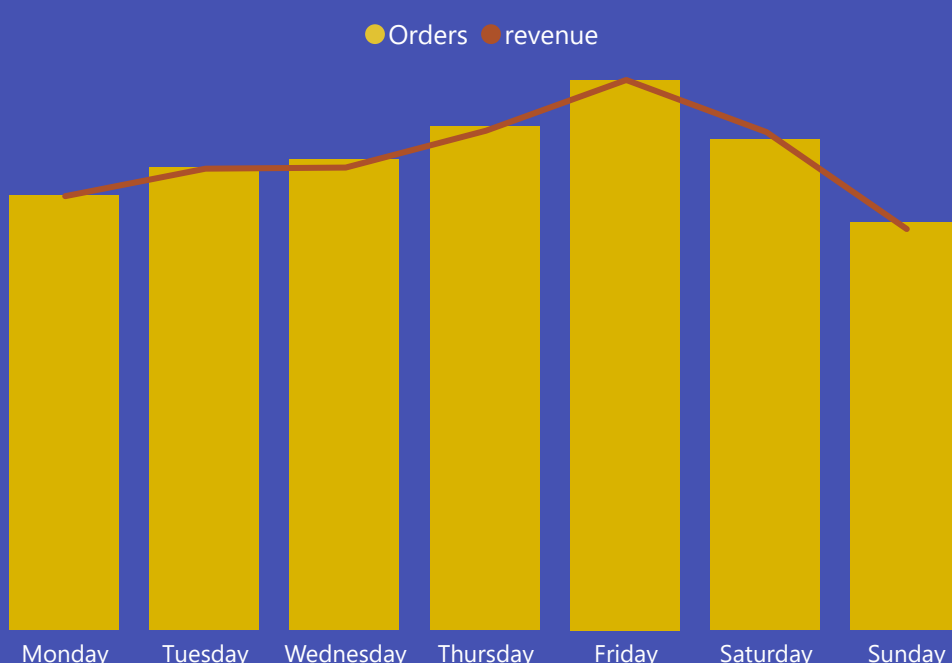
Orders are Increasing at quarter 3 and revenue is decreasing. Highest Raevenue is at quarter 2 and lowest is at quarter 4 . Highest Order is at quarter 3 and lowest orders is at quarter 4.

Quarterly Basis



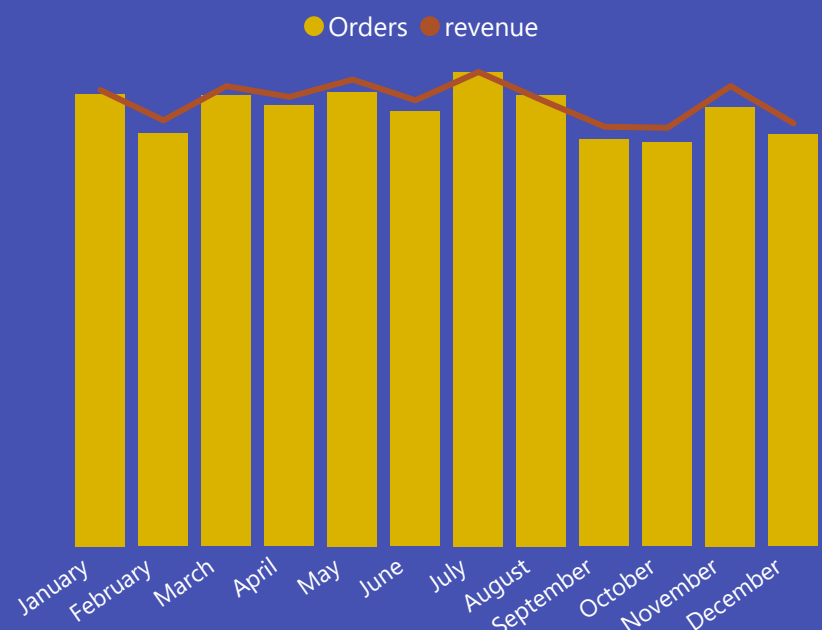
Revenue and Order is high at Friday where as Orders is less at sunday .3538 Pizzas sold at Friday getting revenue of 136K .

Day Basis



Highest Order and Revenue is at July where as Lowest Revenue and Order is at October. .Total Revenue at November is higher with respect to orders. Where as Revenue is less in August,,September and November..


Monthly Basis



Orders Time

Peak Orders

- Peak Orders
- Average Orders
- Minimum Orders



Average time for order

22

Average 20 Minutes taken for an order to Be booked

Average Order In Hour

2

Peak Orders is at 12 pm to 1 pm with thursday and firday is having the maximum orders where as morning and closing time will ve having the lowest orders. Friday is having the most number of orders may be because of next two days will be weekends.

Orders Having highest Sales

11977

4

18876

4

35497

4

Orders Having highest Sales

3448

35.95

Orders Having highest Sales

35497

\$83.00


Orders By Size



Order At Day

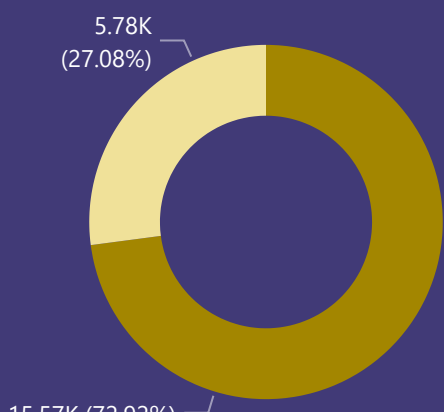


Order By Category



Orders During Weekdays and Weekends

Weekday Weekend



Average Order in Weekend

255

Average Order in Weekdays

116

Highest Revenue Pizza

The Thai Chicken Pizza

Lowest Priced Pizza

The Pepperoni Pizza

Highest Priced Pizza

The Greek Pizza

Lowest Revenue Pizza

The Brie Carre Pizza

Highest Ordered Pizza

The Classic Deluxe Pizza

Top 5 Orders By City

name	quantity
The Classic Deluxe Pizza	2453
The Barbecue Chicken Pizza	2432
The Hawaiian Pizza	2422
The Pepperoni Pizza	2418
The Thai Chicken Pizza	2371

Lowest Priced Pizza

The Brie Carre Pizza

Bottom 5 Orders By City

name	quantity
The Brie Carre Pizza	490
The Calabrese Pizza	937
The Mediterranean Pizza	934
The Soppressata Pizza	961
The Spinach Supreme Pizza	950

Top 5 Orders By Revenue

name	revenue
The Thai Chicken Pizza	\$43,434.25
The Barbecue Chicken Pizza	\$42,768.00
The California Chicken Pizza	\$41,409.50
The Classic Deluxe Pizza	\$38,180.50
The Spicy Italian Pizza	\$34,831.25

Bottom5 Orders By Revenue

name	revenue
The Spinach Pesto Pizza	\$15,596.00
The Mediterranean Pizza	\$15,360.50
The Spinach Supreme Pizza	\$15,277.75
The Green Garden Pizza	\$13,955.75
The Brie Carre Pizza	\$11,588.50