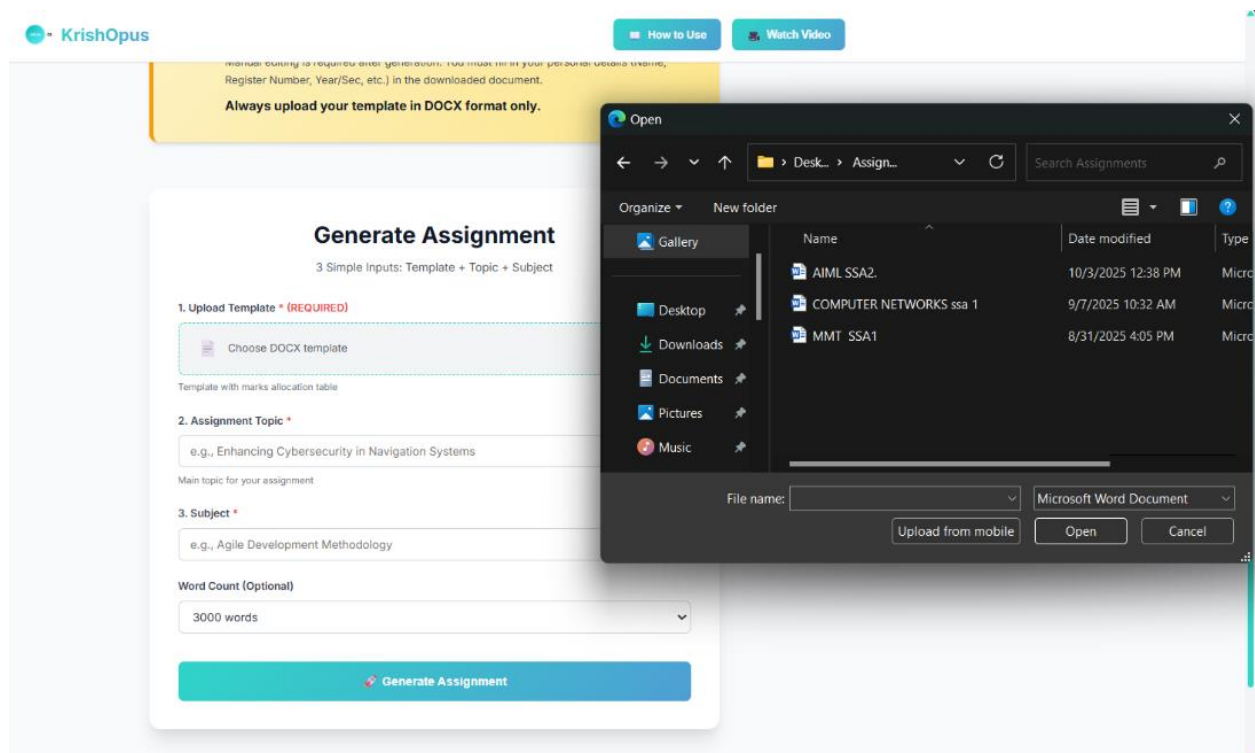


# Welcome To Krish Opus - Your Quick AI Assignment Generator

HERE ARE THE GUIDELINES YOU HAVE TO FOLLOW TO MAKE YOUR PERFECT ASSIGNMENT

- ★ Upload your template document that has been shared with you in a document format only ( .docx ).




- ★ Fill up your assignment topic and drop in the subject, in which, the topic was given to you. ( Short forms of subject can also be provided ).

## Generate Assignment

3 Simple Inputs: Template + Topic + Subject

- Upload Template \* (REQUIRED)**

 Choose DOCX template

✓ **AIML SSA2..docx (212.5 KB)**  
Template with marks allocation table
- Assignment Topic \***


AI in Health Care

Main topic for your assignment
- Subject \***

AIML

**Word Count (Optional)**

3000 words ▼

 **Generate Assignment**

- ★ Choose the word limit for your assignment and click on generate assignment button and the Magic starts.

- ★ Default word Limit: 3000 Words

**Word Count (Optional)**

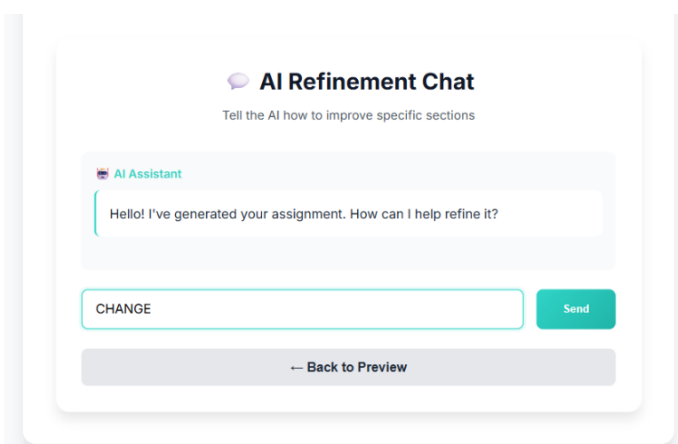
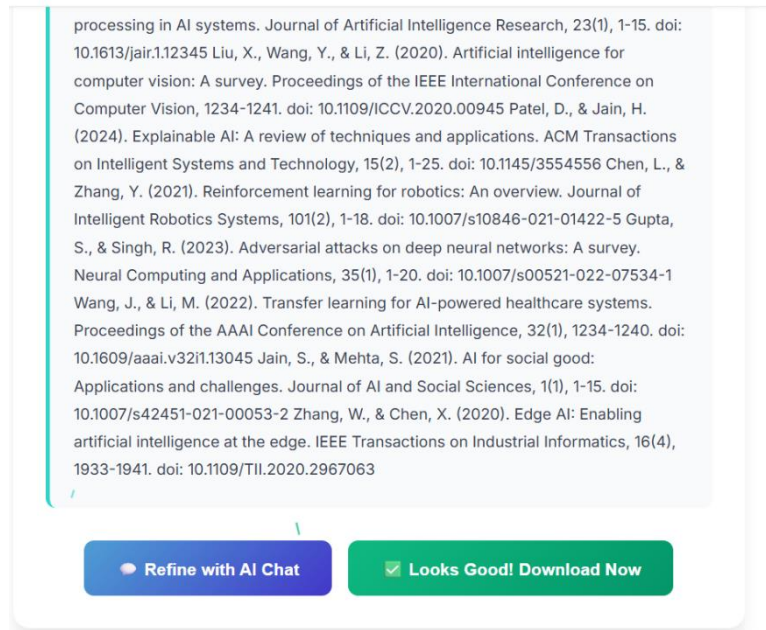
3000 words ▼

3000 words

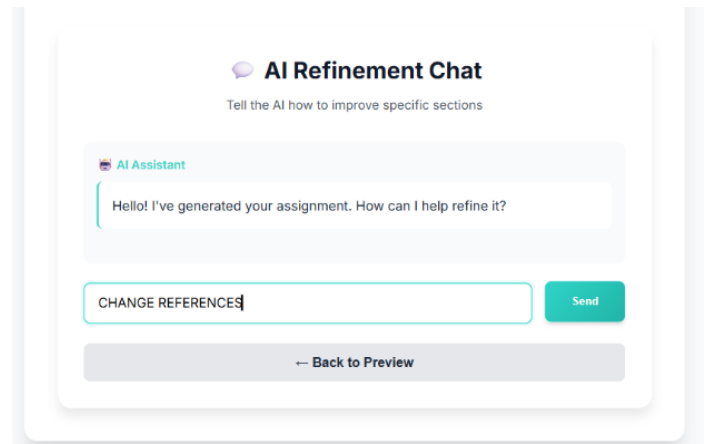
4000 words

5000 words

- ★ You can review your assignment, once after the assignment content has been generated. You can refine the content with chatting with the Krish Opus AI and use the **CHANGE** command to change the particular section of what you want to change.



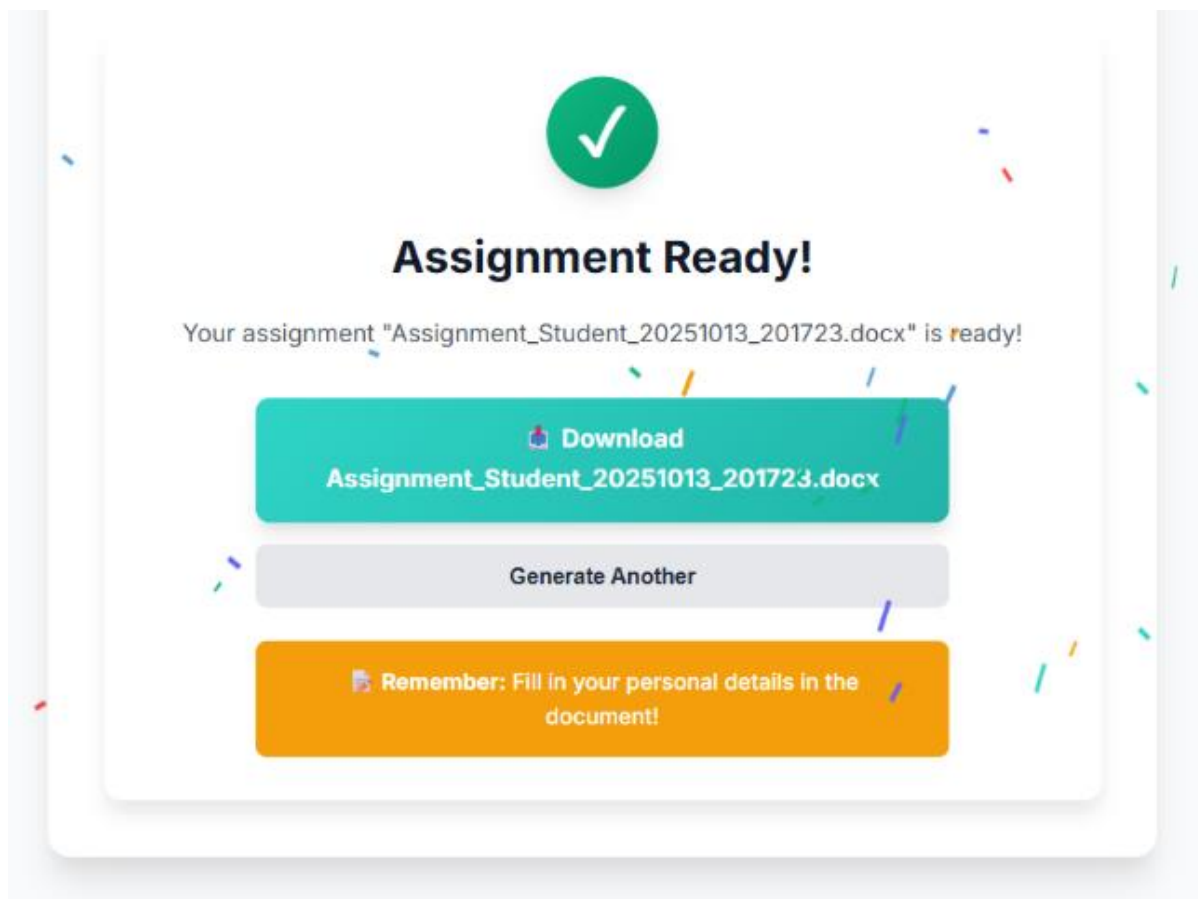
**CHANGE** <Your Topic Prompt>



**EXAMPLE**

**NOTE:** Change refinement will add extra content and if you want to shrink the content for an particular topic, use **CHANGE** command with your word limit. If you want your whole assignment to be reparsed, click generate assignment again.

- ★ Download your assignment and then your assignment is downloaded in the word document format (.docx).
- ★ Make sure to fill your details and align correctly your document before submitting it.



Thank You For Using Krish Opus