

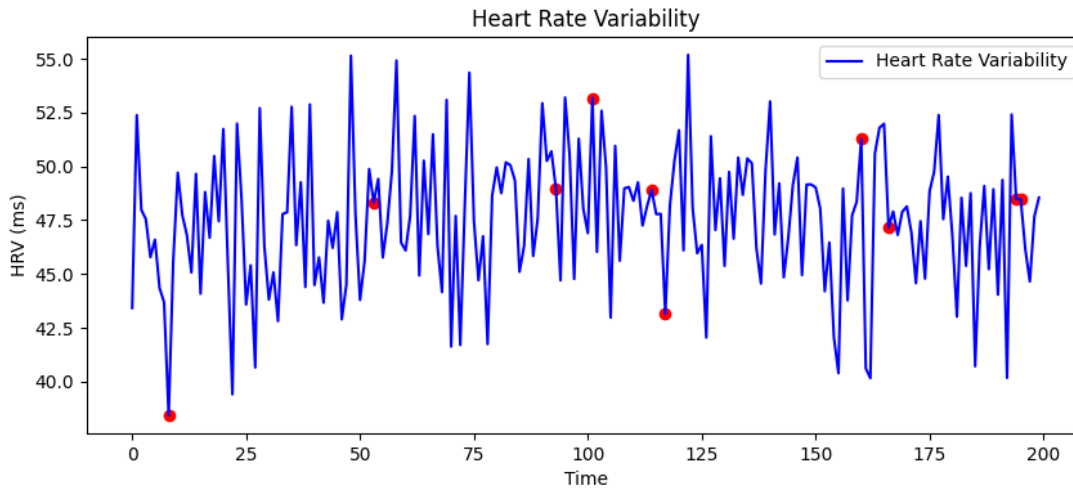
CardioLink Anomaly Detection Report

Normal ECG

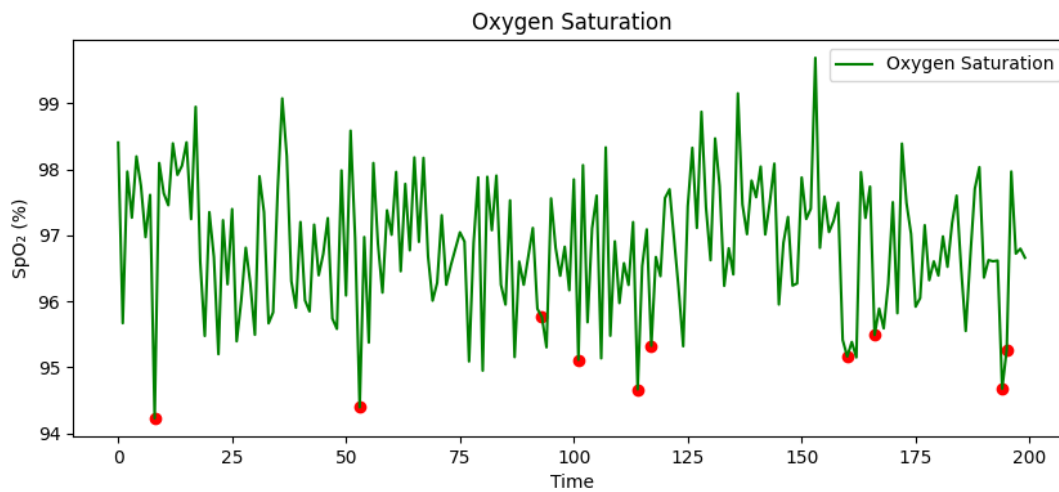
Predicted Class: 9

Confidence Score: 1.00

Heart Rate Variability

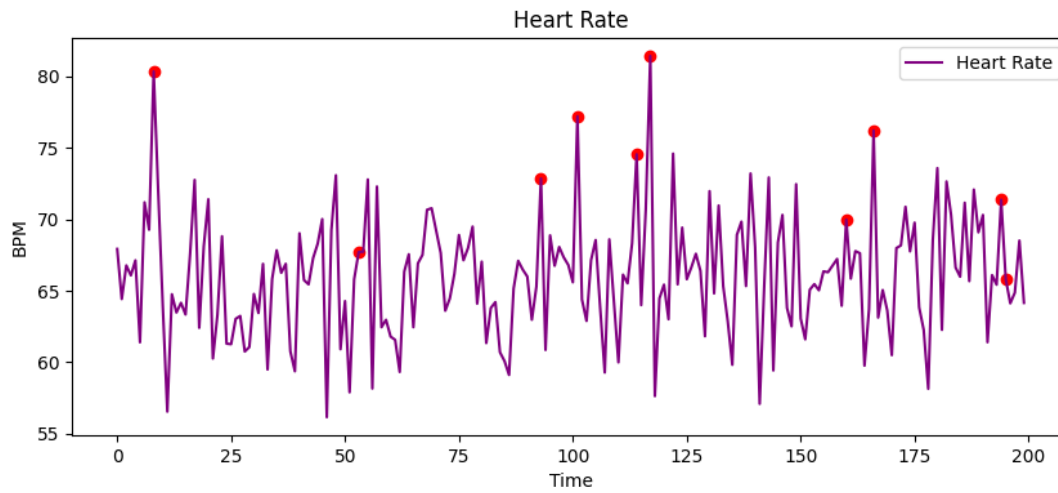


Oxygen Saturation



Heart Rate

CardioLink Anomaly Detection Report



Sample Data Summary (First 10 Values)

Index	HRV	SpO2	BPM
0	43.42	98.40	67.93
1	52.38	95.67	64.42
2	47.98	97.96	66.78
3	47.55	97.27	66.08
4	45.78	98.19	67.13
5	46.60	97.74	61.40
6	44.36	96.97	71.19
7	43.68	97.61	69.27
8	38.44	94.22	80.34
9	45.59	98.09	71.94