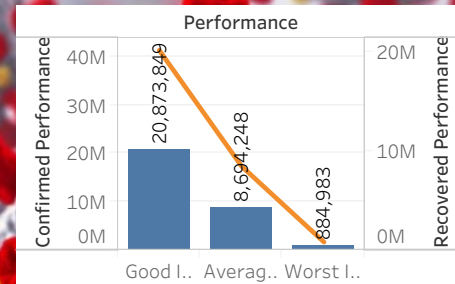
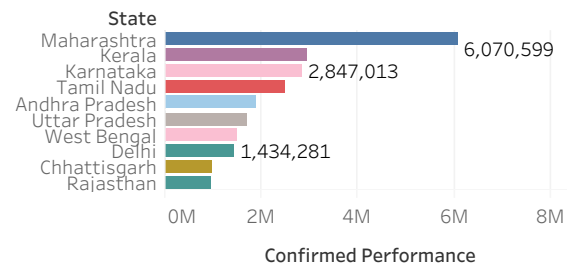
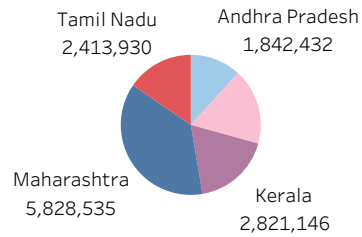


COVID PERFORMANCE ANALYSIS



State	State Code	Confirmed Performance	Deceased Performance	Recovered Performance
Andaman and Nicobar Isla..	AN	7,465	128	7,299
Andhra Pradesh	AP	1,893,354	12,744	1,842,432
Arunachal Pradesh	AR	35,858	172	32,923
Assam	AS	508,382	4,544	477,510
Bihar	BR	722,101	9,592	710,793
Chandigarh	CH	61,687	808	60,730
Chhattisgarh	CT	994,890	13,445	975,658
Dadra and Nagar Haveli a..	DN	10,424	4	10,403
Delhi	DL	1,434,281	24,981	1,407,943
Goa	GA	166,920	3,060	161,582
Gujarat	GI	1,434,281	1,434,281	1,434,281