

HR ANALYTICS DASHBOARD

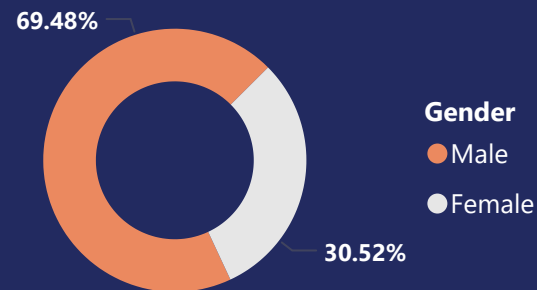
2016

2017

2018

2019

Gender Diversity



344

Head Count

2M

Sum of Salary

37

Avg of Age

8

Avg Experience

7K

Avg Salary

20K

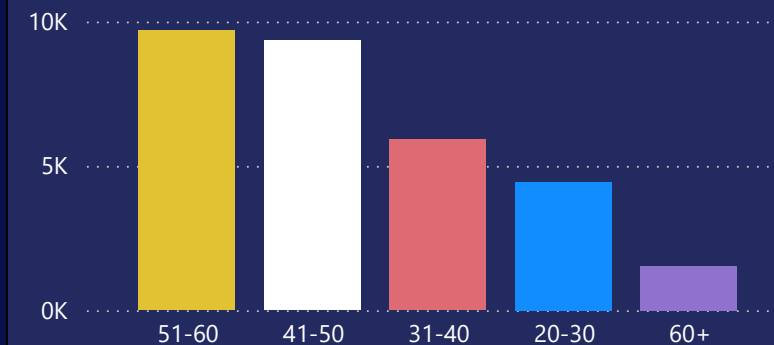
Max Salary

Salary by Department and Gender

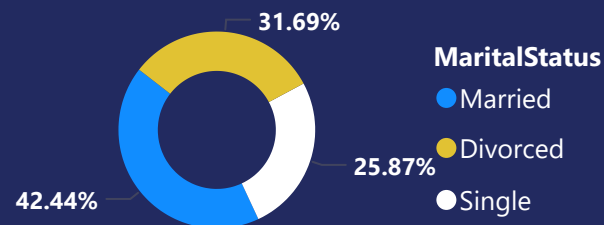
Gender ● Female ● Male



Average Salary by Age group



Strength by MaritalStatus

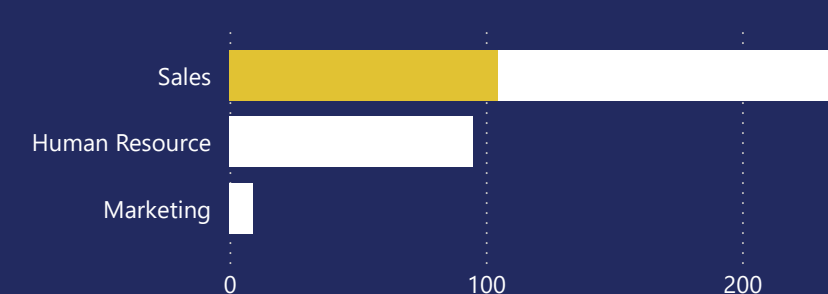


Strength by Employee Type



Head Count by Department and Gender

Gender ● Female ● Male



Head Count by Age group

