

Credit Card Transaction Report

Revenue

55M

Interest_Earned

8M

Trans_Vol

656K

Trans_Amt

45M

Card Category

Blue

Platinum

Gold

Silver

Quarterly

Qtr 1

Qtr 2

Qtr 3

Qtr 4

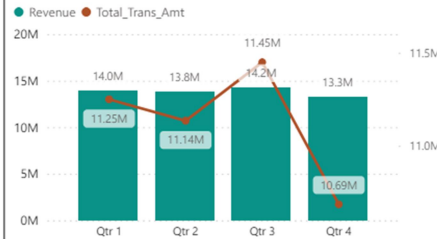
Filter by chip

All

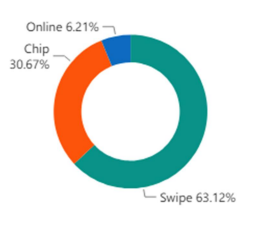
Filter by Month

All

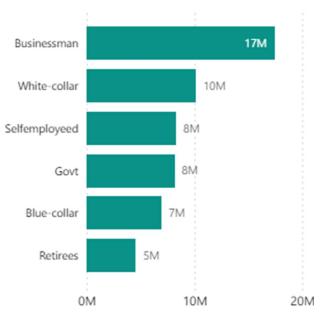
Revenue and Total_Trans_Amt by Quarter



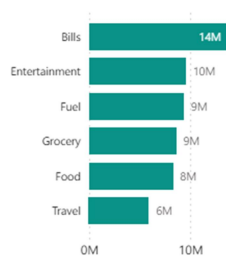
Revenue by Use Chip



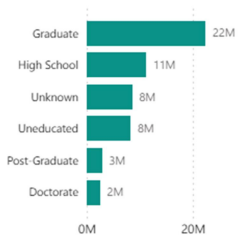
Revenue by Customer_Job



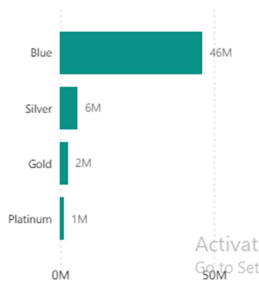
Revenue by Exp Type



Revenue by Education_Level



Revenue by Card_Category



Credit Card Customer Report

Revenue

55M

Interest Earn

8M

WOW%

-12.8%

Income

576M

CSS

3

Customers

10K

Card Category

Blue

Platinum

Gold

Silver

Quarterly

Qtr 1

Qtr 2

Qtr 3

Qtr 4

Filter by chip

All

Filter by Gender

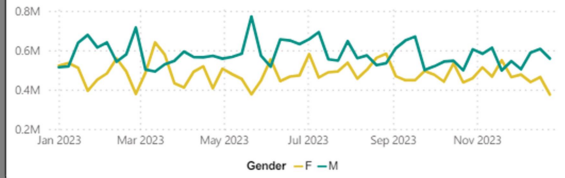
M

F

Trend by Customer Job

Customer_Job	Revenue	Interest Earn	Income
Businessman	1,73,87,832.31	25,39,390.31	186959919
White-collar	1,01,14,655.93	14,41,073.93	103930055
Govt	81,11,701.37	11,60,016.37	88773989
Selfemployed	82,61,757.81	11,19,741.81	75313288
Total	5,53,15,410.23	78,43,382.23	575914439

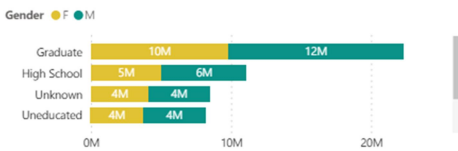
Revenue by Week



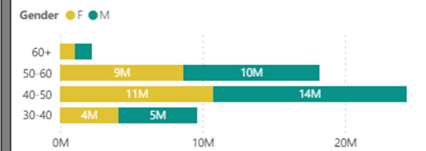
Filter by Month

- ☐ January
- ☐ February
- ☐ March
- ☐ April
- ☐ May
- ☐ June
- ☐ July

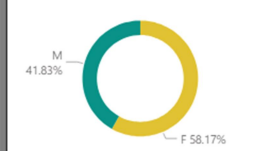
Revenue by Education_Level and Gender



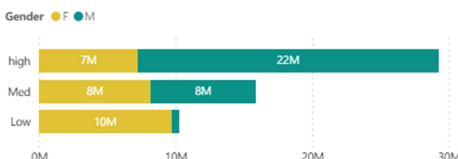
Revenue by Age group



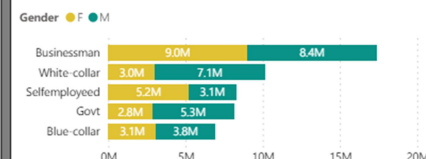
Personal Loan by Gender



Revenue by Age Group



Revenue by Customer_Job and Gender



Top 5 State by Rev

