



PIZZA SALES REPORT

JAN /15 - DEC /15

Pizza Category

All

01-01-2015

31-12-2015



Home



Best Worst Sellers



BUSIEST DAYS & TIMES

DAYS

Orders are **highest** on weekends, **Friday/Saturday** evenings.

MONTHLY

There are **maximum** orders from month of **July** and **January**.

SALES PERFORMANCE

CATEGORY

Classic Category Contributes to maximum sales & total orders.

SIZE

Large size pizzas contributes to **maximum** sales.



817.86K

Total Revenue



38.31

Avg Orders Value



49574

Total Pizzas Sold



21350

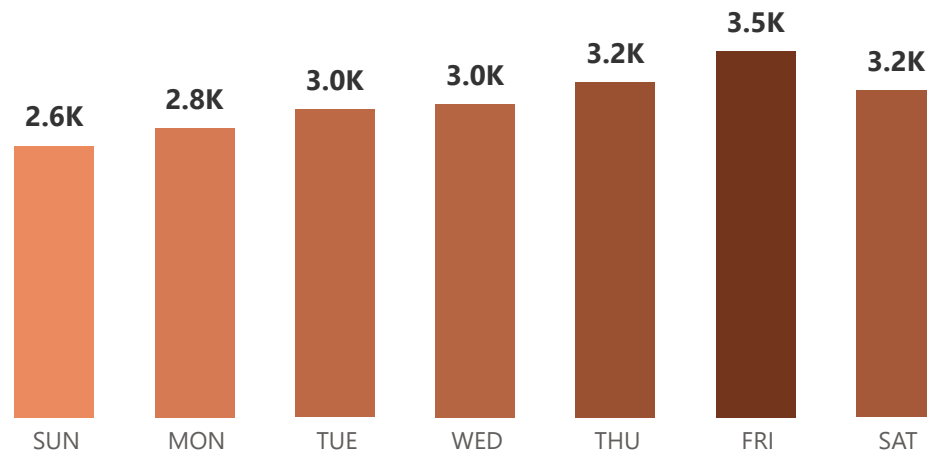
Total Orders



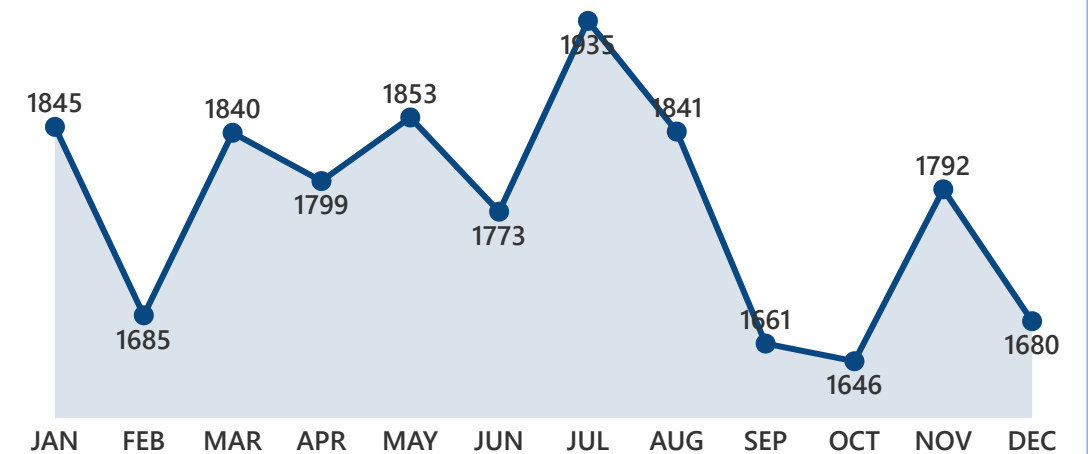
2.32

Avg Pizza Per Orders

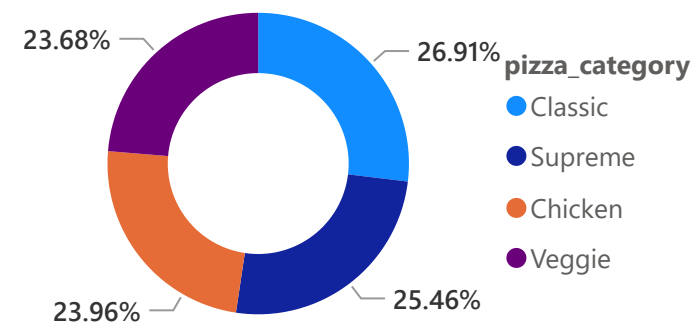
Daily Trend for Total Orders



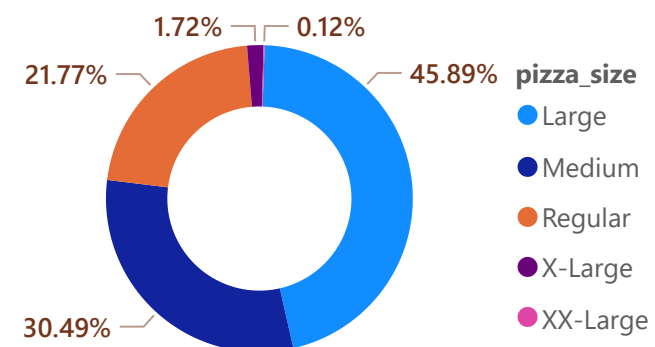
Monthly Trend for Orders



% of Sales by Pizza Category



% of Sales by Pizza Size



Total Pizzas Sold by Pizza Category

