

AMC

All

Category

All

Sub Category

All

SIP

All

LumpSum

All

Risk Level

☐ High

☐ Low

☐ Moderate

☐ Moderately High

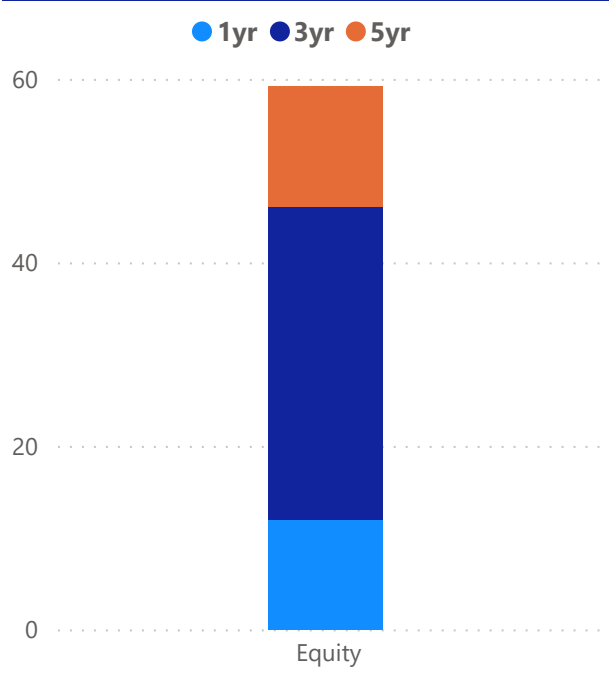
Fund Size

☐ Upto 10000Cr

☐ Upto 1000Cr

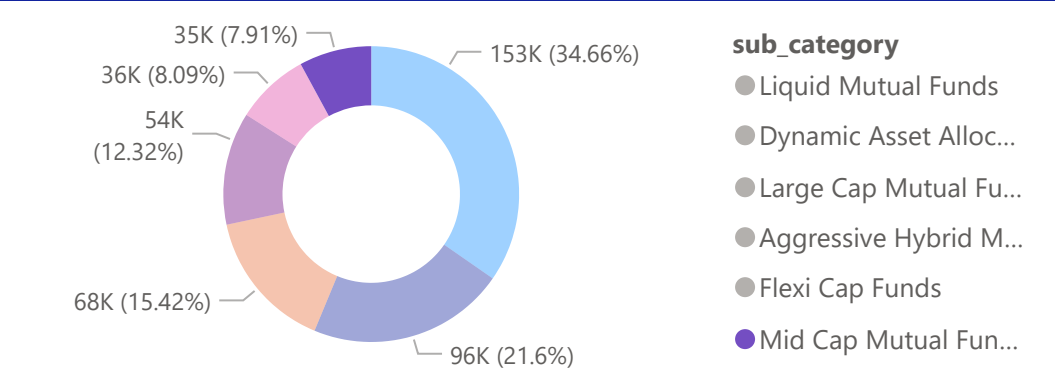
☐ Upto 2000Cr

Returns in Yr Vs Category



scheme_name	category	Risk Level	Rating	MaxReturn	Expense_ratio	Fund_size_cr	Fund_age_yr	Min_lumpsum	Min_sip
HDFC Mid-Cap Opportunities Fund	Equity	Very High	3.00	34.20	0.95	35009.00	10.00	100.00	100

Funds in Sub Category



1Yr3 Yr5 Yr

11.9034.2013.10

Max Returns from 1,3,5 Yr

34.20

Alpha (Exp Returns)	Beta (Risk)	Sortino	Sharpe	SD
2.45	0.93	3.64	1.77	16.86
Fund_manager	Fund_age_yr	Expense_ratio		
Chirag Setalvad	10.00	0.95		

Chennai Super Kings

Delhi Capitals

Gujarat Titans

Kolkata Knight Riders

Lucknow Super Giants

Mumbai Indians

Punjab Kings

Rajasthan Royals

Royal Challengers Bangalore

Sunrisers Hyderabad

Total Runs

2529

Wickets

93

Sixes

118

Fours

198

Boundary runs

1500

Boundary Percentage

61.6%

Total Balls

1,724

PP Runs

678

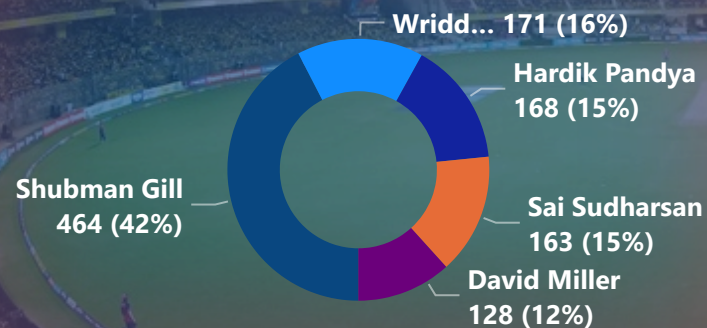
Dot Balls

544

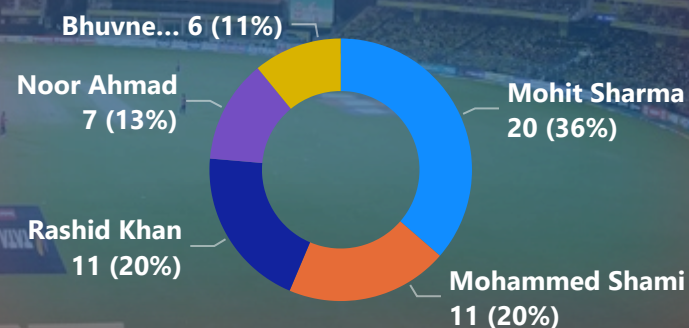
RR per Over

8.80

Top Scorer



Top Wicket Takers



EXTRAS

No Balls

7

Leg Bye

21

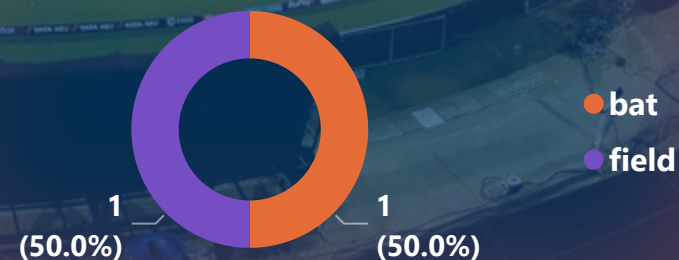
Wides

59

man_of_match



Matches won by Toss decision



1

74