

# E-PENSION

**COURSE NAME**=E-GOVERNANCE

**FACULTY** =JAGADEESH G

**SLOT** =G2

**GROUP DETAILS**

❖KRISHNA SAI-21MIS0109

❖ROHIT KUMAR REDDY-21MIS0221

# ABSTRACT

- E-Pension is an initiative of directorate of pension, provident fund and group insurance. E-pension system which allows filling up of pension forms, checking, verification and payment using an online system. The aim of e-pension is to minimize the processing time and manual system. This web-based pension fund management system can make pension process efficiently. The portal is designed to minimize the physical movement of voluminous papers related with pension cases & also to minimize the time consumed.

- INTRODUCTION

Pension fund is any plan, fund, or scheme which provides retirement income. The web-based pension management system will increase the efficiency of PFAs in responding to the needs of their clients in time and also increase communication flow between both parties. This work focus on designing a web-based pension fund management application to replace the manual system, thus getting rid of the hurdles involved in the traditional pension management process.

- AIM

“e-Pension” portal is an employee-centric workflow based strategic administrative reform initiative of Directorate of Pension, Provident Fund and Group Insurance, Finance Department, Govt. of West Bengal to provide end-to-end solution to matters related with settlement of Pension and other retirement benefits to the employees of Institution receiving Grants from the State Government

# OBJECTIVE

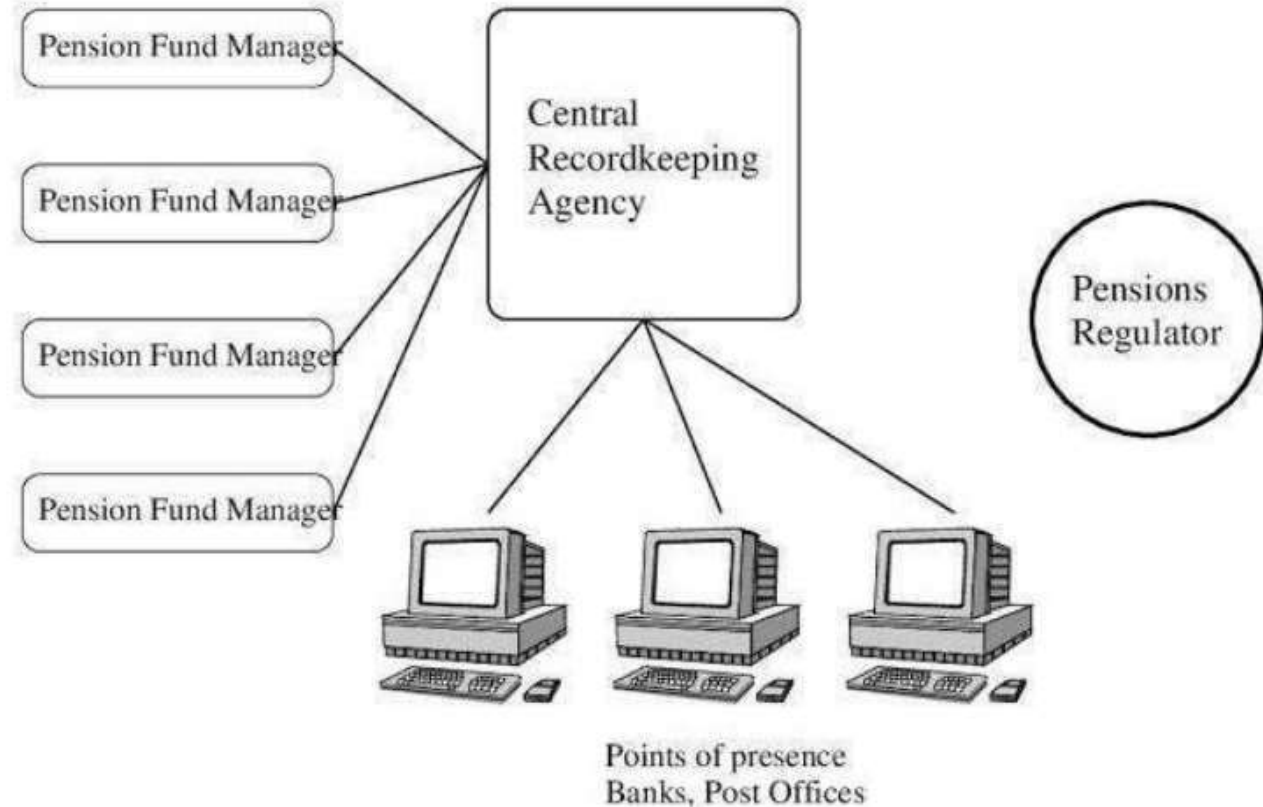
This project covers all the stakeholders from Applicant to Pension Disbursement Officer under single portal leveraging the benefits of Information & Communication Technologies (ICT). The project is aimed to bring a positive deviation from the present system based on physical records and manual procedures by minimizing the physical movement of files & papers and the expediting the processing, approvals and communication.

The main objectives are:

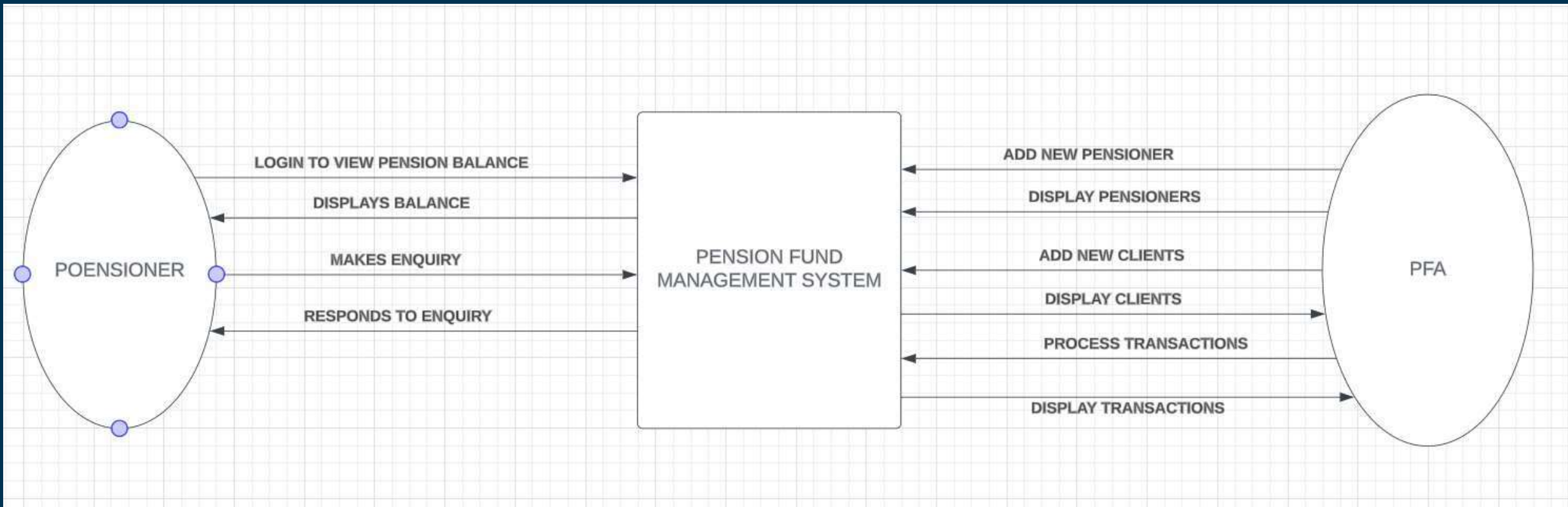
1. To minimize the time required for fund transaction.
2. To improve transparency regarding pension funds.
3. To track employee/pensioner information and accounts.
4. To manage funds and investments.
5. To maintain a good management practice
6. To improve security.
7. Provide easy access to the scheme introduced.
8. To increase reliability and eliminate errors.

# Architecture and Design Aspects:

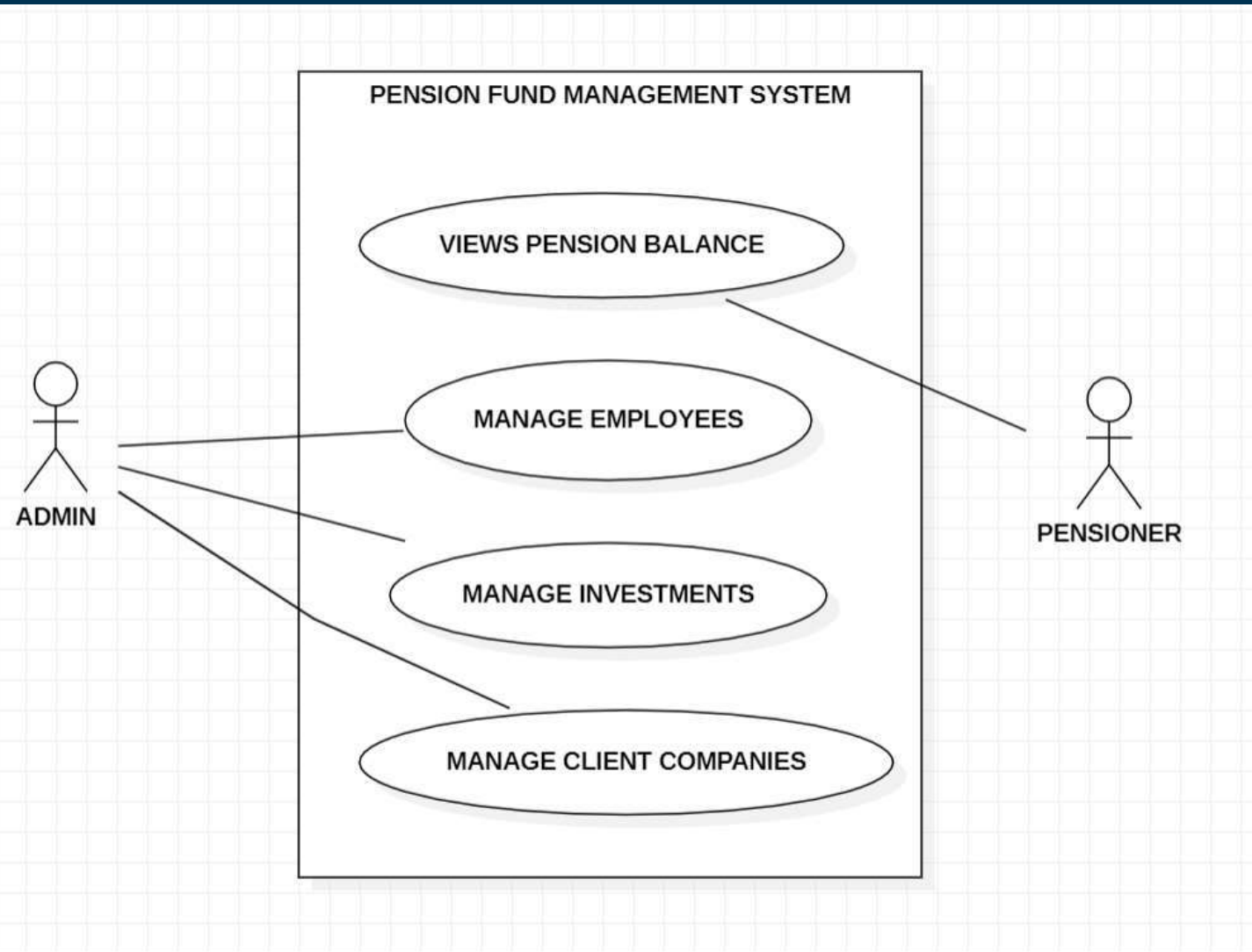
This is the architecture diagram of our system that is used to abstract the overall outline of the software system and the relationships, constraints, and boundaries between components. It is an important tool as it provides an overall view of the physical deployment of the software system and its evolution roadmap



# ER DIAGRAM OF THE PROPOSED SYSTEM



# USE CASE DIAGRAM





# TECHNOLOGY USED

## Software Resources:

- HTML Interface
- Operating System

## Hardware Resources:

- Personal computer
- Viable data connection
- Good Processor

## Block Chain Technology:

- Block chain is a revolutionary computer-based record-keeping technology that functions as digital ledger, comes at a crucial time and may represent the savior of pensions everywhere.
- Block chain technology can reduce the complicated layers of pension management and give pensioners more control over their money.
- Block chain technology provides greater transparency for and gets rid of exclusive intermediaries in the pension-managing process.
- A block chain is essentially a digital ledger of transactions that is duplicated and distributed across the entire network of computer systems on the block chain.



BLOCKCHAIN  
TECHNOLOGY

# Standards Used:

## STEP-1:

### Content security policy:

- ✓ Content security policy is an emerging browser standard. The idea is to create a standardized framework to provide browser-based protection will stop XSS, with less developer involvement.
- ✓ In order for content security policy to be effective, all JavaScript that's Embedded in HTML needs to be removed and developed in separate external JavaScript file.
- ✓ From this point, if a content security policy aware browser detects JavaScript Embedded in a HTML document- for example a hacker tries to insert it- the Action is rejected. This really locks down the browser, preventing many forms of XSS attacks.



## STEP-2:

- ✓ Requires less code, downloads faster.
- ✓ May render faster in browser.
- ✓ Can eliminate some JavaScript, effects may execute faster.
- ✓ Simplifies updates and maintenance of site content and code.
- ✓ Adapts more easily for display on mobile devices and other display sizes and for Print.
- ✓ Generally, HTML with CSS offers a streamlined alternative to older; code heavy Methods of implementing web designs. In general a site employing CSS

# OPEN STANDARDS

- ISO/IEC 18039:2019

It defines the scope and key concepts of mixed and augmented reality

- ISO 9001-2015

Ensure that customers get consistent, good quality products and services

- ISO/IEC 27001

It is an international standard on how to manage information security

- ISO/IEC 27032

This standard address on preservation of confidentiality, integrity and availability of information in blockchain technology

# IMPLEMENTATION

# REGISTRATION PAGE:

**REGISTRATIONFORM**

Name : KRISHNA SAI

Date of birth : 07/10/2004

Address : No-5, West st, Vellore

Mobile No : 6281465598

Email Address : krishnasai7614@gmail.com

Password : .....

Conform Password : .....

PAN Number : ABCDE1234A

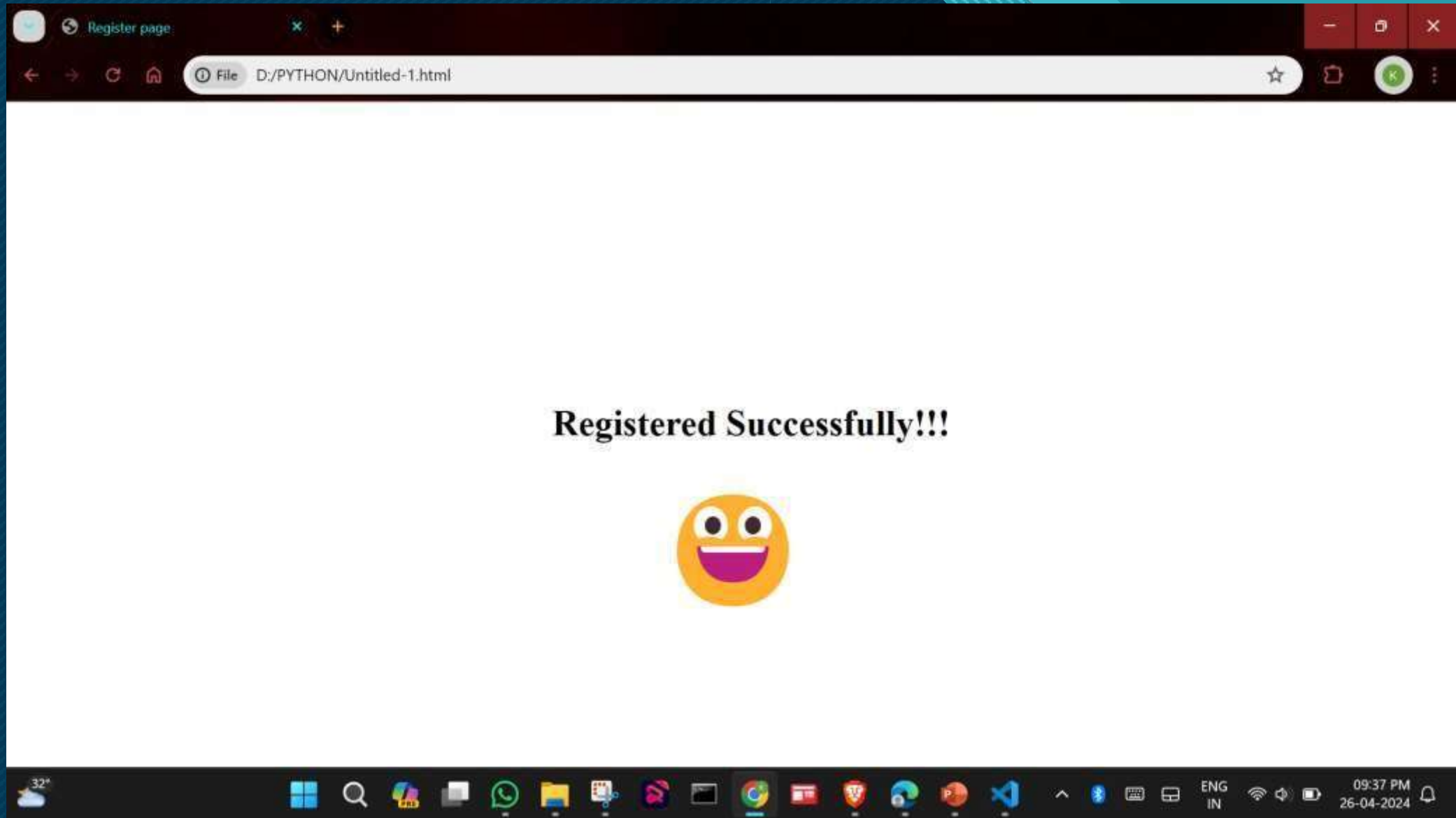
Select Your Gender : ☒ Male ☐ Female

Comments : e-PENSION REGISTRATION

Register Reset



# CONFIRMATION PAGE:





# LOGIN PAGE:

File D:/PYTHON/Untitled-1.html

## Login Page

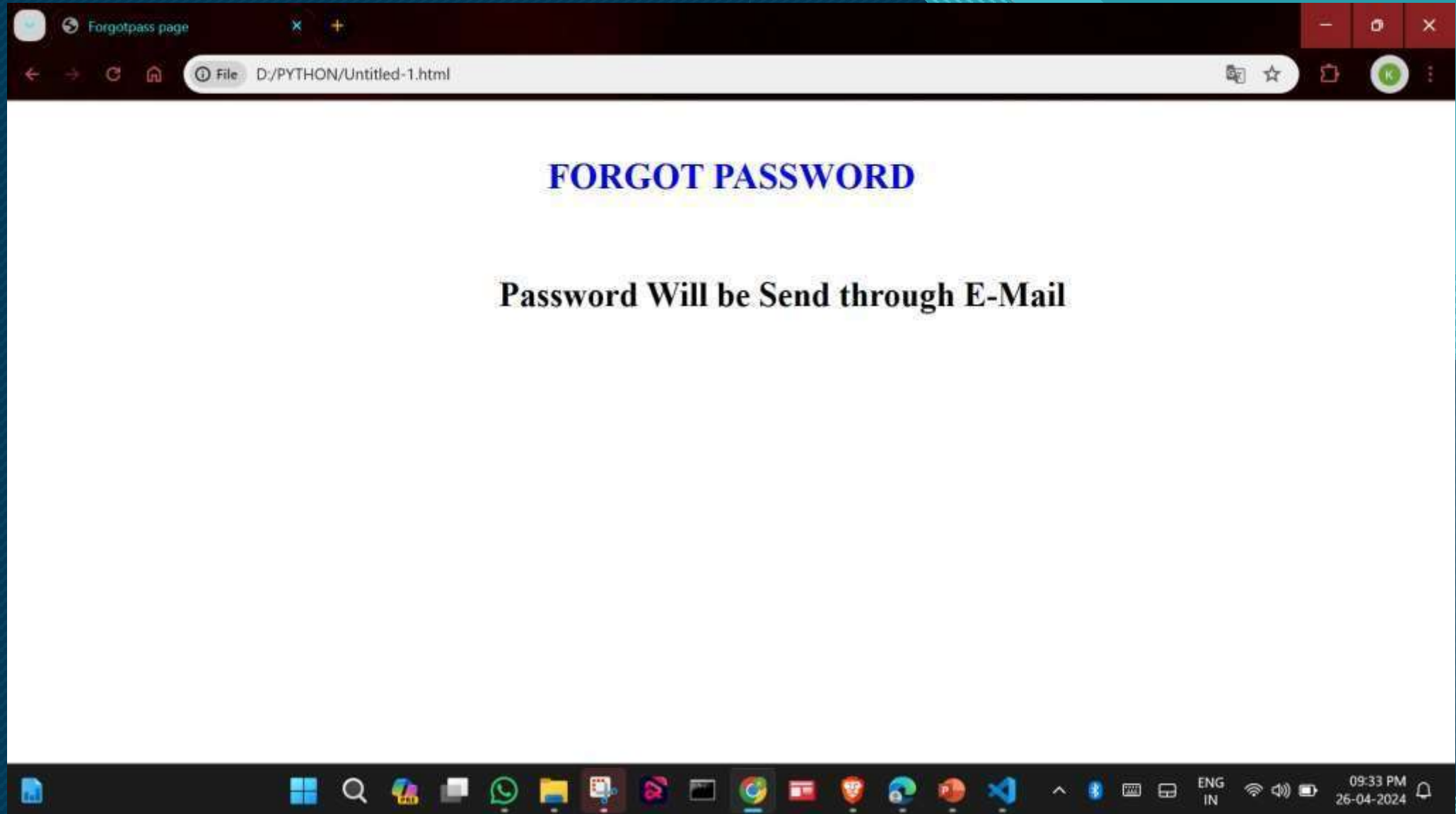
Name : KRISHNA SAI

Password : .....

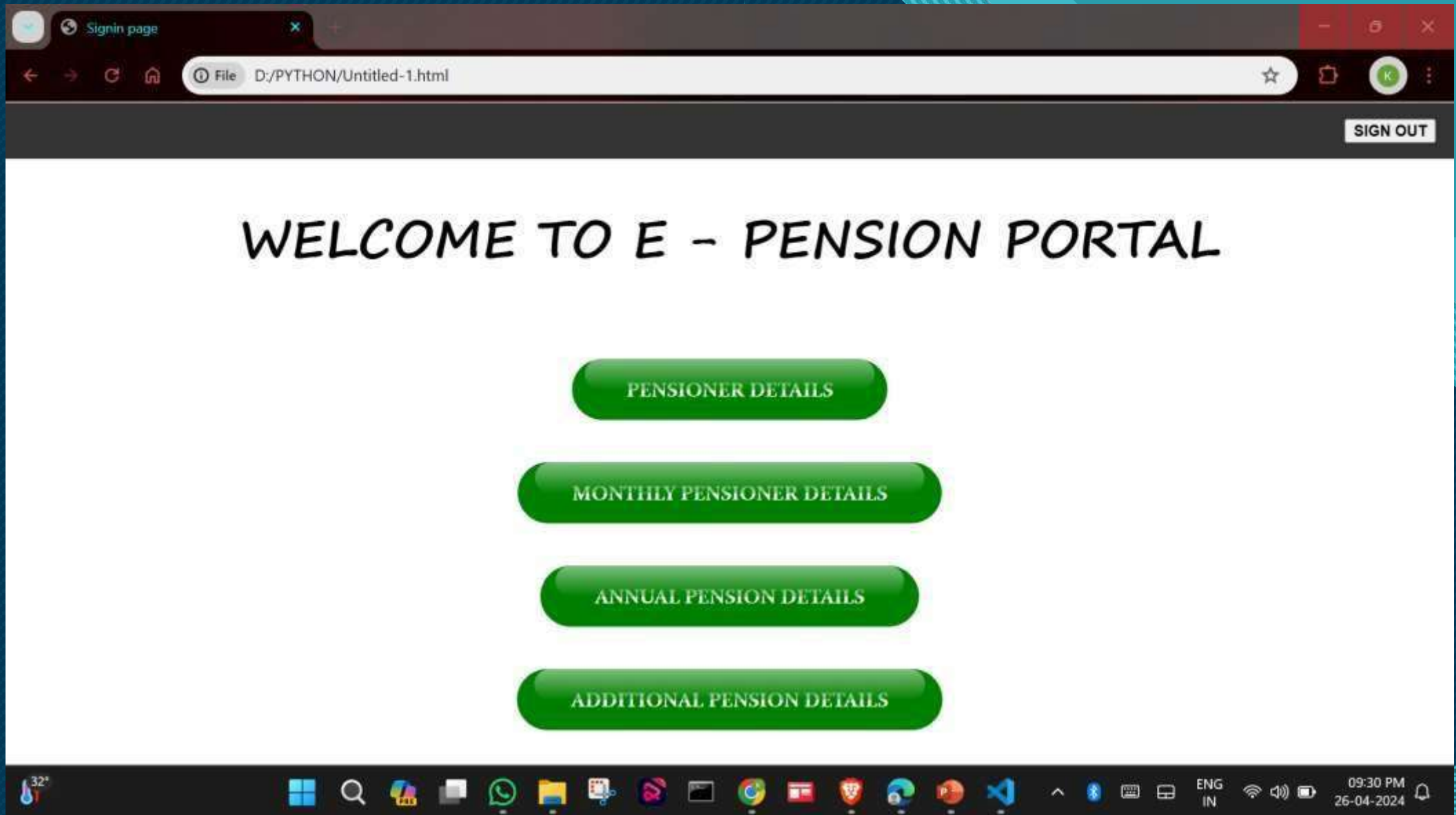
[SIGN-IN](#) [CANCEL](#)

[Forgot Password?](#)

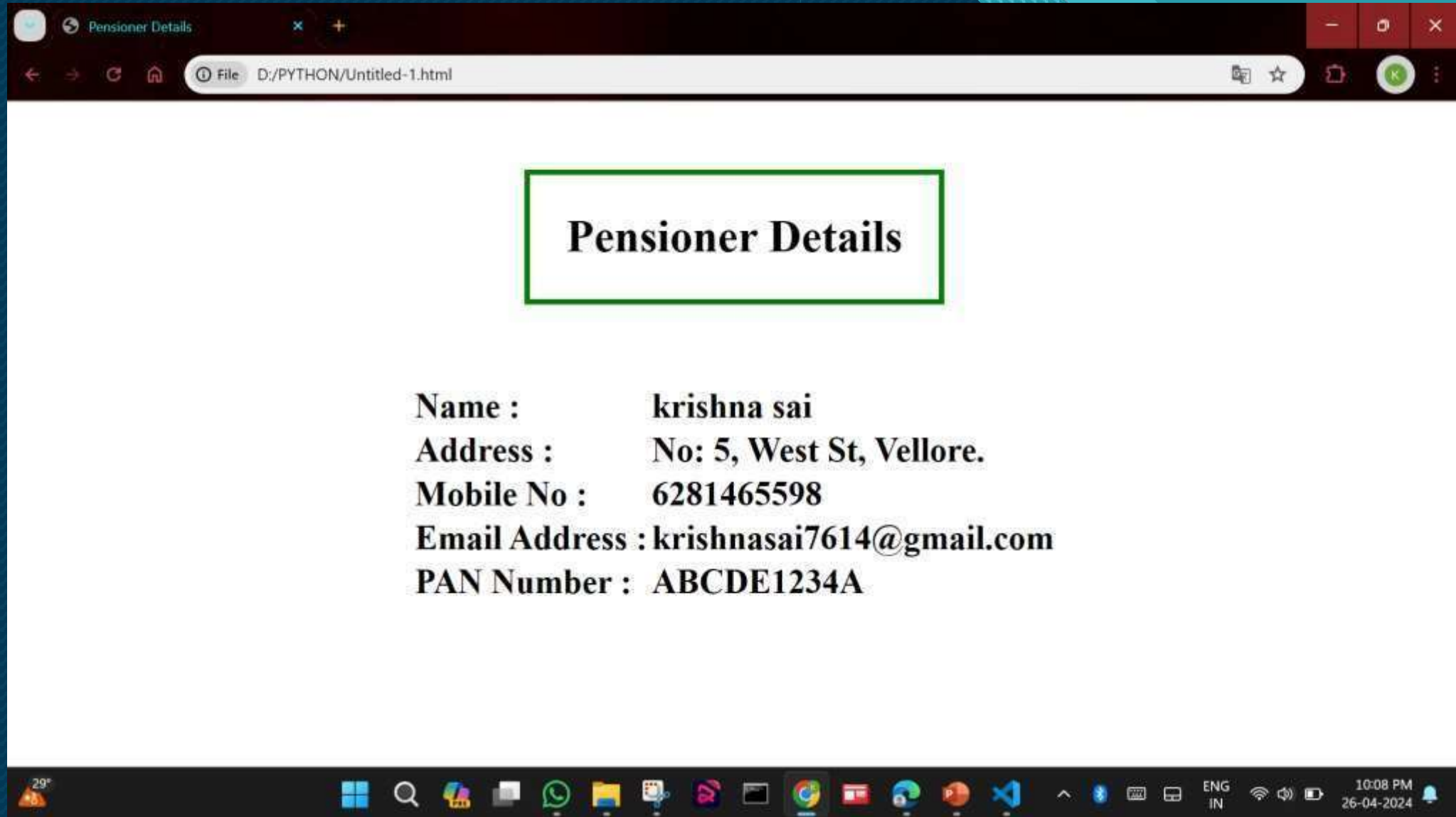
# FORGOT PASSWORD:



# SIGN IN :



# PENSIONER'S DETAILS:

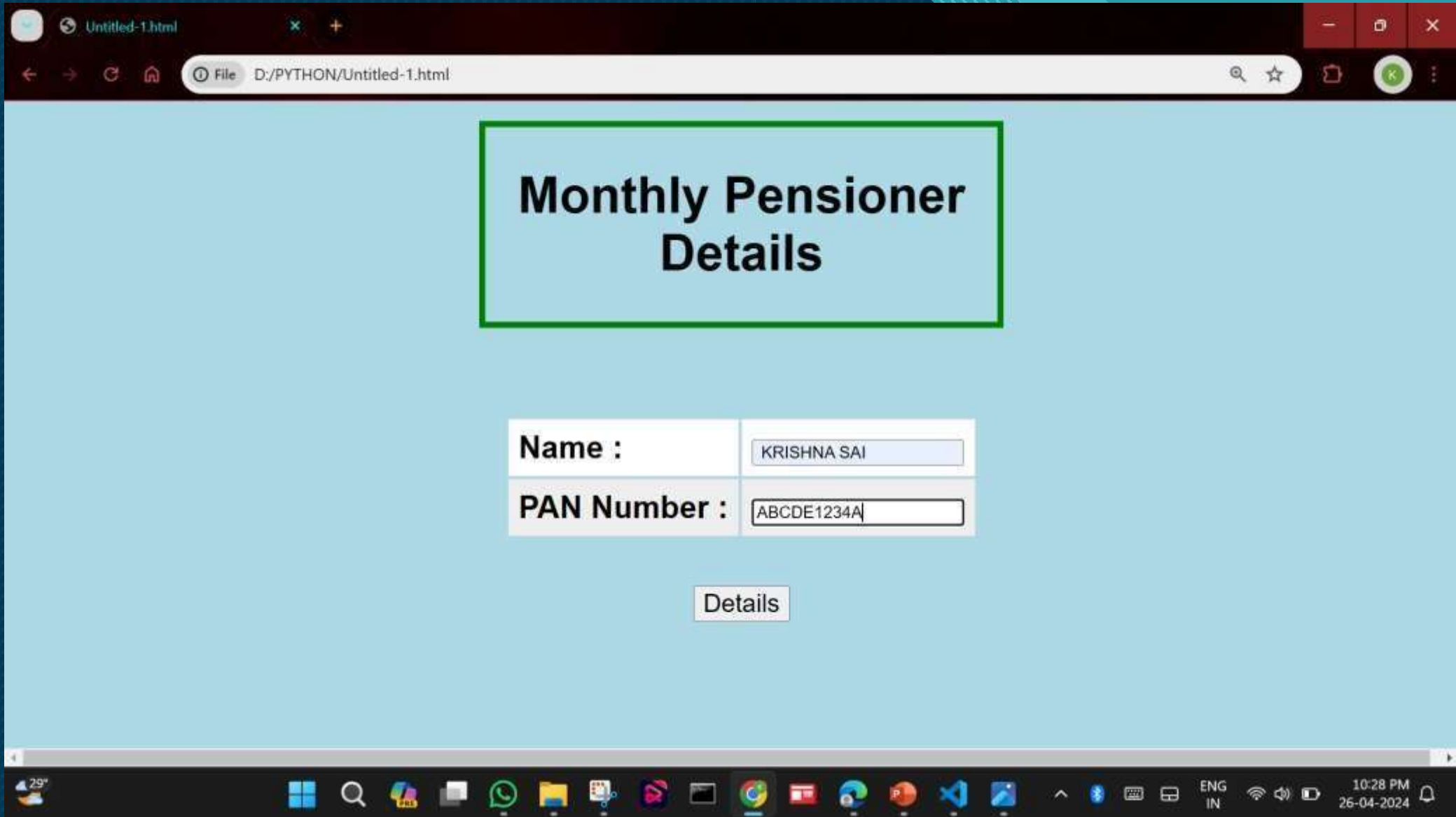


The screenshot shows a web browser window with the title "Pensioner Details". The address bar shows the file path "D:/PYTHON/Untitled-1.html". The main content area displays the title "Pensioner Details" in a green-bordered box. Below this, the following details are listed:

**Name :** krishna sai  
**Address :** No: 5, West St, Vellore.  
**Mobile No :** 6281465598  
**Email Address :** krishnasai7614@gmail.com  
**PAN Number :** ABCDE1234A

The Windows taskbar at the bottom shows the system clock as 10:08 PM on 26-04-2024, along with various application icons and system status indicators.

# MONTHLY PENSIONER DETAILS:



The screenshot shows a web browser window with a single tab titled 'Untitled-1.html'. The address bar shows the file path 'D:/PYTHON/Untitled-1.html'. The main content area has a light blue background. At the top center, there is a green-bordered box containing the text 'Monthly Pensioner Details'. Below this, there is a form with two input fields. The first field is labeled 'Name :' and contains the text 'KRISHNA SAI'. The second field is labeled 'PAN Number :' and contains the text 'ABCDE1234A'. Below the form, there is a button labeled 'Details'. The Windows taskbar is visible at the bottom, showing various application icons and the system clock indicating 10:28 PM on 26-04-2024.

Monthly Pensioner  
Details

Name : KRISHNA SAI

PAN Number : ABCDE1234A

Details

# CURRENT YEAR MONTHLY PENSION:

Monthly Pension

File D:/PYTHON/Untitled-1.html

Current Year Monthly Pension

Month	Pension Amount	Status
January	5000	paid
February	8000	paid
March	8000	paid
April	8000	paid
May		
June		
July		
August		
September		
October		
November		
December		

31°

ENG IN 10:00 PM 26-04-2024



# ANNUAL PENSIONER DETAILS:

Annual page

File D:/PYTHON/Untitled-1.html

## Annual Pensioner Details

Name :	<input type="text" value="krishna sai"/>
PAN Number :	<input type="text" value="ABCDE1234A"/>

29°

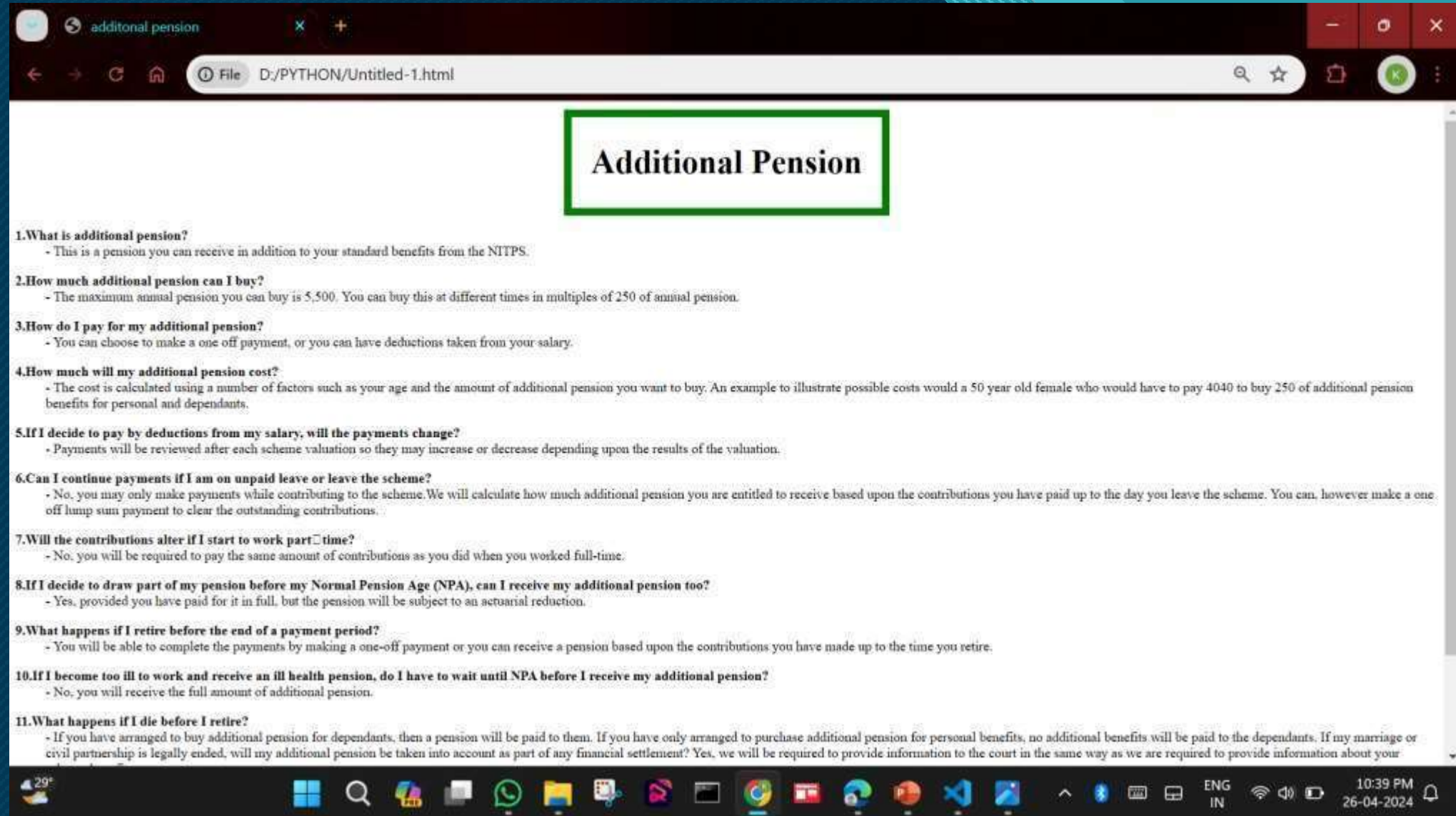
10:12 PM 26-04-2024

### Annual Pension Details

Year	Total Amount	Yet
2020	5000	
2021		



# ADDITIONAL PENSION DETAILS:

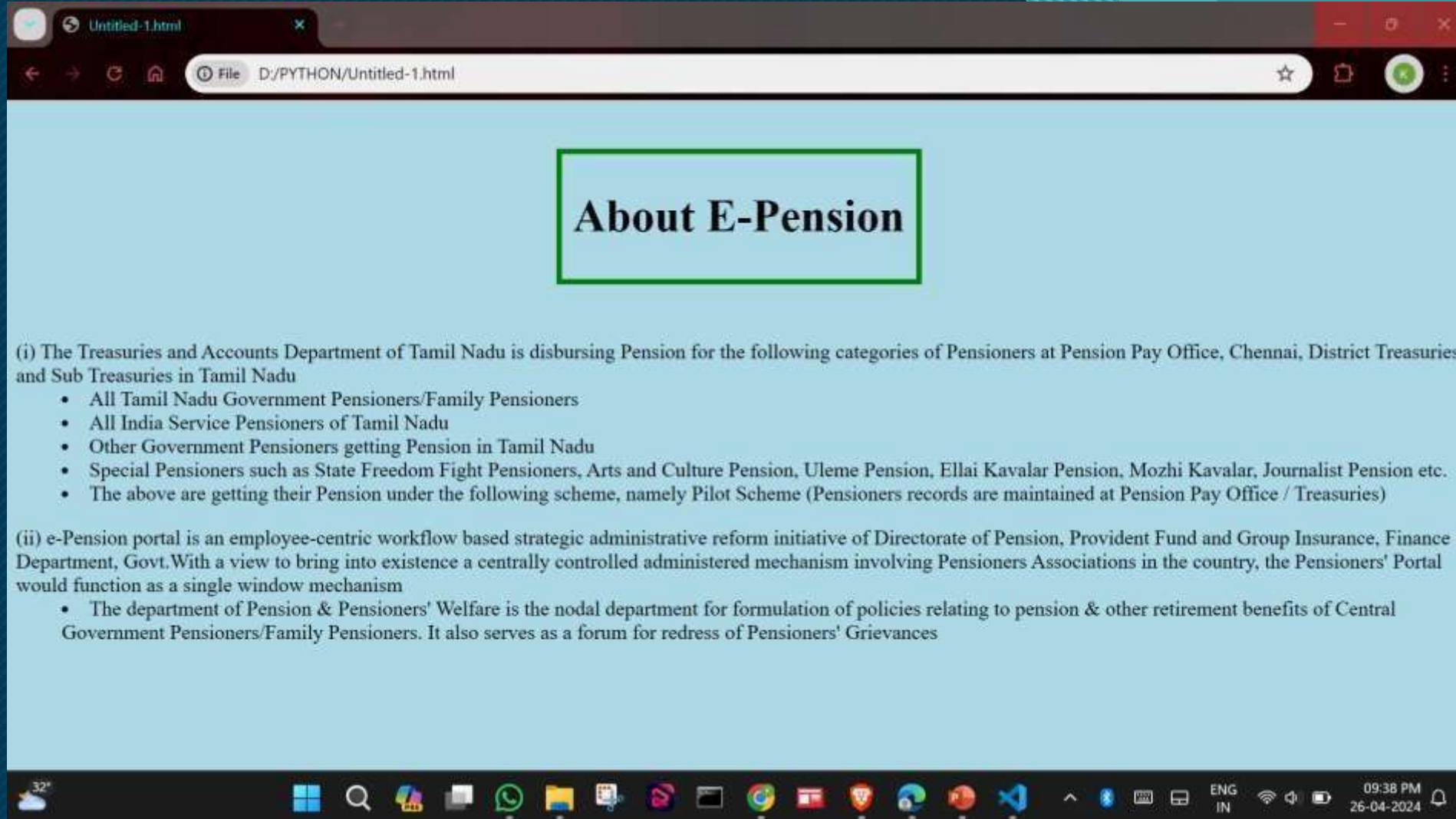


The screenshot shows a web browser window with the title 'additional pension'. The address bar shows 'File D:/PYTHON/Untitled-1.html'. The main content area has a green-bordered box with the title 'Additional Pension'. Below this, there are 11 numbered questions and answers regarding the pension scheme.

**Additional Pension**

- 1.What is additional pension?**
  - This is a pension you can receive in addition to your standard benefits from the NITPS.
- 2.How much additional pension can I buy?**
  - The maximum annual pension you can buy is 5,500. You can buy this at different times in multiples of 250 of annual pension.
- 3.How do I pay for my additional pension?**
  - You can choose to make a one off payment, or you can have deductions taken from your salary.
- 4.How much will my additional pension cost?**
  - The cost is calculated using a number of factors such as your age and the amount of additional pension you want to buy. An example to illustrate possible costs would a 50 year old female who would have to pay 4040 to buy 250 of additional pension benefits for personal and dependants.
- 5.If I decide to pay by deductions from my salary, will the payments change?**
  - Payments will be reviewed after each scheme valuation so they may increase or decrease depending upon the results of the valuation.
- 6.Can I continue payments if I am on unpaid leave or leave the scheme?**
  - No, you may only make payments while contributing to the scheme. We will calculate how much additional pension you are entitled to receive based upon the contributions you have paid up to the day you leave the scheme. You can, however make a one off lump sum payment to clear the outstanding contributions.
- 7.Will the contributions alter if I start to work part-time?**
  - No, you will be required to pay the same amount of contributions as you did when you worked full-time.
- 8.If I decide to draw part of my pension before my Normal Pension Age (NPA), can I receive my additional pension too?**
  - Yes, provided you have paid for it in full, but the pension will be subject to an actuarial reduction.
- 9.What happens if I retire before the end of a payment period?**
  - You will be able to complete the payments by making a one-off payment or you can receive a pension based upon the contributions you have made up to the time you retire.
- 10.If I become too ill to work and receive an ill health pension, do I have to wait until NPA before I receive my additional pension?**
  - No, you will receive the full amount of additional pension.
- 11.What happens if I die before I retire?**
  - If you have arranged to buy additional pension for dependants, then a pension will be paid to them. If you have only arranged to purchase additional pension for personal benefits, no additional benefits will be paid to the dependants. If my marriage or civil partnership is legally ended, will my additional pension be taken into account as part of any financial settlement? Yes, we will be required to provide information to the court in the same way as we are required to provide information about your

# INFO ABOUT E-PENSION:



The screenshot shows a web browser window with a single tab titled 'Untitled-1.html'. The address bar shows the file path 'D:/PYTHON/Untitled-1.html'. The main content area has a light blue background. At the top center, the title 'About E-Pension' is enclosed in a green rectangular box. Below this, there are two numbered items: (i) and (ii). Item (i) describes the pension disbursement process in Tamil Nadu, listing various pension categories. Item (ii) describes the e-Pension portal as a strategic administrative reform initiative.

**About E-Pension**

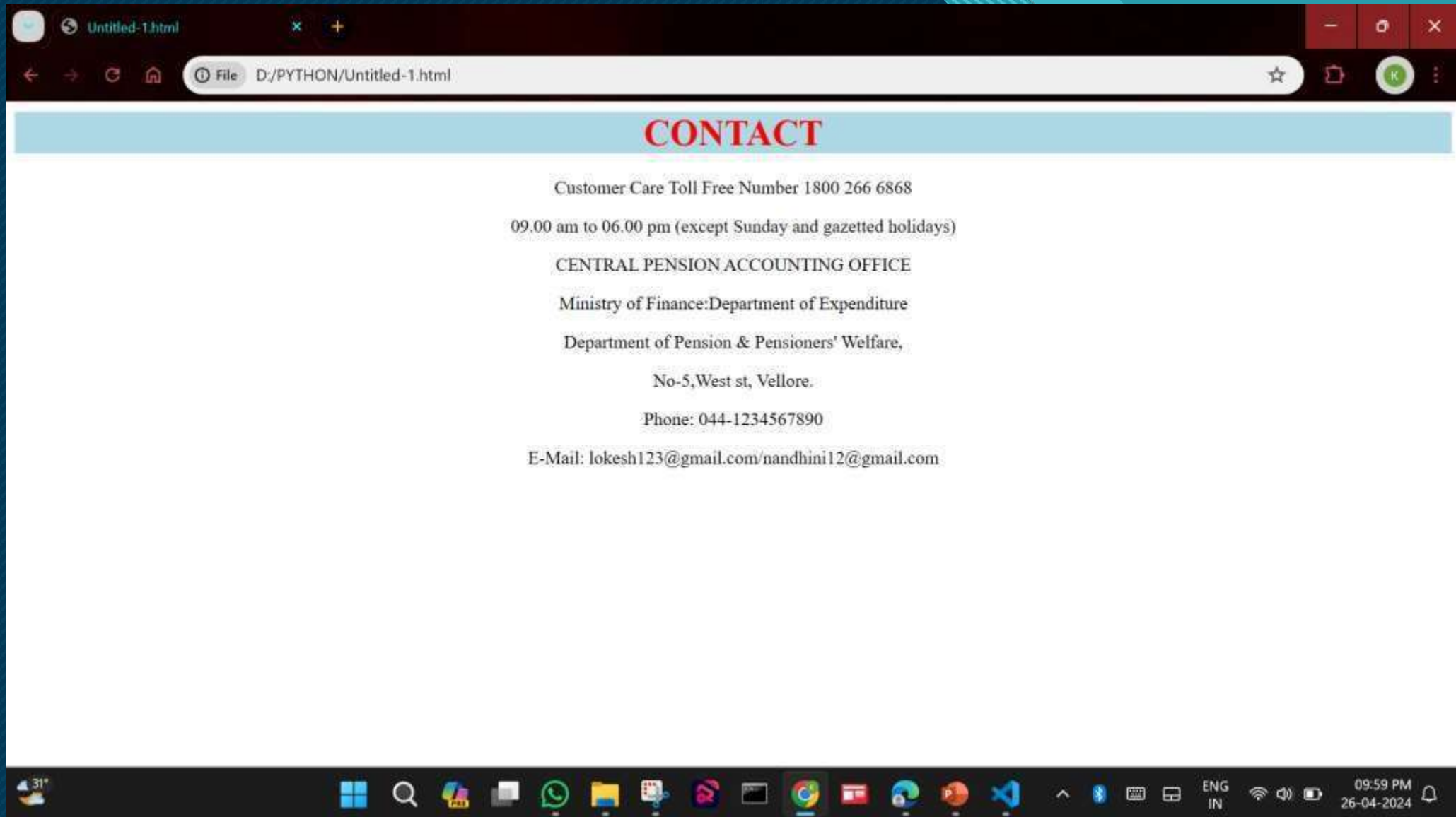
(i) The Treasuries and Accounts Department of Tamil Nadu is disbursing Pension for the following categories of Pensioners at Pension Pay Office, Chennai, District Treasuries and Sub Treasuries in Tamil Nadu

- All Tamil Nadu Government Pensioners/Family Pensioners
- All India Service Pensioners of Tamil Nadu
- Other Government Pensioners getting Pension in Tamil Nadu
- Special Pensioners such as State Freedom Fight Pensioners, Arts and Culture Pension, Uleme Pension, Ellai Kavalar Pension, Mozhi Kavalar, Journalist Pension etc.
- The above are getting their Pension under the following scheme, namely Pilot Scheme (Pensioners records are maintained at Pension Pay Office / Treasuries)

(ii) e-Pension portal is an employee-centric workflow based strategic administrative reform initiative of Directorate of Pension, Provident Fund and Group Insurance, Finance Department, Govt. With a view to bring into existence a centrally controlled administered mechanism involving Pensioners Associations in the country, the Pensioners' Portal would function as a single window mechanism

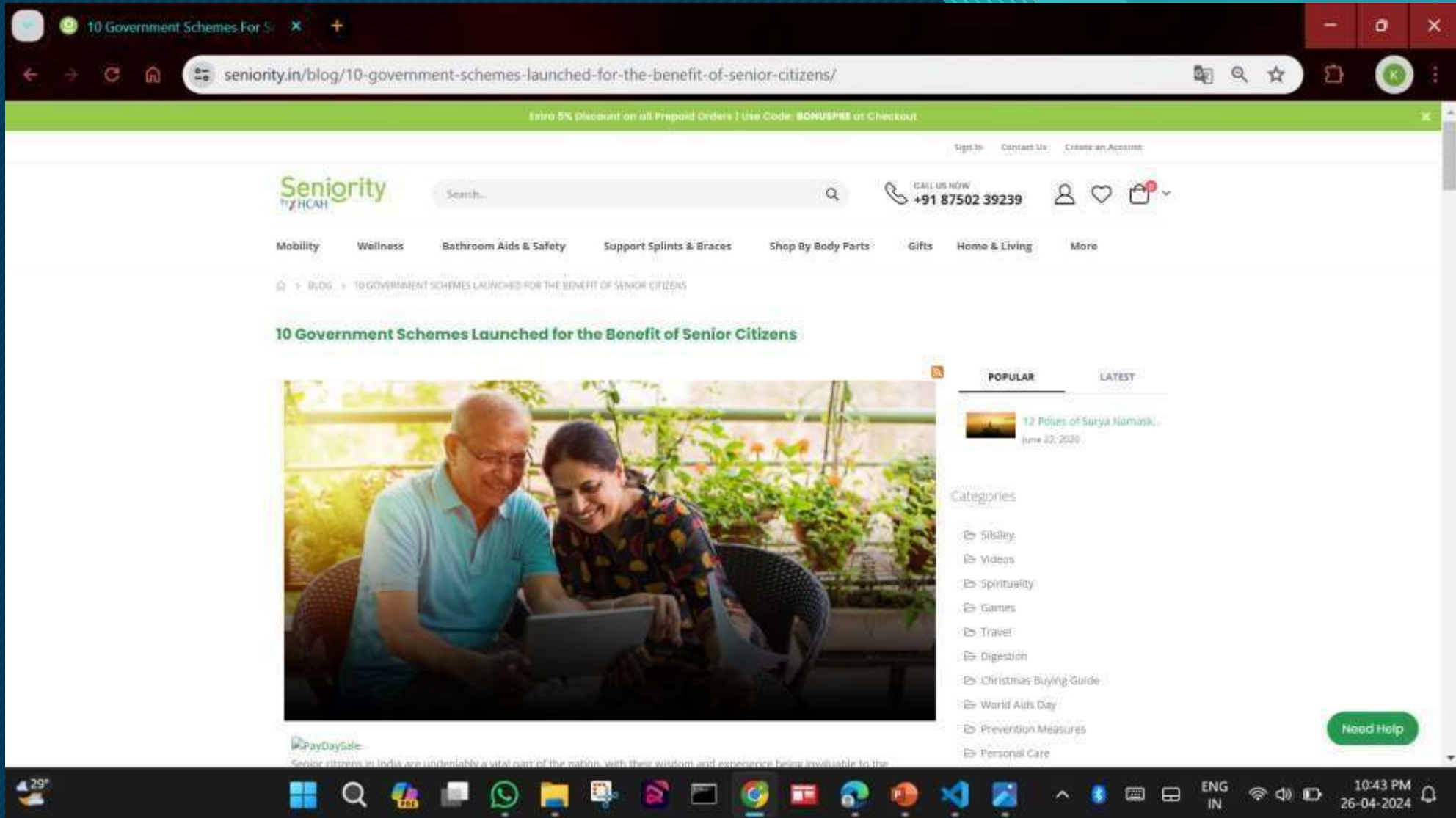
- The department of Pension & Pensioners' Welfare is the nodal department for formulation of policies relating to pension & other retirement benefits of Central Government Pensioners/Family Pensioners. It also serves as a forum for redress of Pensioners' Grievances

# CONTACT:





## NEW SCHEME :



# CODE:

## LOGIN:

```
<!DOCTYPE html>
```

```
<!--
```

Click <nbfs://nbhost/SystemFileSystem/Templates/Licenses/license@default.txt> to change this license

Click <nbfs://nbhost/SystemFileSystem/Templates/ClientSide/html.html> to edit this template

```
-->
```

```
<html>
```

```
<head>
```

```
<title>Login Page</title>
```

```
</head>
```

```
<style>
```

```
body
```

```
{
```

```
background-image:url("pension3.png");
```

```
background-repeat: no-repeat;
```

```
background-position:center;
```

```
background-size: cover;
```

```
}
```

```
#tex
```

```
{
```

```
font-size:25px;
```

```
}
```

```
.but
```

```
{
```

```
text-align:center;
}
</style>
<body>
<br>
<br>
<h1><center>Login Page</center></h1>
<center>
<table>
<tr>
<td><label id="tex"><strong> Name : </strong></label></td>
<td><input type="text" name="name"></td>
</tr>
<tr>
<br>
<td><label for="psw" id="tex"><strong>Password :</strong></label></td>
<td> <input type="password" id="psw" name="psw"
required="required"></td>
</tr>
<tr>
<td>
<br><br>
<div class="but">
<a href="signin.html"><button style="background-color:
skyblue"><strong>SIGN-IN</strong></button></a>
<a href="index.html"><button style="background-color:
skyblue"><strong>CANCEL</strong></button></a>
</div>
```

```
</td>
</tr>
<tr>
<td>
<br>
<br>
<a href="forgotpass.html">
<button><a href="#"><strong>Forgot Password?<strong></a></button>
</a>
</tr></td>
</table>
</form>
</center>
</body>
</html>
```

SIGNIN:

```
<html>
<head>
<title>Signin page</title>
<style>
Body{
background-image:url("person4.jpg");
}
body {
margin: 0;
font-family: Arial, Helvetica, sans-serif;
}
h1
{
```

```
font-size: 45px;
font-family:"Segoe print";
}

.topnav{
overflow: hidden;
background-color: #333;
}

.topnav a {
float: right;
color: #f2f2f2;
text-align: center;
padding: 14px 16px;
text-decoration: none;
font-size: 20px;
}

.topnav a:hover{
background-color: #ddd;
color: black;
}

.topnav a.active {
background-color :#04A46D;
color: white;
}

.button-71 {
background-color: green;
border: 0;
border-radius: 56px;
color: #fff;
cursor: pointer;
```



```
display: inline-block;
font-family: constantia;
font-size: 18px;
font-weight: 600;
outline: 0;
padding: 16px 21px;
position: relative;
text-align: center;
text-decoration: none;
transition: all .3s;
user-select: none;
-webkit-user-select: none;
touch-action: manipulation;
}
```

```
.button-71:before {
background-color: green;
background-image: linear-gradient(#fff 0, rgba(255, 255, 255, 0) 100%);
border-radius: 125px;
content: "";
height: 50%;
left: 4%;
opacity: .5;
position: absolute;
top: 0;
transition: all .3s;
width: 92%;
}
```

```
.button-71:hover {
box-shadow: rgba(255, 255, 255, .2) 0 3px 15px inset, rgba(0, 0, 0, .1) 0 3px
```

```
5px, rgba(0, 0, 0, .1) 0 10px 13px;
transform: scale(1.05);
}
@media (min-width: 768px) {
.button-71 {
padding: 16px 48px;
}
}
</style>
</head>
<body>
<div class="topnav">
<a href="Login.html"><button><strong>SIGN OUT</strong></button></a>
</div>
<div class="box">
<center><h1>WELCOME TO E - PENSION PORTAL</h1></div>
<br><br>
<center><a href="pendet.html">
<button class="button-71" role="button">PENSIONER
DETAILS</button></a>
<a href="month.html">
</br></br></br>
<button class="button-71" role="button">MONTHLY PENSIONER
DETAILS</button>
<a href="annualpag.html">
</br></br></br>
<button class="button-71" role="button">ANNUAL PENSION
DETAILS</button>
<a href="addit.html">
```

</br></br></br>

<button class="button-71" role="button">ADDITIONAL PENSION

DETAILS</button>

</body>

</html>

FORGOT PASSWORD:

<html>

<head>

<title>Forgotpass page</title>

<style>

h1{

color:blue;

}

body

{

background-image:url("person4.jpg");

}

</style>

</head>

<body>

<br>

<h1><center>FORGOT PASSWORD</center></h1>

<br>

<h3 style="font-size:30px"><center>&emsp;&emsp;&emsp;Password Will be

Send through E-Mail</center></h3>

</body>

</html>

## NEW USER:

```
<html>

<head>

<title>registration form</title>

<style>

body {

background-image:url("pension3.png");

background-repeat: no-repeat;

background-position:center;

background-size: cover;

}

.but

{

text-align:center;

}

</style>

</head>

<body>

<br>

<h1><center>REGISTRATIONFORM</center></h1>

<center>

<form action="regster.html">

<table>

<tr>

<td><label><strong> Name : </strong></label></td>

<td><input type="text" name="name"></td>

</tr>

<tr>

<td><label><strong> Date of birth : </strong></label></td>
```

```
<td><input type="text" name="dob" required="required" placeholder="DD@MM-YYYY"> </td>
</tr>
<tr>
<td><label><strong> Address : </strong></label></td>
<td><input type="text" name="add"></td>
</tr>
<tr>
<td><label for="phone"><strong>Mobile No :</strong></label></td>
<td> <input type="tel" id="phone" name="mobilen" pattern="[0-9]{10}"
required="required"></td>
</tr>
<tr>
<td><label for="email"><strong>Email Address :</strong></label></td>
<td> <input type="email" id="email" name="email" required="required"
placeholder="pensioner@gmail.com"></td>
</tr>
<tr>
<td><label for="psw"><strong>Password :</strong></label></td>
<td> <input type="password" id="psw" name="psw"
required="required"></td>
<mbr></tr>
<tr>
<td><label for="psw"><strong>Conform Password :</strong></label></td>
<td> <input type="password" id="psw" name="cpsw"
required="required"></td>
</tr>
<tr>
<td><label><strong>PAN Number :</strong></label></td>
```

```

<td> <input type="text" id="pan" name="pan" pattern="[A-Z]{5}[0-9]{4}[A-Z]{1}"
required="required"></td>

</tr>

<tr>

<td><label> <strong>Select Your Gender :</strong><br> </label></td>

<td>

<br>

<input type="radio" id="male" name="gender"
value="male"><strong>Male</strong>

<input type="radio" id="female" name="gender"
value="female"><strong>Female</strong><br>

<br>

</td>

</tr>

<tr>

<td><label> <strong>Comments : </strong></label></td>

<td><textarea rows="4" cols="50" name="comment" required="required"
placeholder="Enter Your Comments here..."></textarea>

</td>

</tr>

<tr>

<td>

<br><br>

<div class="but">

<input type="submit" name="submit" value="Register" style="background-color: white"
action="register.html">

&nbsp;&nbsp;&nbsp;<input type="reset" name="reset" value="Reset"

style="background-color: white">

</div>

</td>

```

```
</tr>
</table>
</center>
</body>
</html>
```

## REGISTER:

```
<html>
<head>
<title>Register page</title>
<style>
body
{
background-image:url("pension3.png");
background-repeat: no-repeat;
background-position:center;
background-size: cover;
}
</style>
</head>
<body>
<br><br><br><br><br><br><br><br><br><br><br>
<h1><center>&nbsp;Registered Successfully!!!</center>
</h1>
<center><span style='font-size:100px;'>&#128515;</span></center>
</body>
</html>
```

## ABOUT:

```
<html>
<style>
body
{
background-color:lightblue;
}
.box{
width: 300px;
border: 5px solid green;
padding: 5px;
margin: 15px;
font-size:20px;
}
</style>
<body>
<br>
<center>
<div class="box">
<h1>About E-Pension</h1></div>
</div>
</center>
<br>
<p>
<font size="4.7">
<dl>
```

(i) The Treasuries and Accounts Department of Tamil Nadu is disbursing Pension for the following categories of Pensioners at Pension Pay Office, Chennai, District Treasuries and Sub Treasuries in Tamil Nadu



<dd><li>All Tamil Nadu Government Pensioners/Family Pensioners</li></dd>

<dd><li>All India Service Pensioners of Tamil Nadu</li></dd>

<dd><li>Other Government Pensioners getting Pension in Tamil Nadu</li></dd>

<dd><li>Special Pensioners such as State Freedom Fight Pensioners, Arts and Culture Pension, Uleme Pension, Ellai Kavalair Pension, Mozhi Kavalair, Journalist Pension etc.</li></dd>

<dd><li>The above are getting their Pension under the following scheme, namely

Pilot Scheme (Pensioners records are maintained at Pension Pay Office / Treasuries)</li></dd>

</dl>

<dl>(ii) e-Pension portal is an employee-centric workflow based strategic administrative reform initiative of Directorate of Pension, Provident Fund and Group Insurance, Finance Department, Govt. With a view to bring into existence a centrally controlled administered mechanism involving Pensioners Associations in the country, the Pensioners' Portal would function as a single window mechanism</li>

<dd><li>The department of Pension & Pensioners' Welfare is the nodal department for formulation of policies relating to pension & other retirement benefits of Central Government Pensioners/Family Pensioners. It also serves as a forum for redress of Pensioners' Grievances</li></dd>

</dl>

</font>

</p>

</body>

</html>

## ADDITIONAL:

```
<html>

<head><title>additonal pension</title>

<style>

body

{

background-image:url("pension3.png");

background-repeat: no-repeat;

background-position:center;

background-size: cover;

}

.box{

width: 400px;

border: 10px solid green;

padding: 5px;

margin: 10px;

font-size:22px;

}

</style>

</head>

<body>

<center>

<div class="box">

<h1>Additional Pension</h1></div></center>

<dl>

<font size="4.7">

<strong><dt>1.What is additional pension?</dt></strong>

<dd>- This is a pension you can receive in addition to your standard benefits

from the NITPS.</dd>
```

</dl>

<dl>

<strong><dt>2.How much additional pension can I buy?</dt></strong>

<dd>- The maximum annual pension you can buy is 5,500. You can buy this at different times in multiples of 250 of annual pension.</dd>

</dl>

<dl>

<strong><dt>3.How do I pay for my additional pension?</dt></strong>

<dd>- You can choose to make a one off payment, or you can have deductions taken from your salary.</dd>

</dl>

<dl>

<strong><dt>4.How much will my additional pension cost?</dt></strong>

<dd>- The cost is calculated using a number of factors such as your age and the amount of additional pension you want to buy.

An example to illustrate possible costs would a 50 year old female who would have to pay 4040 to buy 250 of additional pension benefits for personal and dependants.</dd>

</dl>

<dl>

<strong><dt>5.If I decide to pay by deductions from my salary, will the payments change?</dt></strong>

<dd>- Payments will be reviewed after each scheme valuation so they may increase or decrease depending upon the results of the valuation.</dd>

</dl>

<dl>

<strong><dt>6.Can I continue payments if I am on unpaid leave or leave the scheme?</dt></strong>

<dd>- No, you may only make payments while contributing to the scheme.We

will calculate how much additional pension you are entitled to receive based upon the contributions you have paid up to the day you leave the scheme.

You can, however make a one off lump sum payment to clear the outstanding contributions.

**7. Will the contributions alter if I start to work part-time?**

- No, you will be required to pay the same amount of contributions as you did when you worked full-time.

**8. If I decide to draw part of my pension before my Normal Pension Age (NPA), can I receive my additional pension too?**

- Yes, provided you have paid for it in full, but the pension will be subject to an actuarial reduction.

**9. What happens if I retire before the end of a payment period?**

- You will be able to complete the payments by making a one-off payment or you can receive a pension based upon the contributions you have made up to the time you retire.

**10. If I become too ill to work and receive an ill health pension, do I have to wait until NPA before I receive my additional pension?**

- No, you will receive the full amount of additional pension.

<dl>

<strong><dt>11.What happens if I die before I retire?</dt></strong>

<dd>- If you have arranged to buy additional pension for dependants, then a pension will be paid to them.

If you have only arranged to purchase additional pension for personal benefits, no additional benefits will be paid to the dependants.

If my marriage or civil partnership is legally ended, will my additional pension be taken into account as part of any financial settlement?

Yes, we will be required to provide information to the court in the same way as we are required to provide information about your scheme benefits.</dd>

</dl>

<dl>

<strong><dt>12.Will my additional pension be paid to my family or dependants if I die?</dt></strong>

<dd>- No, but you can also buy additional pension for your family or dependants within the maximum 5,500 limit.</dd>

</dl>

<dl>

<strong><dt>13.Will my additional pension receive increases each year like my scheme pension?</dt></strong>

<dd>- Yes, your additional pension will be subject to pensions increase.</dd>

</dl>

</font>

</dl>

</body>

</html>

## ANNUAL:

```
<!DOCTYPE html>
```

```
<html>
```

```
<head>
```

```
<style>
```

```
body
```

```
{
```

```
background-image:url("person4.jpg");
```

```
background-repeat: no-repeat;
```

```
background-position:center;
```

```
background-size: cover;
```

```
}
```

```
.box{
```

```
width: 500px;
```

```
border: 5px solid green;
```

```
padding: 5px;
```

```
margin: 15px;
```

```
font-size:20px;
```

```
}
```

```
table {
```

```
width:30%;
```

```
}
```

```
table, th, td {
```

```
border: 1px solid black;
```

```
border-collapse: collapse;
```

```
}
```

```
th, td {
```

```
padding: 15px;
```

```
text-align: left;
```

```
}

#toi tr:nth-child(even) {

background-color: #eee;

}

#toi tr:nth-child(odd) {

background-color: #fff;

}

#toi th {

background-color: black;

color: white;

}

</style>

</head>

<body>

<center>

<div class="box">

<h1>Annual Pension Details </h1></div></center>

<br>

<center>

<table id="toi">

<tr>

<th>Year</th>

<th>Total Amount</th>

<th>Yet</th>

</tr>

<tr>

<td>2020</td>

<td>5000</td>

<td></td>
```

```
</tr>
<tr>
<td>2021</td>
<td></td>
<td></td>
</tr>
</table>
</center>
</body>
</html>
```

## ANNUAL PAGE:

```
<html>
<head><title>Annual page</title>
<style>
body{
background-color:lightblue;
}
.box{
width: 500px;
border: 5px solid green;
padding: 5px;
margin: 15px;
font-size:20px;
}
body {
font-family: arial, sans-serif;
border-collapse: collapse;
```



```

width: 100%;
}
td, th {
border: 1px solid #dddddd;
text-align: left;
padding: 8px;
}
tr:nth-child(even) {
background-color:#eee;}
tr:nth-child(odd) {
background-color:#fff;}
</style>
</head>
<body>
<center>
<div class="box">
<h1> Annual Pensioner Details</h1></div></center>
<br><br><br>
<center>
<table>
<tr>
<td><label style="font-size:25px"><strong> Name : </strong></label></td>
<td><label style="font-size:25px"><strong> <input type="text" name="name"
required="required" ></strong></label></td>
</tr>
<tr>
<td><label style="font-size:25px"><strong>PAN Number
:</strong></label></td>
<td> <label style="font-size:25px"><strong><input type="text" name="name"

```

```
required="required" ></strong></label></td>
</tr>
</table>
</center>
<br><br>
<center><a href="annual.html"><button style="font-size:20px">Details</button></a></center>
</body>
</html>
```

## CONTACT:

```
<html>
<style>
.intro {
background-color: lightblue;
text-align: center;
}
h1 {
color :red;
}
#firstname { background-color: lightgreen;
text-align: center;
color:red}
</style>
</head>
<body>
<h1 class = "intro">CONTACT</h1>
<h4 id="firstname"> </h4>
<p style="text-align:center">Customer Care Toll Free Number 1800 266
```

6868</p>  
<p style="text-align:center">09.00 am to 06.00 pm (except Sunday and  
gazetted holidays)</p>  
<p style="text-align:center;">CENTRAL PENSION ACCOUNTING OFFICE </p>  
<p style="text-align:center;">Ministry of Finance:Department of  
Expenditure</p>  
<p style="text-align:center;">Department of Pension & Pensioners' Welfare,  
</p>  
<p style="text-align:center;">No-5, West st, Vellore.</p>  
<p style="text-align:center;">Phone: 044-1234567890</p>  
<p style="text-align:center;"> E-Mail:  
lokesh123@gmail.com/nandhini12@gmail.com</p>  
</body>  
</html>

## MONTH:

```
<html>  
<head>  
<title> Monthly Pension</title>  
<style>  
body  
{  
background-image:url("pension2.jpg");  
}  
table {  
width:30%;  
}  
table, th, td {
```

```
border: 1px solid black;
border-collapse: collapse;
}
th, td {
padding: 15px;
text-align: left;
}
#toi tr:nth-child(even) {
background-color: #eee;
}
#toi tr:nth-child(odd) {
background-color: #fff;
}
#toi th {
background-color: black;
color: white;
}
.box{
width: 500px;
border: 5px solid green;
padding: 5px;
margin: 15px;
font-size:20px;
}
</style>
</head>
<body>
<center>
<div class="box">
```

<h1> Current Year Monthly Pension</h1></div></center>

<br>

<center>

<table id="toi">

<tr>

<th>Month</th>

<th>Pension Amount</th>

<th>Status</th>

</tr>

<tr>

<td>January</td>

<td>5000 </td>

<td>paid</td>

</tr>

<tr>

<td>February</td>

<td>8000</td>

<td> paid</td>

</tr>

<tr>

<td>March</td>

<td>8000</td>

<td>paid</td>

</tr>

<tr>

<td>April</td>

<td>8000</td>

<td>paid</td>

</tr>

```
<tr>
<td>May</td>
<td></td>
<td></td>
</tr>
<tr>
<td>June</td>
<td></td>
<td></td>
</tr>
<tr>
<td>July</td>
<td></td>
<td></td>
</tr>
<tr>
<td>August</td>
<td></td>
<td></td>
</tr>
<tr>
<td>September</td>
<td></td>
<td></td>
</tr>
<tr>
<td>October</td>
<td></td>
<td></td>
```

```
</tr>
<tr>
<td>November</td>
<td></td>
<td></td>
</tr>
<tr>
<td>December</td>
<td></td>
<td></td>
</tr>
</table>
</center>
</body>
</html>
```

## FEEDBACK:

```
<!DOCTYPE html>
```

```
<!--
```

To change this license header, choose License Headers in Project Properties.

To change this template file, choose Tools | Templates

and open the template in the editor.

```
-->
```

```
<html>
```

```
<head>
```

```
<style>
```

```
body
```

```
{
```

```

background-color:lightblue;
}
</style> <body>
<table border="0" width="100%">
<tr><td height="21" class="PageHeading" align="center"
>Feedback Form</td></tr>
<tr> <td> <hr/> </td> </tr>
</table>
<div id="ContentPlaceHolder1_divinput">
<table width="95%" align="center" border="0"
cellspacing="10">
<tr><td class="DarkBlue">We welcome your feedback and
suggestions about the Portal to help us improve further and serve you better.
<P>Any query, of generic nature, related to content, design, service or
technological issues with respect to the Pensioners' Portal can be sent to
through this customized <STRONG>Feedback</STRONG> interface.</P>
</td></tr>
<table width="80%" align="center" border="0" cellspacing="10">
<tr>
<td align="left" class="auto-style2"><span class="CompulsoryField
">*</span>Name</td><td>:</td>
<td align="left">
<input name="ctl00$ContentPlaceHolder1$txtname" type="text"
maxlength="40" id="ContentPlaceHolder1_txtname" onKeyPress="return
Checkname(this)" />
<span id="ContentPlaceHolder1_rf_txtname"
style="color:Red;visibility:hidden;">Please enter your name.</span>
</td>
</tr>

```



Email Id	:
<input id="ContentPlaceHolder1_txtEmail" name="ContentPlaceHolder1\$txtEmail" onkeypress="return Checkemail()" style="width:300px;" type="text" value=""/>	
</td>	</td>
</tr>	
<tr>	
ContactNo.	:
<input id="ContentPlaceHolder1_txtContactNo" name="ContentPlaceHolder1\$txtContactNo" onkeypress="return CheckContactNo()" style="width:100px;" type="text" value=""/>	
<span id="ContentPlaceHolder1_rf_txtcontactno" style="color:red;visibility:hidden;">Please enter your contact no.</span>	
</td>	</td>
</tr>	
<tr>	
<span class="CompulsoryField">*&gt;</span> Your Suggestion/Fedback	
<input id="ContentPlaceHolder1_txtComments" name="ContentPlaceHolder1\$txtComments" style="width:300px;" type="text" value=""/>	
<span id="ContentPlaceHolder1_rf_txtcomments" style="color:red;visibility:hidden;">Please enter your suggestion.</span>	
</td>	</td>

```

</tr>

<tr><a href="submit.html"><button style="background-color:
skyblue"><strong>Submit</strong></button></a>

</tr>

<tr><td ><input type="submit"
name="ctloo$ContentPlaceHolder1$btnreset" value="Clear All"
onclick="javascript:WebForm_DoPostBackWithOptions(new
WebForm_PostBackOptions(&quot;ctloo$ContentPlaceHolder1$btnreset&qu
ot;, &quot;&quot;, true, &quot;&quot;, &quot;&quot;, false, false))"
id="ContentPlaceHolder1_btnreset" class="SilverButton" /></td>

</tr>

</table>

</body>

</head>

</html>

```

## HELPDESK:

```

<html>

<head>

<style>

.intro {
background-color: lightblue;
text-align: center;
}

h1 {
color :red;
}

#firstname { background-color: lightgreen;

```

```

text-align: center;
color:red}

</style>

</head>

<body>

<h1 class = "intro">HELP LINE</h1>

<h4 id="firstname">For Enquiry of all types of e-Pension</h4>

<p style="text-align:center;">OFFICE OF THE DIRECTOR OF PENSION,
PROVIDENT FUND AND GROUP INSURANCE</p>

<p style="text-align:center;">FINANCE DEPARTMENT, GOVERNMENT OF
TAMILNADU</p>

<p style="text-align:center;">PURTA BHAVAN, 2nd FLOOR, SALT LAKE,
TAMIL NADU-600 091</p>

<p style="text-align:center;">e-mail: support.epension-wb@gov.in</p>

<p style="text-align:center;">Phone No. 033-23216677</p>

<p style="text-align:center;">(Working Time: 10.30am to 5.30pm,Monday-Friday)</p>

<h4 id="firstname">For any i-OSMS related data enquiry/correction</h4>

<p style="text-align:center;">DIRECTORATE OF SCHOOL EDUCATION
GOVERNMENT OF TAMIL NADU</p>

<p style="text-align:center;">BIKASH BHAVAN, 7th FLOOR</p>

<p style="text-align:center;">SALT LAKE CITY, TAMIL NADU-600 091</p>

<p style="text-align:center;">e-mail: dse.epension@gmail.com</p>

</body>

</html>

```

## INDEX:

```

<!DOCTYPE html>

<!--

```

Click <nbfs://nbhost/SystemFileSystem/Templates/Licenses/license?default.txt> to change this license

Click <nbfs://nbhost/SystemFileSystem/Templates/Other/html.html> to edit

this template

-->

```
<html>
```

```
<head>
```

```
<style>
```

```
body {
```

```
margin: 5;
```

```
font-family: Arial, Helvetica, sans-serif;
```

```
}
```

```
.topnav {
```

```
overflow: hidden;
```

```
background-color: #333;
```

```
}
```

```
.topnav a {
```

```
float: right;
```

```
color: #f2f2f2;
```

```
text-align: center;
```

```
padding: 14px 16px;
```

```
text-decoration: none;
```

```
font-size: 17px;
```

```
}
```

```
.topnav a:hover {
```

```
background-color: #ddd;
```

```
color: black;
```

```
}
```

```
.topnav a.active {
```

```
background-color: #4CAF50;
```

```
color: white;
}
#box{
width: 430px;
border: 10px solid green;
padding: 15px;
margin: 15px;
font-size:40px;
color:red;
}
#btn{
background-color: blue;
color: black;
font-size: 25px;
margin: auto;
}
body{
background-image:url("pension2.jpg");
background-repeat: no-repeat;
background-position:center;
background-size: cover;
}
p
{ background-color: lightgreen;
text-align: center;
}
</style>
</head>
<body>
```

```

<div class="topnav">
<a href="feedback.html"><button>Feedback</button></a>
<a href="help.html"><button>help desk</button></a>
<a href="contact.html"><button>Contact</button></a>
<a href="about.html"><button>About</button></a>
<a href="https://www.seniority.in/blog/10-government-schemes-launched-for-the-benefit-of-senior-citizens/"><button>New Schemes</button></a>
<a href="signin.html"><button>signin</button></a>
<a href="Login.html"><button>login</button></a>
<a class="active" href="#home"><button>Home</button></a>
</div>
<br><br><br><br><br><br><br><br><br><br><br><br>
<center><h1 id="box">E-PENSION SERVICE</h1><center>
<a href="newuser.html">
<button id="btn">NEW USER</button>
</a>
<a href="Login.html">
&nbsp;&nbsp;<button id="btn">USER LOGIN</button>
</a>
<p id="p"> Caution/Disclaimer: Every Effort Has Been Made To Ensure
Accuracy Of Data On This Web Site. However These Need To Be Verified By
And Supplimented With Documents Issued Finally By The Concerned
Authorities. Finance Department, Directorate Of Treasuries And Accounts,
Haryana And NIC Will Not Be Responsible For Any Decision Or Claim That Is
Based On The Basis Of Displayed Data(X.X.X.X.135).</p>
</body>
</html>

```

## MONTHLY PENSION:

```
<!DOCTYPE html>
```

```
<html>
```

```
<head>
```

```
<style>
```

```
body {
```

```
font-family: arial, sans-serif;
```

```
border-collapse: collapse;
```

```
width: 100%;
```

```
}
```

```
td, th {
```

```
border: 1px solid #dddddd;
```

```
text-align: left;
```

```
padding: 8px;
```

```
}
```

```
tr:nth-child(even) {
```

```
background-color:#eee;}
```

```
tr:nth-child(odd) {
```

```
background-color:#fff;
```

```
}
```

```
body
```

```
{
```

```
background-color:lightblue;
```

```
}
```

```
.box{
```

```
width: 400px;
```

```
border: 5px solid green;
```

```
padding: 5px;
```

```
margin: 15px;
```

```
font-size:20px;
}
</style>
</head>
<body>
<center>
<div class="box">
<h1> Monthly Pensioner Details</h1></div></center>
<br><br><br>
<center>
<table>
<tr>
<td><label style="font-size:25px"><strong> Name : </strong></label></td>
<td><label style="font-size:25px"><strong> <input type="text" name="name"
required="required" ></strong></label></td>
</tr>
<tr>
<td><label style="font-size:25px"><strong>PAN Number
:</strong></label></td>
<td> <label style="font-size:25px"><strong><input type="text" name="pan
number" required="required" > </strong></label></td>
</tr>
</table>
<br><br>
<a href="details.html"><button style="font-size:20px">Details</button></a>
</center>
</body>
</html>
```



## PENDAT:

```
<html>

<head><title>Pensioner Details</title>

<style>

body

{

background-image:url("Pension5.jpg");

background-repeat: no-repeat;

background-position:center;

background-size: cover;

}

.box{

width: 350px;

border: 5px solid green;

padding: 5px;

margin: 15px;

font-size:20px;

}

</style>

</head>

<body>

<br><br>

<center>

<div class="box">

<h1>Pensioner Details</h1></div>

</center>

<br><br><br>

<center>

<table>
```

```
<tr>
<td><label style="font-size:30px"><strong> Name : </strong></label></td>
<td><label style="font-size:30px"><strong> lokesh </strong></label></td>
</tr>
<tr>
<td><label style="font-size:30px"><strong> Address :
</strong></label></td>
<td><label style="font-size:30px"><strong> No: 5, West St, Vellore.
</strong></label></td>
</tr>
<tr>
<td><label for="phone" style="font-size:30px"><strong>Mobile No
:</strong></label></td>
<td> <label style="font-size:30px" ><strong> 9988774455
</strong></label></td>
</tr>
<tr>
<td><label for="email" style="font-size:30px"><strong> Email Address
:</strong></label></td>
<td> <label style="font-size:30px"><strong> lokesh123@gmail.com
</strong></label></td>
</tr>
<tr>
<td><label style="font-size:30px"><strong>PAN Number
:</strong></label></td>
<td> <label style="font-size:30px"><strong> ABCDE1234A
</strong></label></td>
</tr>
</table>
```

</center>

</body>

</html>

## SUBMIT:

<!DOCTYPE html>

<!--

To change this license header, choose License Headers in Project Properties.

To change this template file, choose Tools | Templates

and open the template in the editor.

-->

<html>

<head>

<style>

h1{

color:blue;

}

body

{

background-image:url("person4.jpg");

}

</style>

</head>

<body>

<br>

<h1><center>SUCCESSFULLY SUBMIT</center></h1>

<br>

<h3 style="font-size:30px"><center>THANKS FOR

SUBMITTING</center></h3>

</body>

</html>