

# Movie Revenue Insights Dashboard

409bn

Total Revenue

9665

Record Count

77

Profit Margin %

10M

Avg Budget

3.37

Profit per Budge...

0.0089

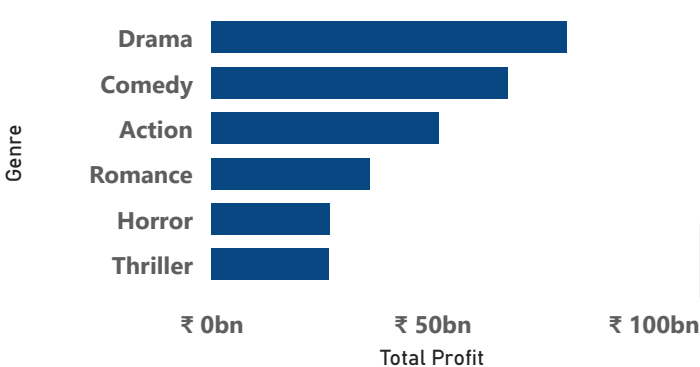
Rating-Revenue ...

336.51

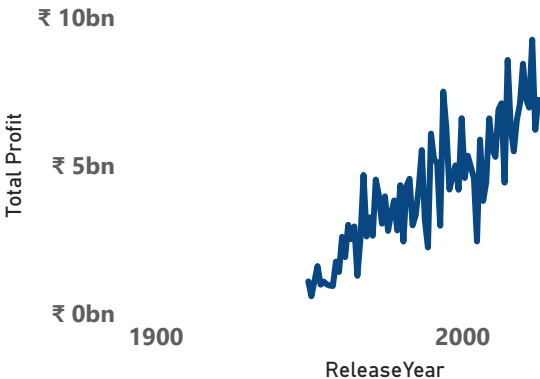
Avg ROI %

Title	Genre	Total Revenue
Yourself wrong appear	Drama	₹ 1,50,73,477.21
Yourself upon already	Sci-Fi	₹ 18,88,307.02
Yourself protect paper	Drama	₹ 6,33,990.19
Your what professional	Sci-Fi	₹ 1,57,73,004.04
Your type	Action	₹ 88,27,662.11
Your think seek	Horror	₹ 1,59,88,410.75
Your since Congress	Comedy	₹ 7,65,71,624.26
Total		₹ 4,08,85,03,61,412.68

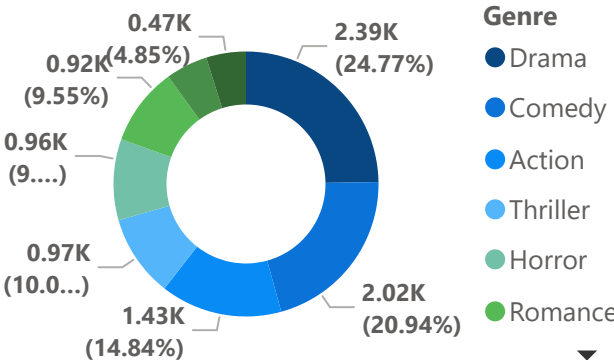
Total Profit by Genre



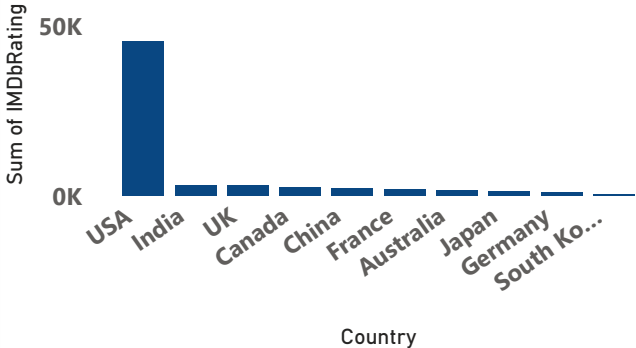
Total Profit by ReleaseYear



Count of MovieID by Genre



Sum of IMDbRating by Country



Total Revenue by Country



Genre

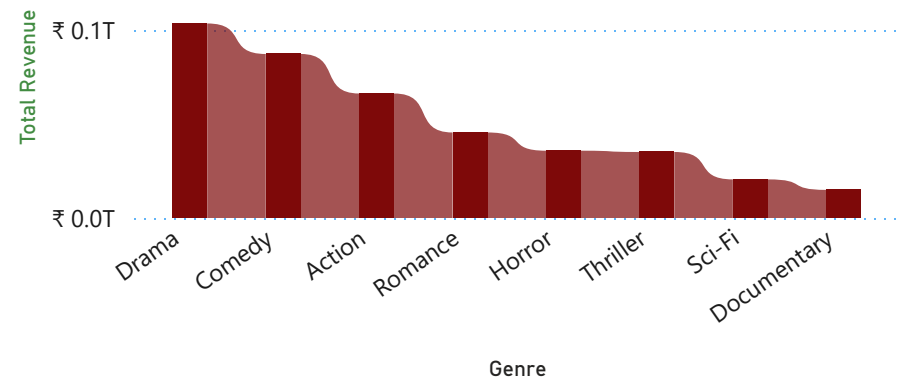
All

Country

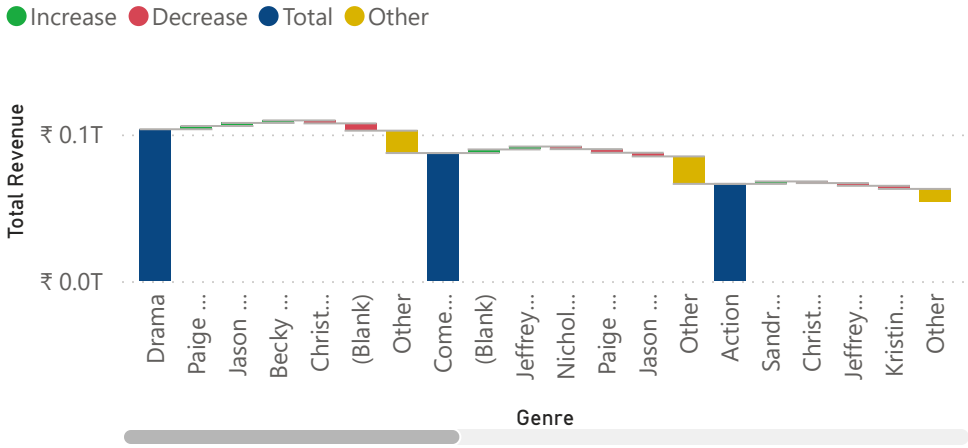
All

# Movie Performance & Trends Dashboard

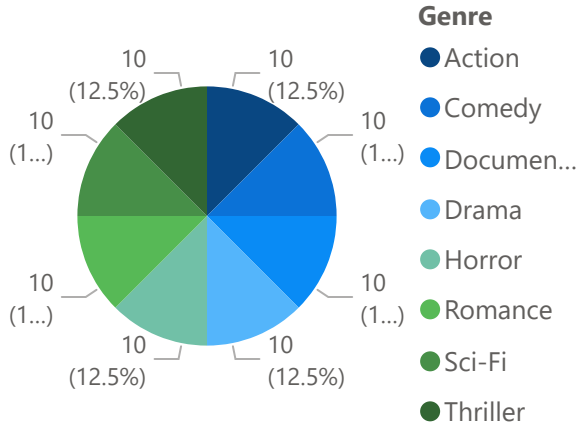
Total Revenue by Genre



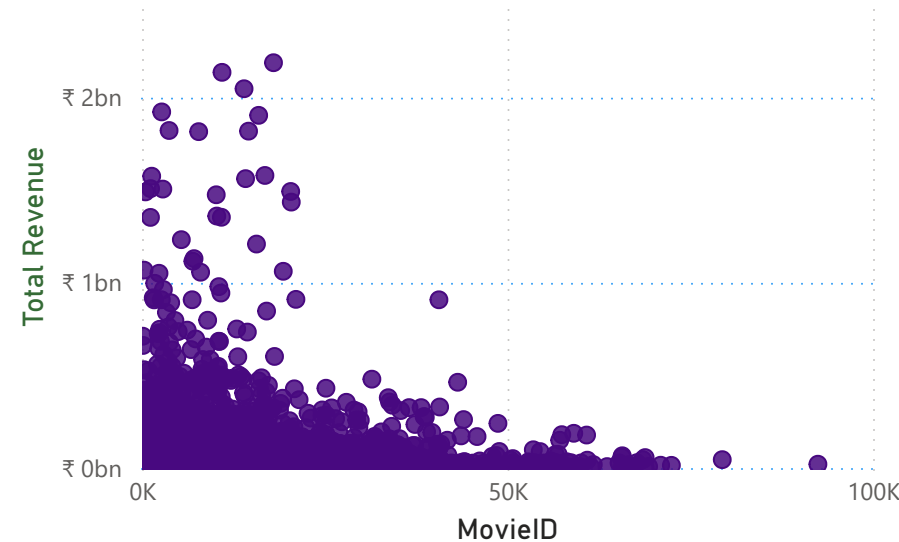
Total Revenue by Genre and LeadActor



Count of Country by Genre



Total Revenue by MovieID



Country	Action	Comedy	Documentary
Australia	₹ 83,11,71,055.23	₹ 2,94,33,52,508.4	₹ 28,86,83,21
Canada	₹ 2,60,95,06,686.38	₹ 5,19,07,87,013.62	₹ 43,49,25,61
China	₹ 1,26,10,97,757.81	₹ 3,36,05,57,983.51	₹ 12,70,69,245
France	₹ 3,44,56,04,231.41	₹ 2,39,08,22,024.49	₹ 39,39,75,711
Germany	₹ 44,65,29,960.29	₹ 1,98,72,70,772.25	₹ 15,91,17,086
India	₹ 4,38,11,92,191.31	₹ 6,04,94,30,575.21	₹ 1,31,64,61,032
Japan	₹ 68,40,36,627.72	₹ 98,04,02,538.32	₹ 13,92,09,331
South Korea	₹ 1,01,47,04,864.09	₹ 41,99,35,966.28	₹ 9,81,43,922
UK	₹ 3,24,58,77,514.49	₹ 4,69,30,53,367.2	₹ 76,11,34,073
USA	₹ 48,30,78,55,441.85	₹ 59,23,09,53,151.05	₹ 11,24,11,70,968
Total	₹ 66,22,75,76,330.58	₹ 87,24,65,65,900.33	₹ 14,95,98,90,203.

Count of MovieID by Country

