

# EU Funding and Payment Performance Overview

## Category\_of\_Region

category\_of\_region

☐ Select all

☐ EURI

☒ Less developed

Total Net  
Payments

155....

Total Planned  
EU Amount

349....

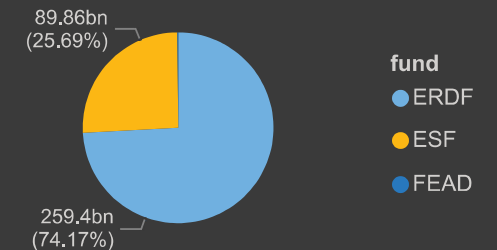
Average EU  
Payment Rate

45.98

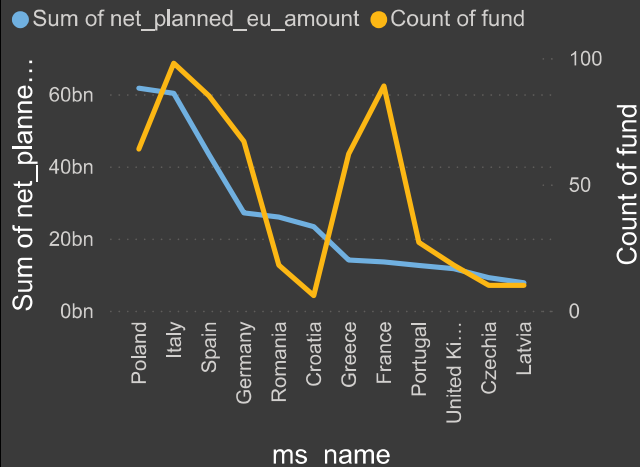
Number Of Projects

272

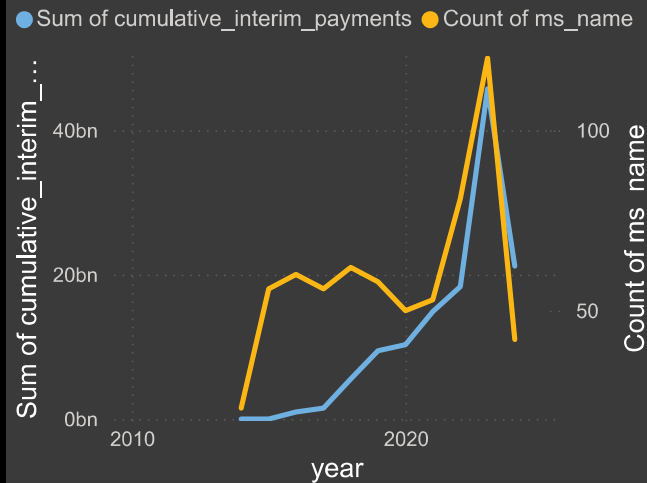
Fund Distribution by Category



## EU funds by Member State



## Cummulative Payments Over Time



## Pre-financing and Interim Payments by Member state

