



Pizza Sales Dashboard



Revenue

\$817,860

Total Quantity

49574

Total Orders

21350

Pizza Types

32

Categories

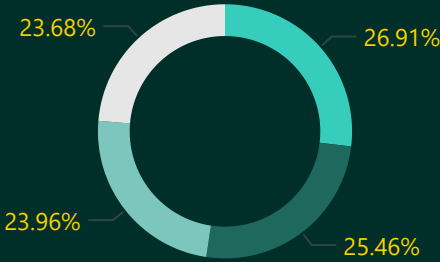
4

Avg. Order Value

38

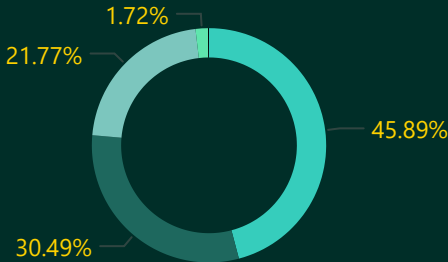
Name Of Week	10:00:00 AM	10:30:00 AM	11:00:00 AM	11:30:00 AM	12:00:00 PM	12:30:00 PM	1:00:00 PM	1:30:00 PM	2:00:00 PM	2:30:00 PM
Friday				110	181	207	244	202	149	
Monday			1	131	197	214	199	148	114	
Saturday		1		33	91	129	117	128	119	
Sunday			2	38	114	98	122	122	121	
Thursday		2	2	121	202	211	251	209	154	
Tuesday	1			108	174	209	217	202	125	
Wednesday			2	120	180	217	240	156	120	
Total	1	3	7	680	1148	1285	1390	1177	920	

Sales | Category




category ● Classic ● Supreme ● Chicken ● Veggie

Sales | Pizza Size

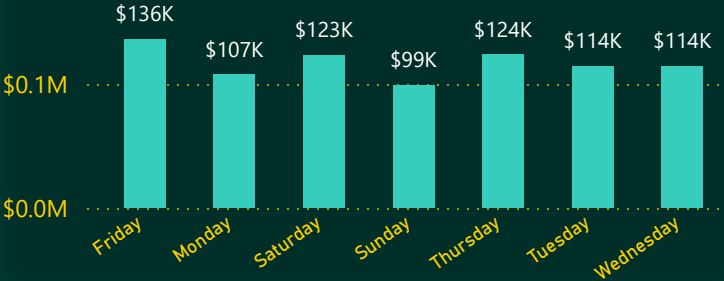


size ● L ● M ● S ● XL ● XXL

Bestseller Pizza

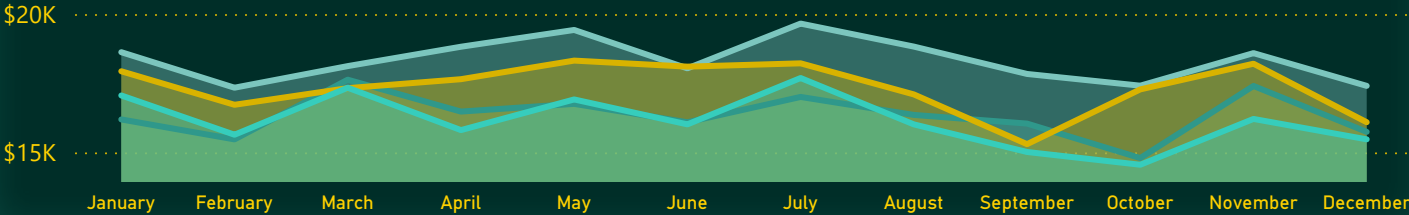


Revenue | Days

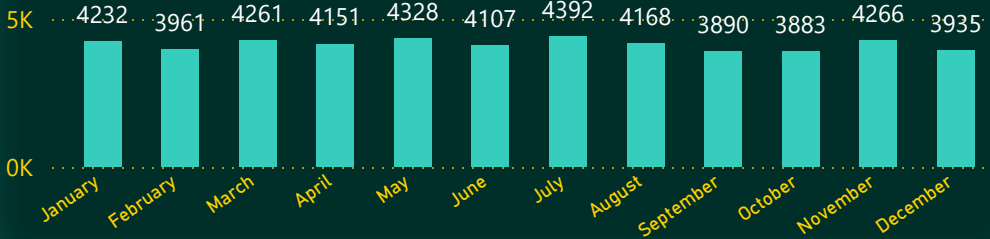


Sales | Month and category

category ● Chicken ● Classic ● Supreme ● Veggie



Quantity | Month



Revenue
\$817.86K

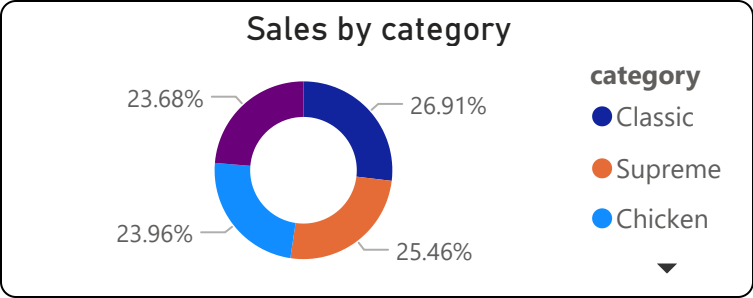
Total Quantity
49574

Total Orders
21350

Pizza Types
32

Categories
4

Avg. Order Value
38



Name Of Week	10:00:00 AM	10:30:00 AM	11:00:00 AM	11:30:00 AM	12:00:00 AM
Friday					110
Monday			1		131
Saturday		1			33
Sunday			2		38
Thursday		2	2		121
Tuesday	1				108
Total	1	3	7		680

