

HR ANALYTICS DASHBOARD

Department

Human Resources

Research & Develop...

Sales

1470

EmployeeCount

36.92

Average Age

7.01

Average YearsAtC...

16.12%

Attrition Rate

6.50K

Average MonthlyInc...

237

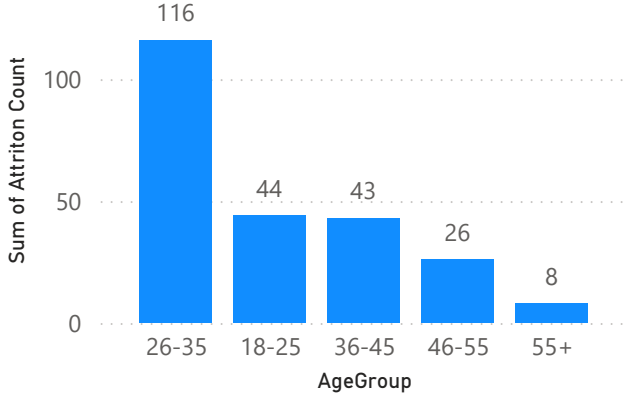
Attriton Count

Count of Attrition by Gender

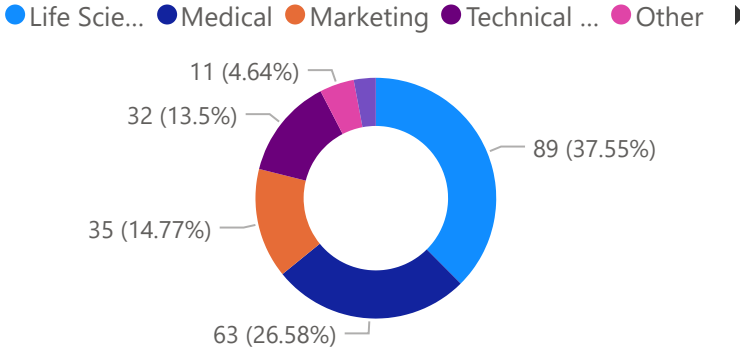
Male

Female

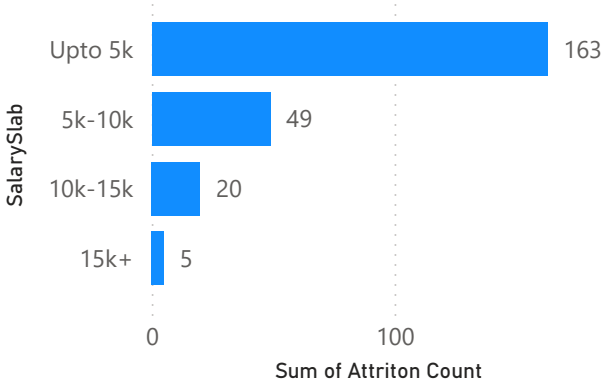
Sum of Attriton Count by AgeGroup



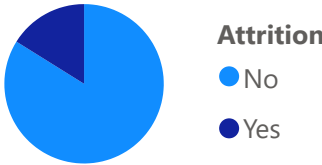
Sum of Attriton Count and First EducationField by EducationField



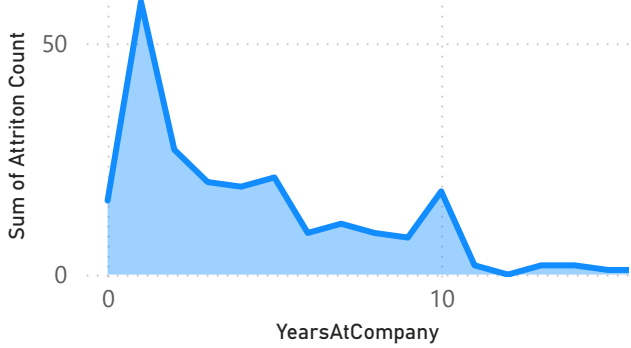
Sum of Attriton Count by SalarySlab



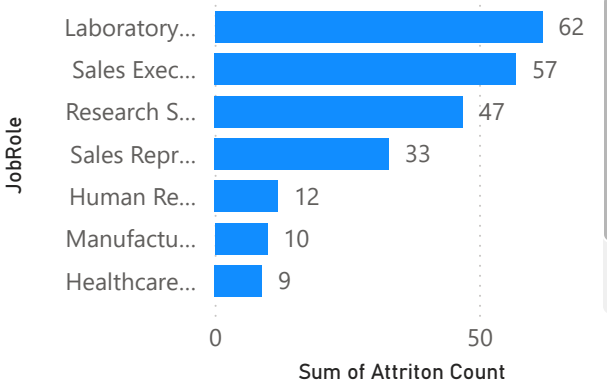
Count of Attrition by Attrition



Sum of Attriton Count by YearsAtCompany



Sum of Attriton Count by JobRole

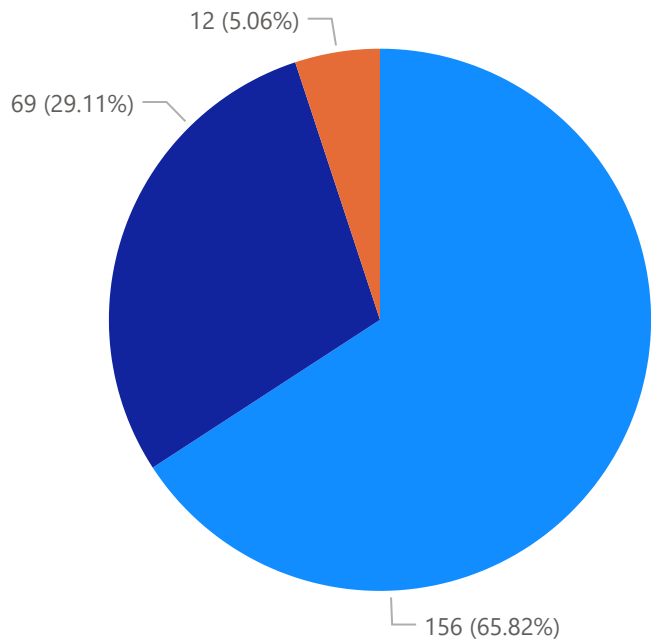


JobRole	1	2	3	4	Total
Laboratory Technician	20	8	21	13	62
Sales Executive	16	9	18	14	57
Research Scientist	13	10	15	9	47
Sales Representative	7	10	9	7	33
Human Resources	5	2	3	2	12
Manufacturing Director	2	2	4	2	10
Healthcare Representative	2	2	1	4	9
Manager	1	2	1	1	5
Research Director	0	1	1	0	2
Total	66	46	73	52	237



HR ANALYTICS ATTRITION BY TRAVEL

Sum of Attriton Count by BusinessTravel

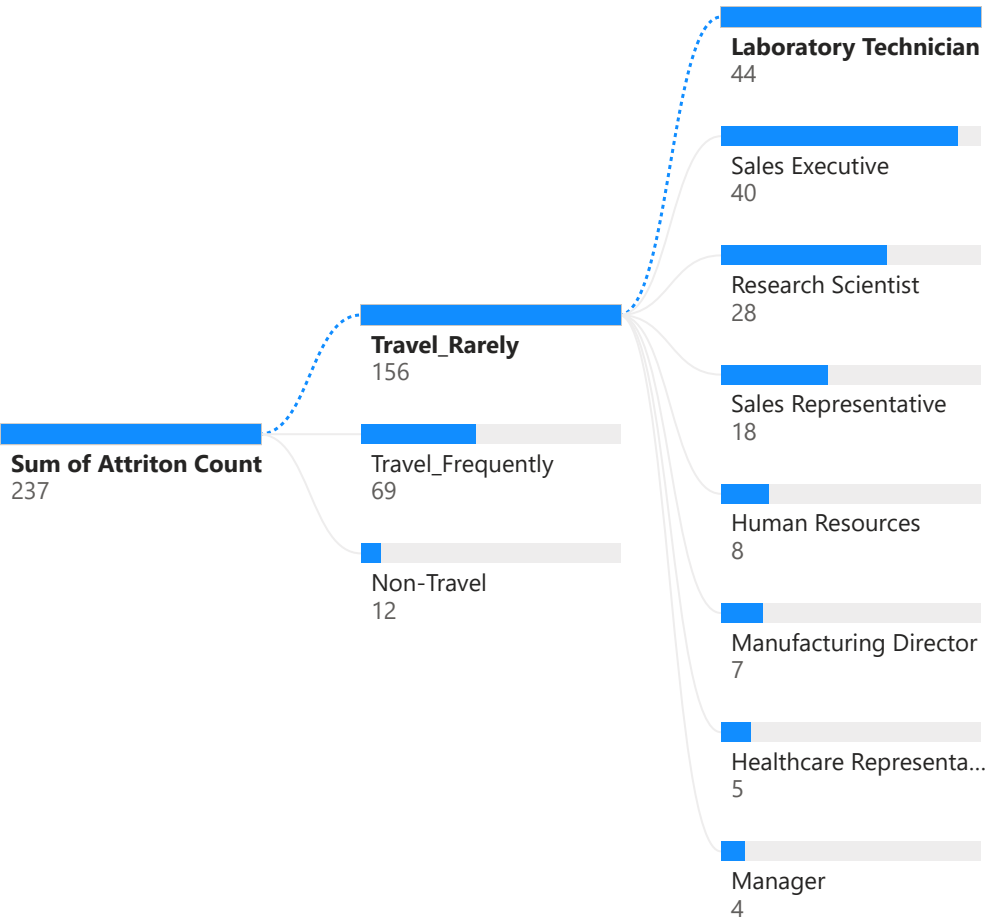


BusinessTravel

- Travel_Rarely
- Travel_Frequently
- Non-Travel

BusinessTravel x **JobRole** x

Travel_Rarely





top 5 job role by attrition rate



Showing results for Top 5 job role of HR analytics by attrition rate of those HR analytics



JobRole

Sales Representative

Laboratory Technician

Human Resources

Sales Executive

Research Scientist

0%

10%

20%

30%

40%

Attrition Rate

