

Manufacturing Analysis

Manufactured Qty
87M

Rejected Qty
525K

Processed Qty
86M

Wastage Qty
0.61%

Delivery Period

- ☒ (All)
- ☐ Early
- ☐ Late
- ☐ On Time

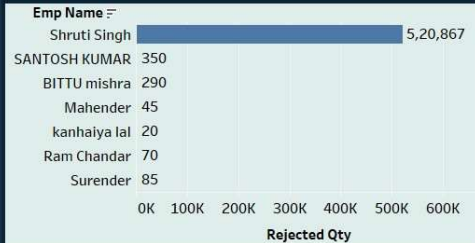
Department Type

- ☒ (All)
- ☐ Printed Labels
- ☐ Woven Labels

Top N Emp & Machine

7

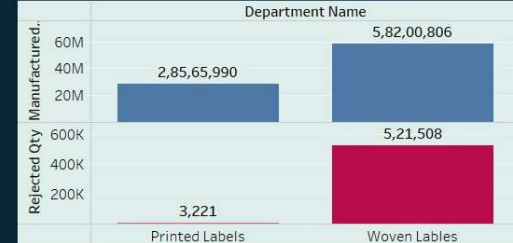
Employee Wise Rejected Qty



Machine Wise Rejected Qty



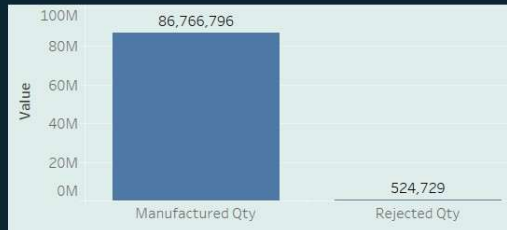
Department Wise Manufacture Vs Rejected



Production Comparison Trend



Manufacture Vs Rejected



Operation Wise Manufactured Qty

