

Erasmus in Covilha



Tomasz Zawistowski 44695

Krystian Karol Lenczewski 44694

05/01/2020

Resume

The page title is: "Erasmus in Covilha". We chose this name because it reflects very well what our website is about. We present the most important information and interesting facts that will be useful for any erasmus who wants to study in Covilha. The site contains 8 subpages, the functionalities of the project have been compacted.

Introduction

SUMMARY

1 Introduction

- 1.1 Motivation
- 1.2 Objectives.
- 1.3 Document Structure

2 Website Design

- 2.1 Website Structure
- 2.2 Storyboards
- 2.3 Layouts PC, Tablet and Mobile

3 Website Design

- 3.1 Pages and their contents
- 3.2 Colors 5 3.3 Source
- 3.4 CSS

4.Schedule

1 Introduction

The site has been created for foreign students who are / intend to come to the University da Beira Interior to study. The main assumption was a detailed description of the faculties at the university, a description of the ESN student organization that operates in Covilha. Interesting places in Covilha were presented as well as a description of this beautiful city which is Covilha. Important links have been placed on the site, which will be useful for any foreign student.

2. Website Design This section describes the structure and content of the website.

2.1 Website Structure

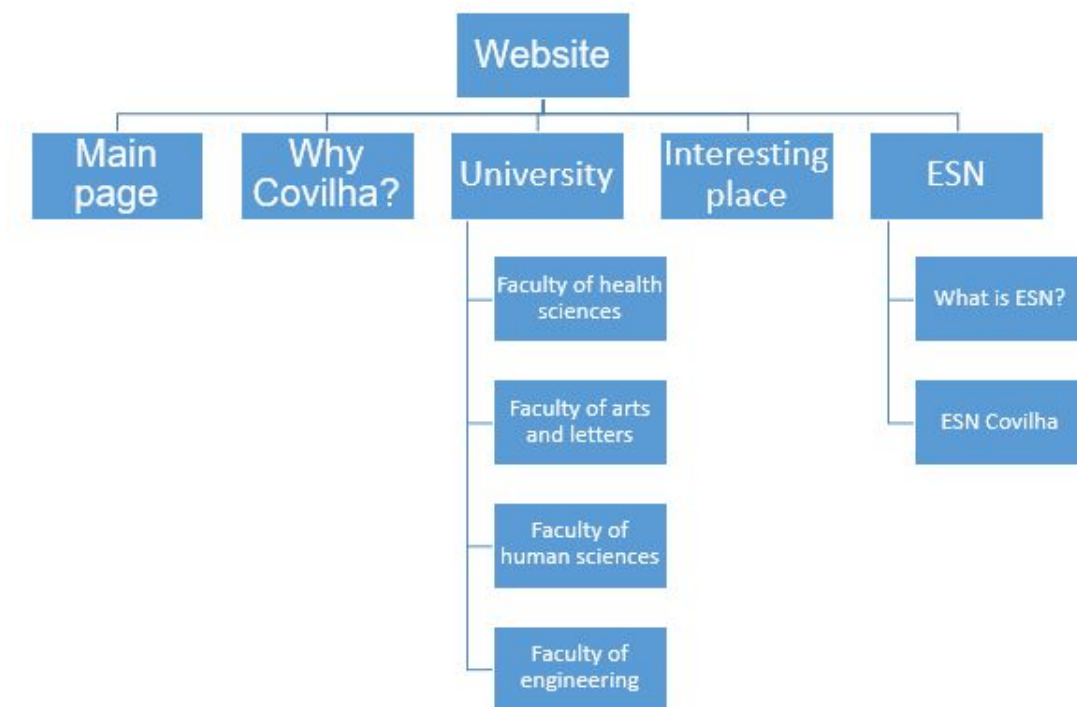


Figure 1- Website structure diagram template.

2.2 Storyboards

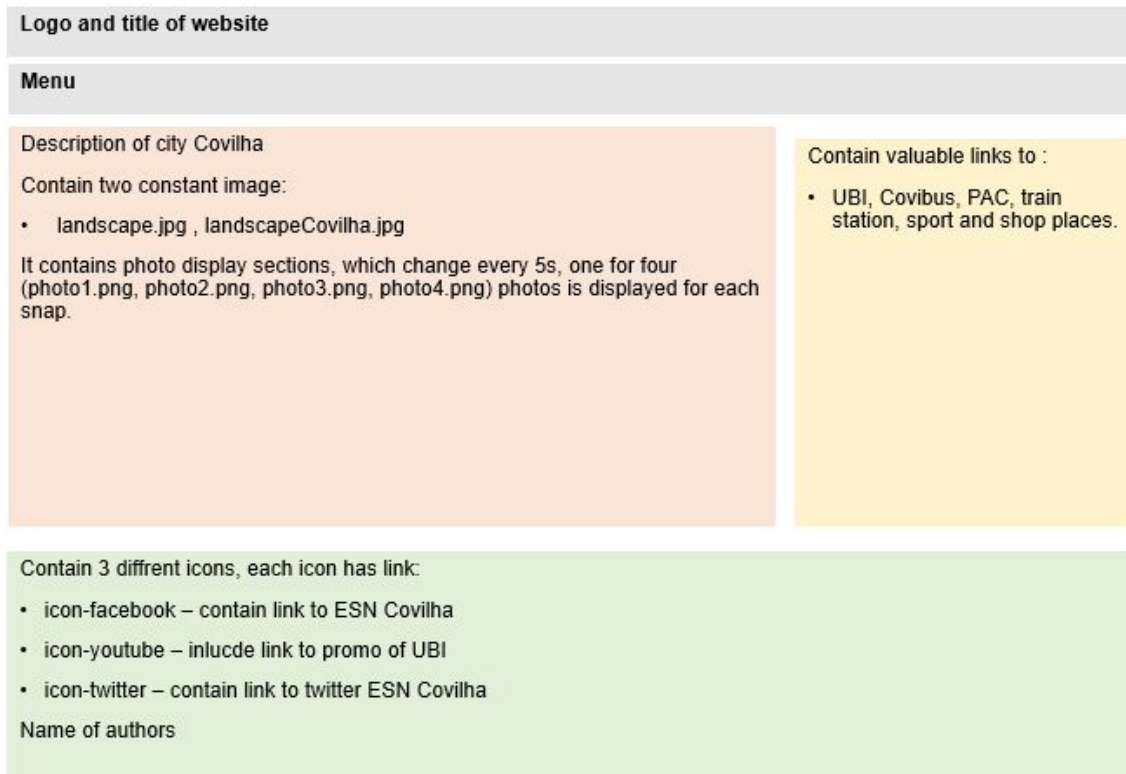


Figure 2 - Storyboard Template for Main page.

Logo and title of website

Menu

Description of why students should choose Covilha and Universidade da Beira Interior to study there.

Four main advantages have been described:

- Location
- Education and Research
- Cost of living and safety
- Sports and Culture

It contains two <iframe> elements:

- map for the location of the city.
- Video showing presentation of UBI
- there is a section where the user can add comments and comments are displayed.

- Contains name of authors

Figure 3 - Storyboard Template for Why Covilha?.

Logo and title of website

Menu

- Contains description of Faculty of Social and Human Sciences
- It has one image :healthscience.jpg

- Aside contains canvas(300x400), which displays information about available degrees and faculties in a given faculty

Names of authors

Figure 4 - Storyboard Template for Faculty of Social and Human Sciences.



Figure 5- Storyboard Template for Faculty of Arts and Letters.

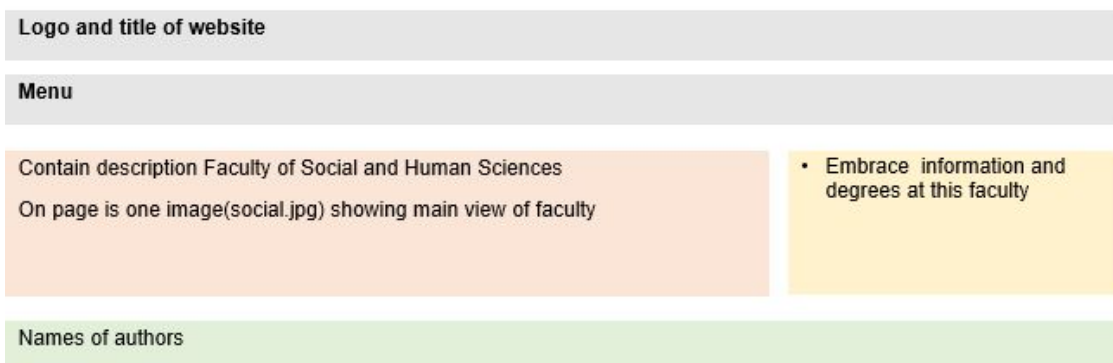


Figure 6- Storyboard Template for Faculty of Social and Human Sciences.

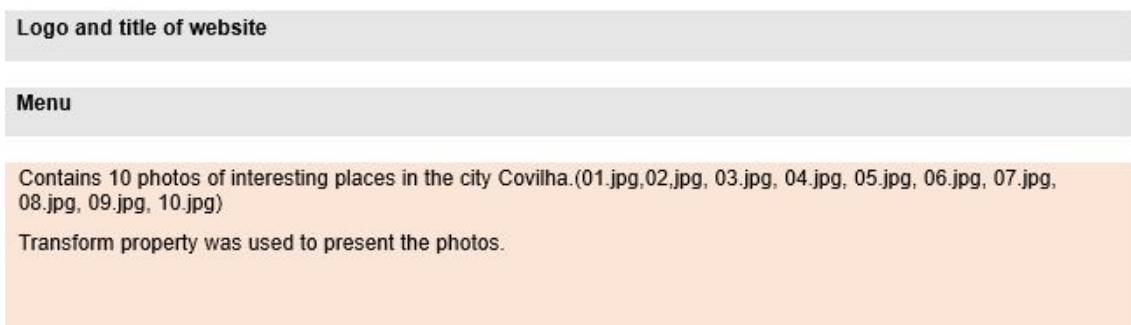


Figure 7- Storyboard Template for Interesting place.

Logo and title of website

Menu

Contain description of ESN organization :

- What is ESN
- Why every students should join to this group

One photo (esn.jpg) is included on the page

The site has an iframe element that contains video.

Contains a table made in php that shows the data retrieved from the file called: table.txt

Names of authors

Figure 8- Storyboard Template for What is ESN?.

Logo and title of website

Menu

A description of the functioning and operation of the ESN organization in Covilha.

Contains two photos (esnCovilha.jpg, forstudent.jpg) showing the building and the headquarters of the organization

Show link to facebook, youtube channel, twitter and page of ESN organization in Covilha

Names of authors

Figure 9- Storyboard Template for ESN Covilha.

2.3 Layouts PC, Tablet and Mobile

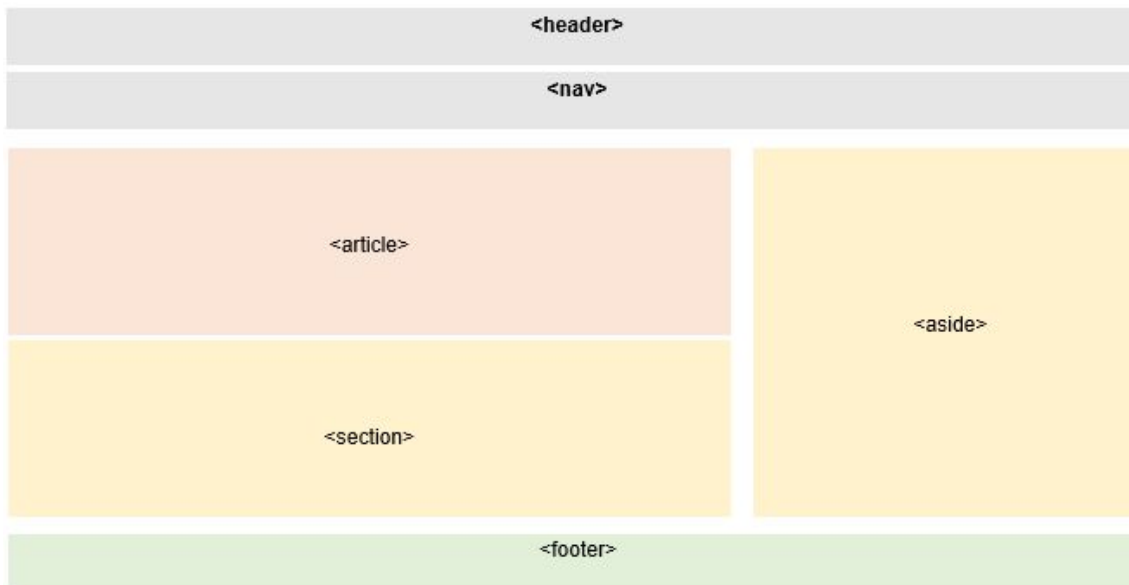


Figure 10- Layout for computers.

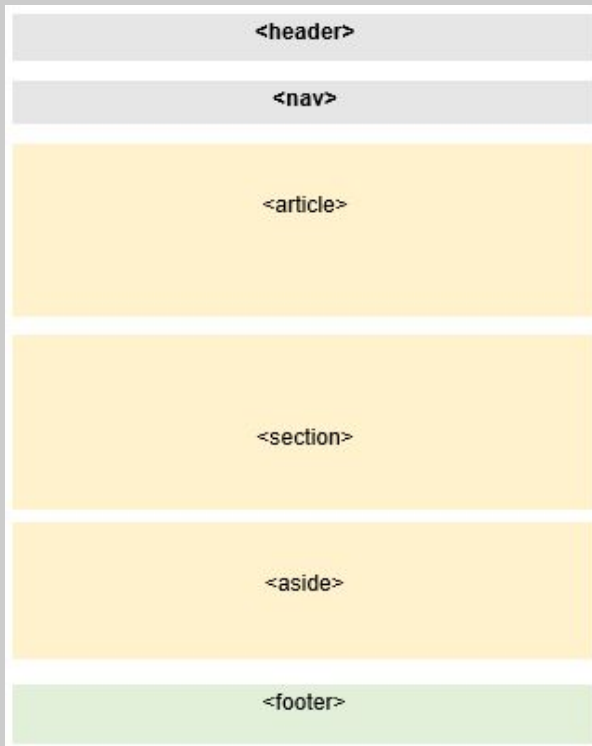


Figure 11- Layout for tablets.



Figure 12- Layout for mobile phones.

3. Website Design

3.1 Pages and their contents

	Quantity
Hyperlinks	31
Google maps	1
Image	19
Video	2
PHP Script	2
JavaScript Script	4
<iframe> element	3
<canvas> element	2

Figure 13 – Tables showing quantity of different elements and script used during creating a website.

3.2 Colors

#E4E4E5 #E4E4E5	#9B9BA3 #9B9BA3	#555671 #555671	#202157 #202157	#07094C #07094C
--------------------	--------------------	--------------------	--------------------	--------------------

Black text is recommended for use on light backgrounds, and white text on dark backgrounds. We choose that pallet of colors because they are not disturbing, dark colors are useful while reading content in the night.

3.3 Source

Type of font-family: 'Open Sans', sans-serif;

3.4 CSS

Semantic elements:

<article>, <aside>, <footer>, <header>, <main>, <nav>, <section>

Types of selectors:

- p{ } ,
- #topnav(id selector),
- .menu(class selector),
- .photo1,.photo2,.photo3,.photo4,.photo5,.photo6,.photo7,.photo8,.photo9,photo10{ }
(grouping the selectors),
- a:link, a:visited, a:hover, a:active,
- .menu li, .menu li:hover ul

Properties:

margin, background-color, color, font-family, font-size, font-weight, text-align, text-transform, letter-spacing, margin-top, margin-bottom, display, justify-content, padding, position, top, visibility, opacity, border-left, padding-bottom, border-radius, height, width, transition, transform, z-index

4 Schedule

Include a schedule of activities (design, content development, and website design), where you should account for the number of hours it took to complete each activity, as exemplified in Figure 4.

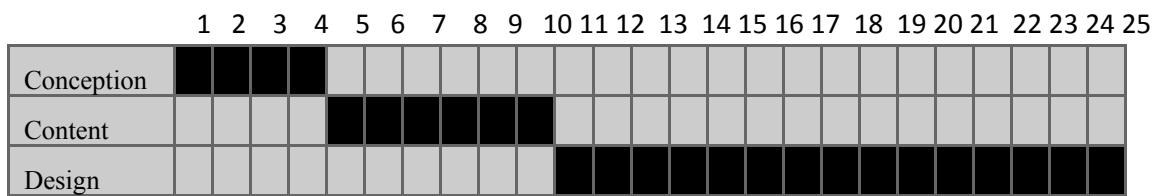


Figure 14- Schedule, exemplifying the effort (in hours) spent on the various project activities.