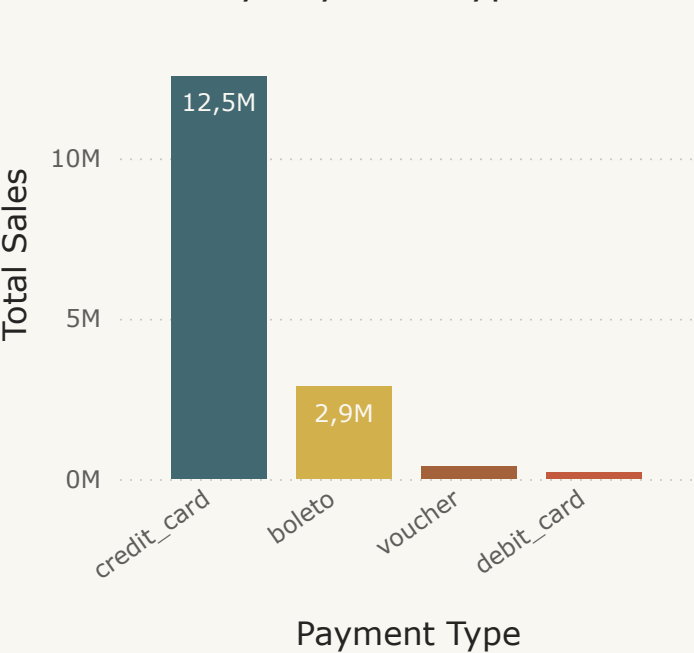


# Brazilian E-Commerce Breakdown - Sales

Total Sales by Year and Month - Drill



Total Sales by Payment Type



16,01M

Total Sales

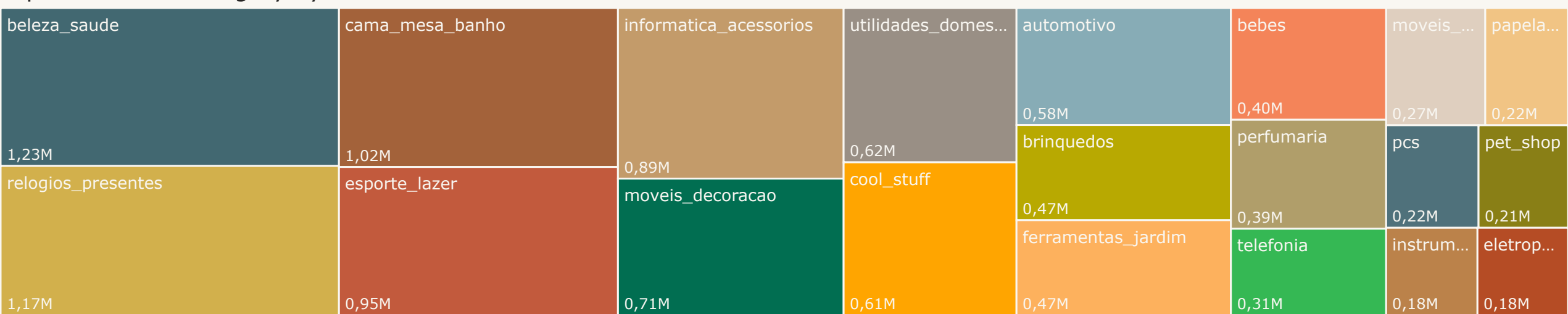
96K

Total Number of Orders

165,94

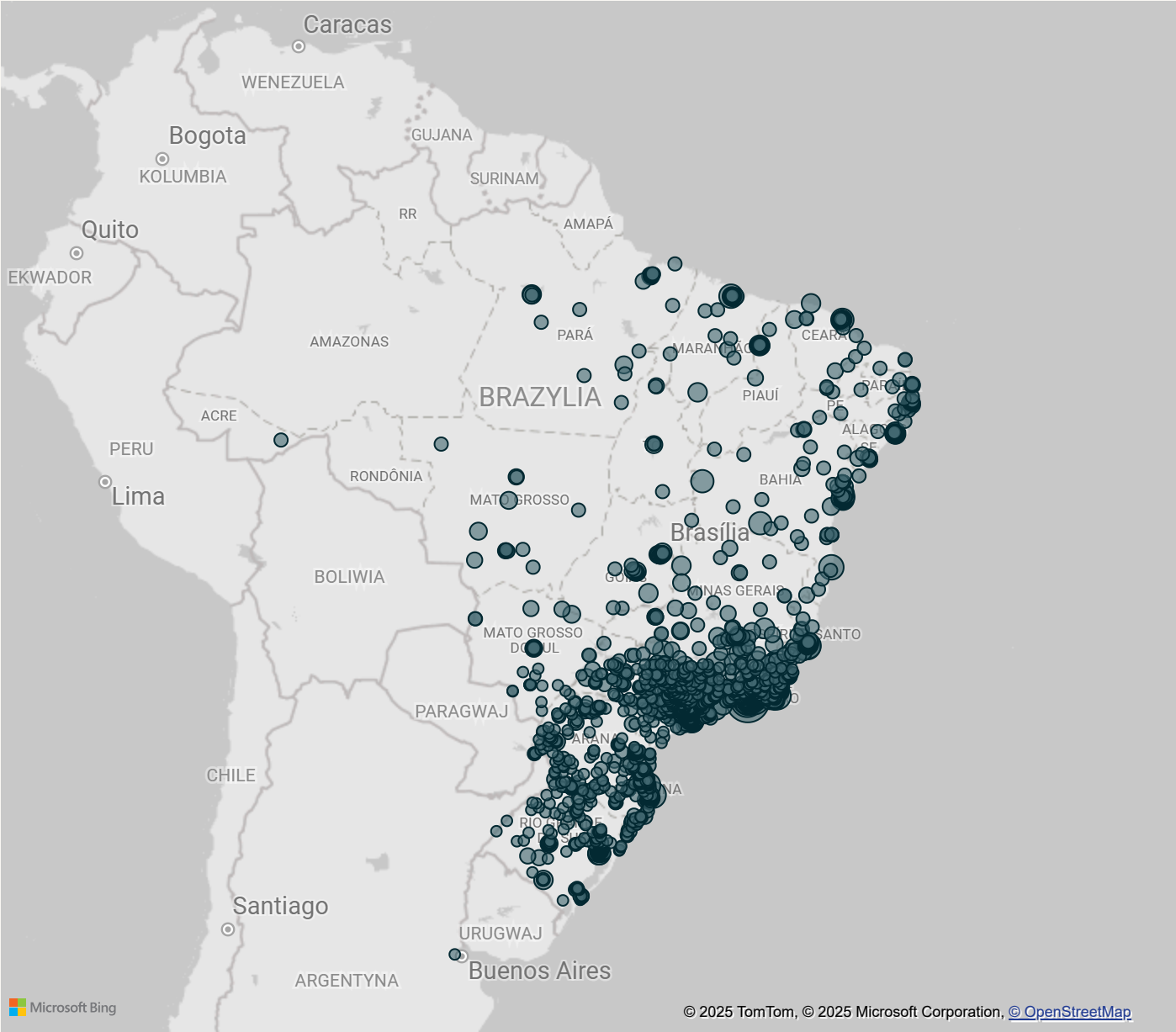
Avg Orders Value

Top 20 Product Category by Total Sales



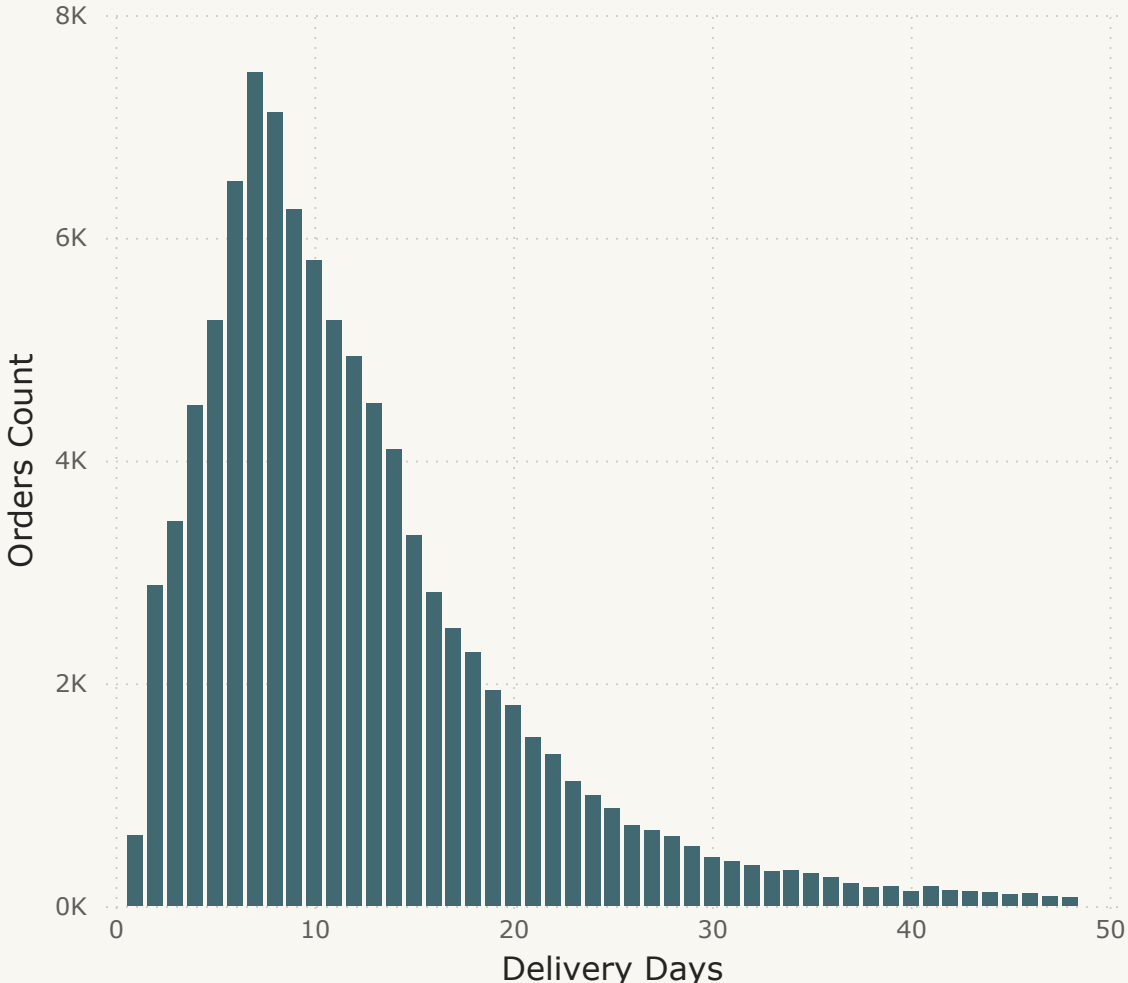
# Brazilian E-Commerce Breakdown - Delivers

Late Orders by Geolocation

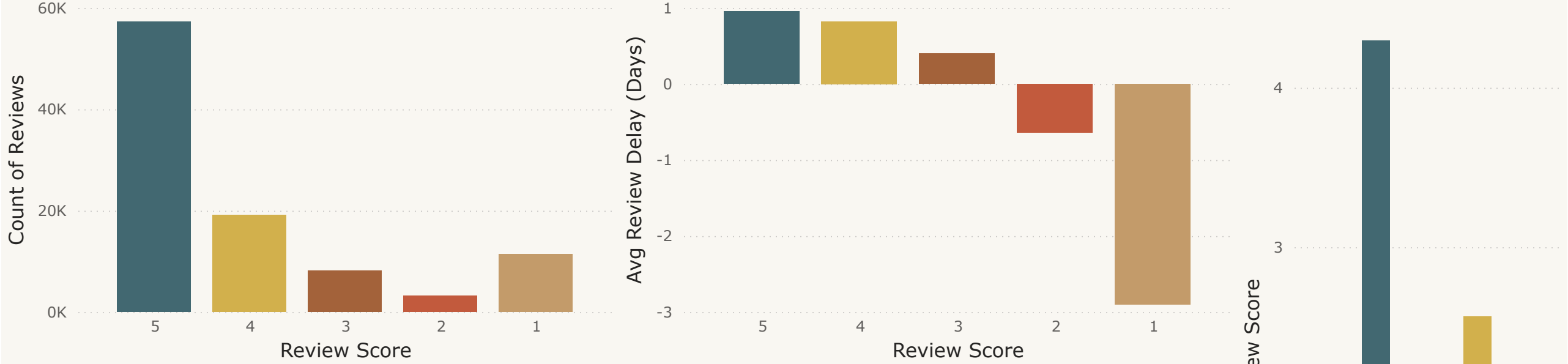


12,50  
AvgDeliveryDays

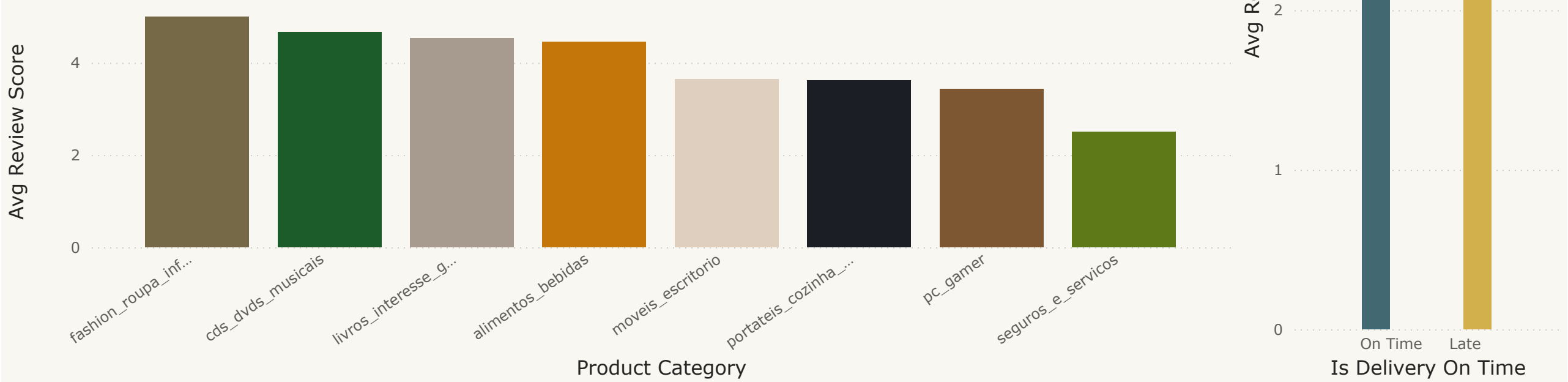
0,92  
OnTimeDeliveryRate



# Brazilian E-Commerce Breakdown - Reviews

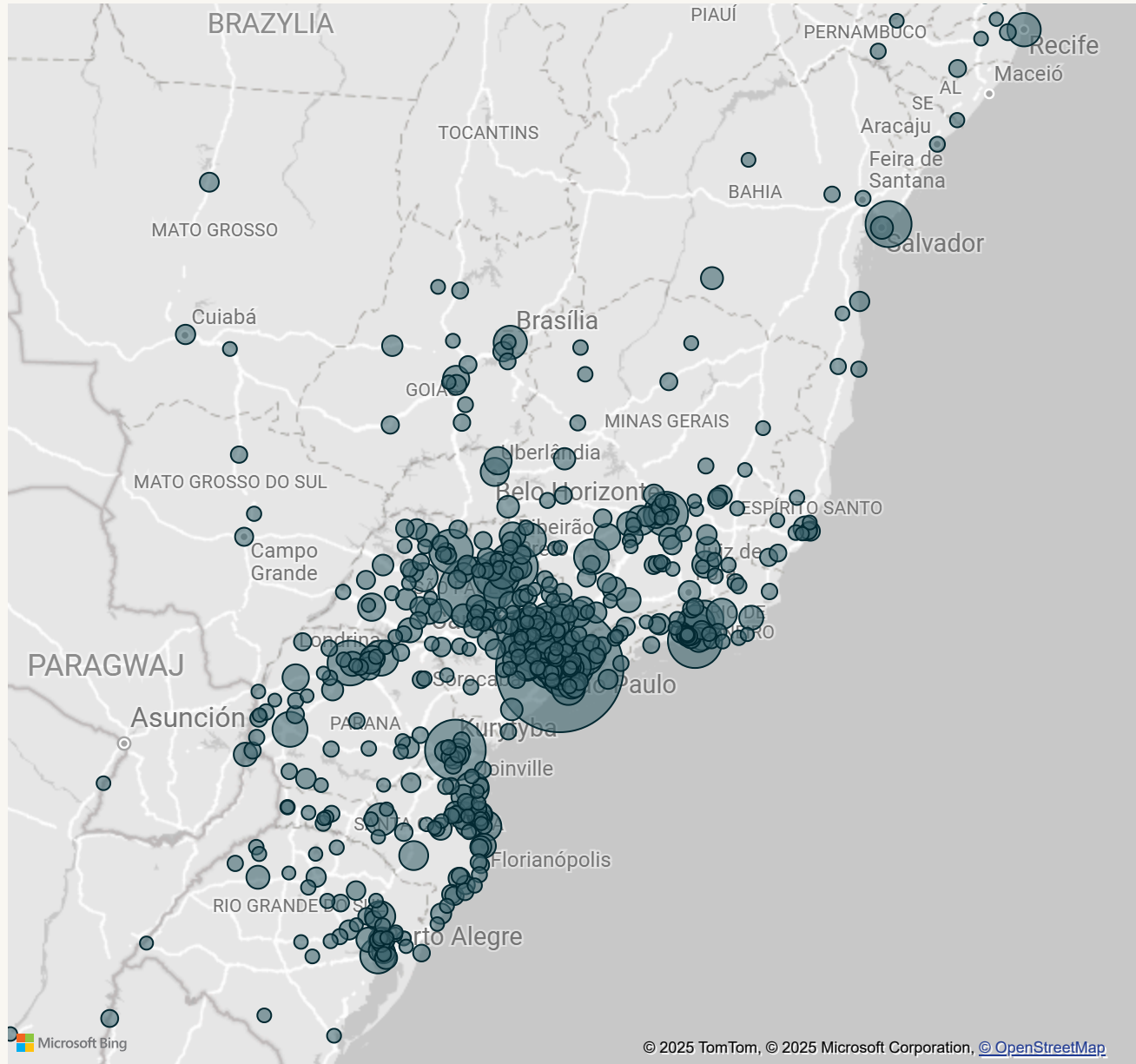


Top 4 and Worst 4 Product Category by Avg Review Score



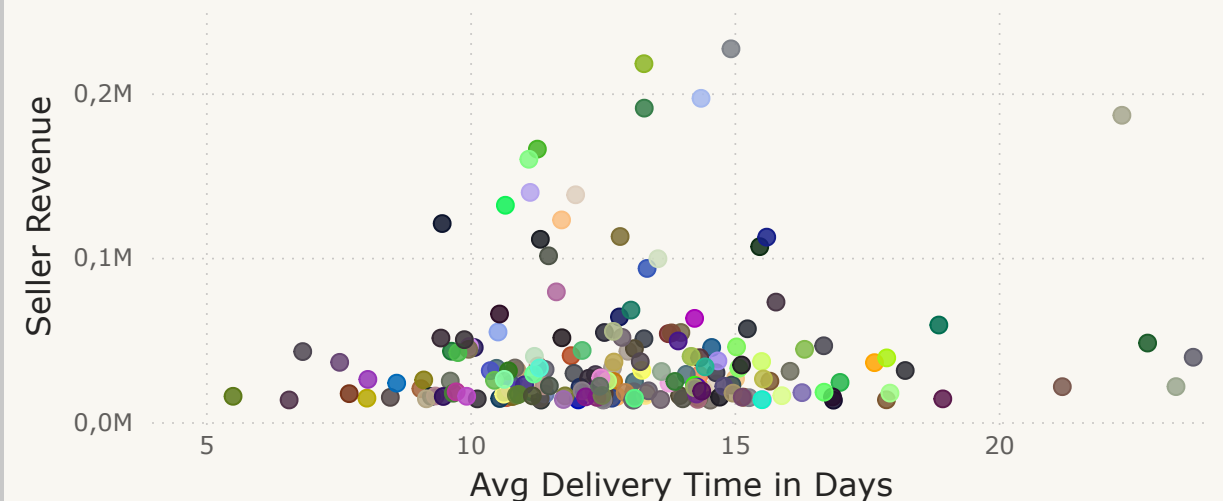
# Brazilian E-Commerce Breakdown - Sellers

## Sellers by Revenue



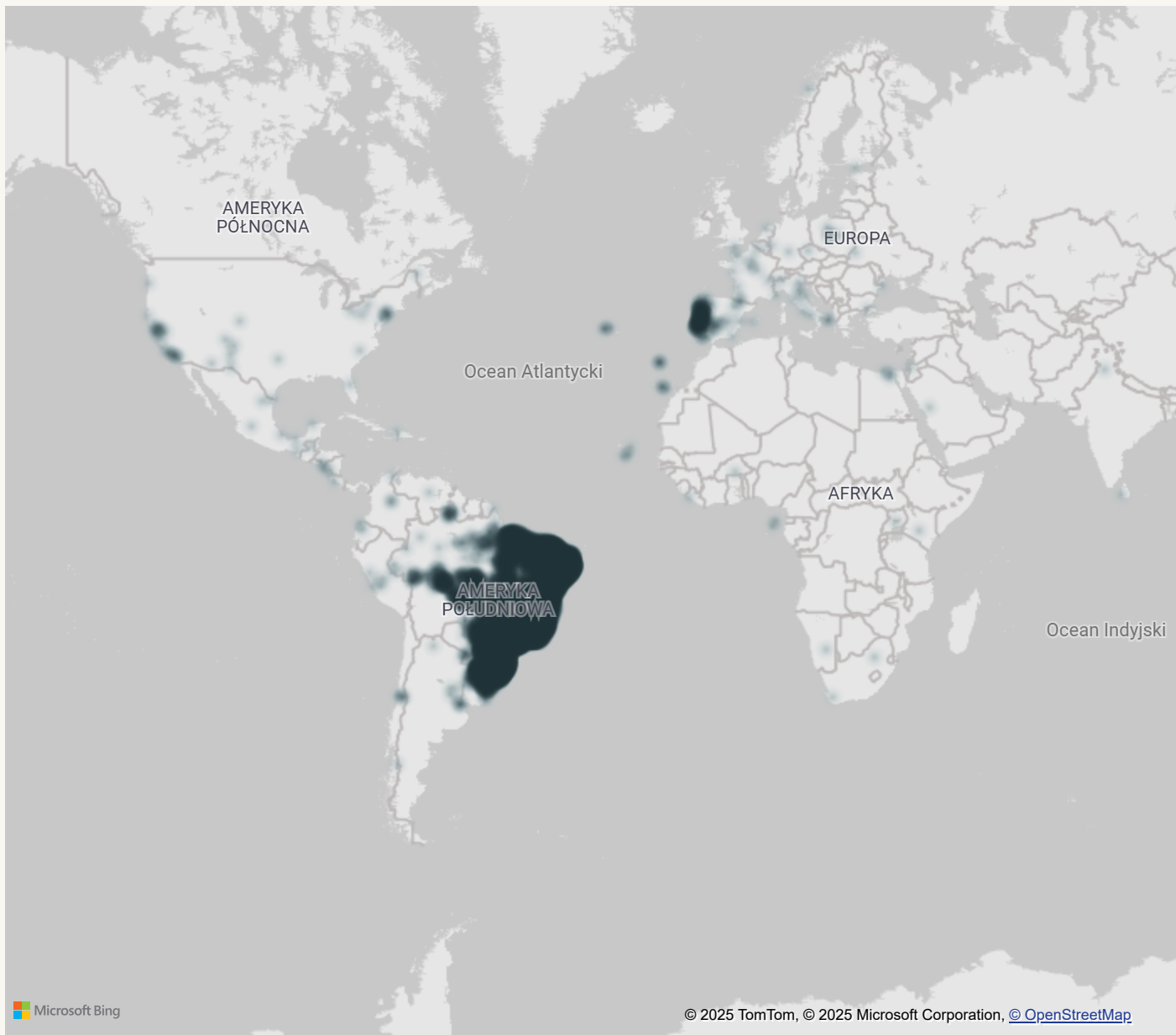
## Top 15 Sellers by Revenue

Seller ID	City	State	Revenue
4869f7a5dfa277a7dca6462dcf3b52b2	guariba	SP	226 987,93
53243585a1d6dc2643021fd1853d8905	lauro de freitas	BA	217 940,44
4a3ca9315b744ce9f8e9374361493884	ibitinga	SP	196 882,12
fa1c13f2614d7b5c4749cbc52fecda94	sumare	SP	190 917,14
7c67e1448b00f6e969d365cea6b010ab	itaquaquetuba	SP	186 570,05
7e93a43ef30c4f03f38b393420bc753a	barueri	SP	165 981,49
da8622b14eb17ae2831f4ac5b9dab84a	piracicaba	SP	159 816,87
7a67c85e85bb2ce8582c35f2203ad736	sao paulo	SP	139 658,69
1025f0e2d44d7041d6cf58b6550e0bfa	sao paulo	SP	138 208,56
955fee9216a65b617aa5c0531780ce60	sao paulo	SP	131 836,71
46dc3b2cc0980fb8ec44634e21d2718e	rio de janeiro	RJ	122 911,37
6560211a19b47992c3666cc44a7e94c0	sao paulo	SP	120 702,83
620c87c171fb2a6dd6e8bb4dec959fc6	petropolis	RJ	112 821,20
7d13fca15225358621be4086e1eb0964	ribeirao preto	SP	112 436,18
5dceca129747e92ff8ef7a997dc4f8ca	santa barbara d´oeste	SP	111 126,73
Total			2 334 798,31



# Brazilian E-Commerce Breakdown - Customers

Customer by Total Sale



Top 15 Customers

Customer ID	City	State	Sales
1617b1357756262bfa56ab541c47bc16	rio de janeiro	RJ	13 664,08
ec5b2ba62e574342386871631fafd3fc	vila velha	ES	7 274,88
c6e2731c5b391845f6800c97401a43a9	campo grande	MS	6 929,31
f48d464a0baaea338cb25f816991ab1f	vitoria	ES	6 922,21
3fd6777bbce08a352fddd04e4a7cc8f6	marilia	SP	6 726,66
05455dfa7cd02f13d132aa7a6a9729c6	divinopolis	MG	6 081,54
df55c14d1476a9a3467f131269c2477f	araruama	RJ	4 950,34
24bbf5fd2f2e1b359ee7de94defc4a15	maua	SP	4 764,34
3d979689f636322c62418b6346b1c6d2	joao pessoa	PB	4 681,78
1afc82cd60e303ef09b4ef9837c9505c	sao paulo	SP	4 513,32
cc803a2c412833101651d3f90ca7de24	niteroi	RJ	4 445,50
926b6a6fb8b6081e00b335edaf578d35	brasilia	DF	4 194,76
35a413c7ca3c69756cb75867d6311c0d	bom jesus do galho	MG	4 175,26
e9b0d0eb3015ef1c9ce6cf5b9dcbee9f	nova lima	MG	4 163,51
3be2c536886b2ea4668eced3a80dd0bb	belem	PA	4 042,74
Total			87 530,23

