

Rajd Flak Stalowy-Zdrój

Jeśli nie zaznaczono inaczej,
domyślnie trasa wiedzie drogą
główną lub na wprost.

135
Km

118 Km
Fuel Range

55
Waypoints

Start: Ośrodek Wczasowo-
Rehabilitacyjny Stalowy Zdrój, Duszniki
Zdrój

Finish: Ośrodek Wczasowo-
Rehabilitacyjny Stalowy Zdrój, Duszniki
Zdrój

WARNING!!!

This route may be dangerous. Follow
this route at your own risk.

Conditions change over time. Route
leads to remote areas many miles
from help. This is not a "closed"
course. The route crosses and travels
on public roads and highways where
other vehicles, pedestrians, and
animals may be present. Some
hazards are identified here, for
illustration purposes only, but most
hazards are not identified or marked.
Information provided is approximate,
and should not be considered precise.
Obey all laws and use caution at all
times. If signs, maps, or other
indicators suggest the route travels
into closed, illegal, private property, or
otherwise restricted areas, this
roadbook should not be followed into
such areas.

Rally Navigator is not responsible for
the accuracy or safety of this route.



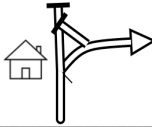


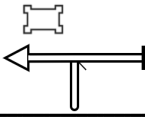

FOR PERSONAL USE
ONLY


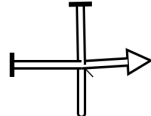
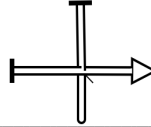
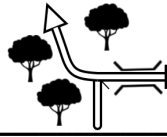
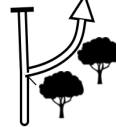
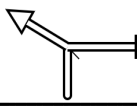

krzysztof@hajdamowicz.i
nfo

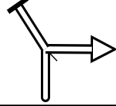


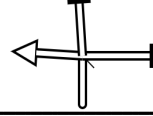


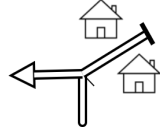
NOT FOR COMMERCIAL
USE

Rally Navigator Page 1 Rajd Flak Stalowy-Zdrój		
1	0,00	
0,00		
2	0,04	
0,04		
3	3,40	
3,44		
4	2,87	
6,31		
5	1,17	
7,48		
6	0,98	
8,46		
7	0,18	
8,64		

Rally Navigator Page 2 Rajd Flak Stalowy-Zdrój		
8	0,42	
9,06		
9	0,54	
9,60		
10	0,46	
10,06		
11	0,69	
10,75		
PK Zamek. Wykonaj zadanie i zawróć		
12	0,70	
11,45		
13	0,44	
11,89		
14	1,38	
13,27		

15	1,01	
14,28		
16	0,55	
14,83		
17	0,52	
15,35		
18	0,91	
16,26		
Orlen po prawej stronie		
19	0,57	
16,83		
20	17,14	
33,97		
21	0,11	
34,08		

22	0,45	
34,53		
23	0,42	
34,95		
24	1,65	
36,60		
25	0,93	
37,53		
26	0,91	
38,44		
27	0,65	
39,09		
28	5,09	
44,18		

29	4,48	
48,66		
30	1,80	
50,46		
31	1,45	
51,91		
PK Zamek. Wykonaj zadanie i jedź dalej		
32	6,71	
58,62		
33	0,87	
59,49		
34	7,34	
66,83		
PK Pole Biwakowe. Wykonaj zadanie i skręć w prawo. Granica Państwa.		
35	0,26	
67,09		

Rally Navigator Page 6

Rajd Flak Stalowy-Zdrój

36	7,38	
74,47		
Rondo, pierwszy zjazd		
37	5,13	
79,60		
38	0,30	
79,90		
39	2,36	
82,26		
40	0,19	
82,45		
41	3,54	
85,99		
PK Zapora. Po zrobieniu zadania jedź dalej		
42	0,57	
86,56		

Rally Navigator Page 7

Rajd Flak Stalowy-Zdrój

43	2,47	
89,03		
44	2,99	
92,02		
45	1,04	
93,06		
46	4,02	
97,08		
47	0,56	
97,64		
48	5,40	
103,04		
49	0,19	
103,23		

Rally Navigator Page 8

Rajd Flak Stalowy-Zdrój

50	15,90	
119,13		
51	0,15	
119,28		
Granica Państwa		
52	0,07	
119,35		
53	9,24	
128,59		
54	6,00	
134,59		
55	0,03	
134,62		