

# ECOMMERCE SALES DASHBOARD

438K

Sum of Amount

5615

Sum of Quantity

37K

Sum of Profit

121K

Sum of AOV

State

All

Qtr 1

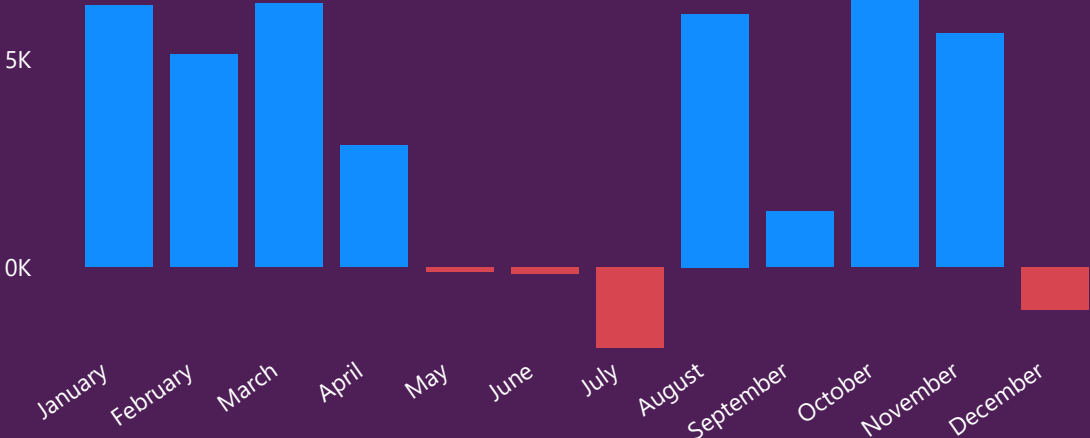
Qtr 2

Qtr 3

Qtr 4

Profit by Month

Sum of Profit



Month

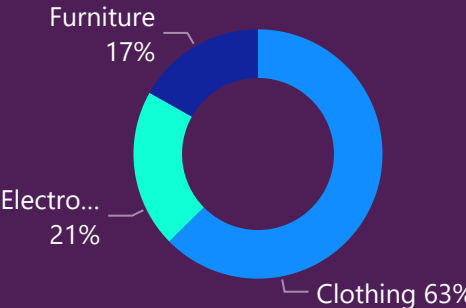
Sum of Amount by State

State



0.0M 0.1M  
Sum of Amount

Sum of Quantity by Category



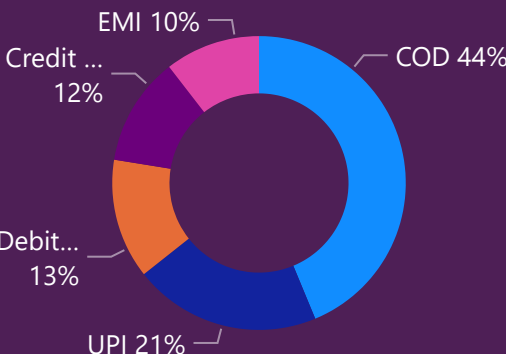
Sum of Amount by CustomerName

Sum of Amount




CustomerName

Sum of Quantity by PaymentMode



Sum of Profit by Sub-Category

Sub-Category



0K 5K  
Sum of Profit