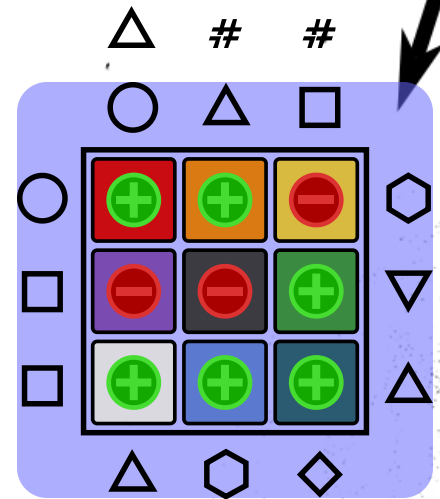
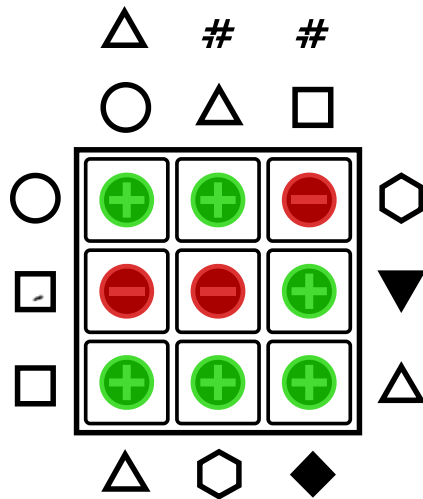
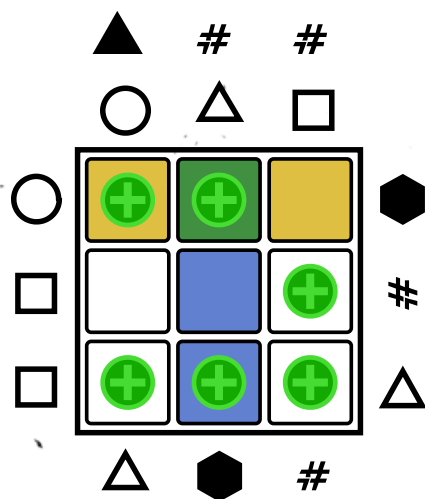
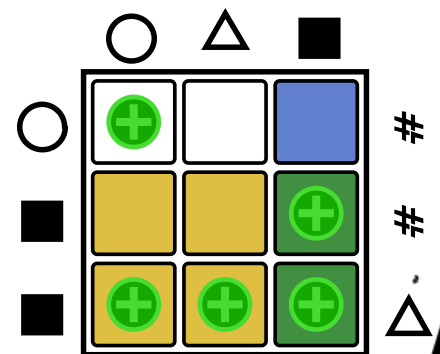
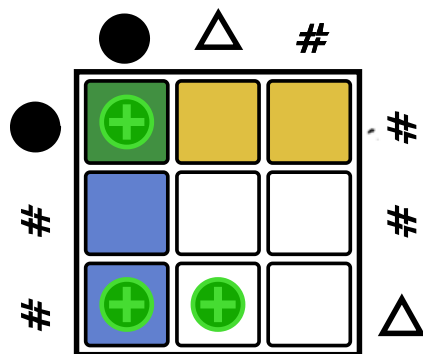
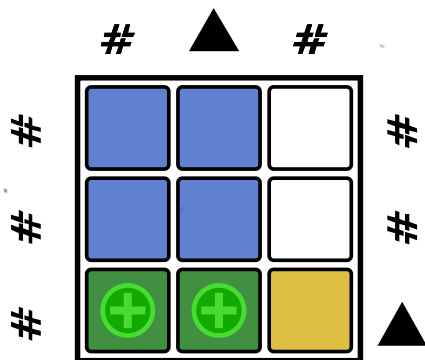

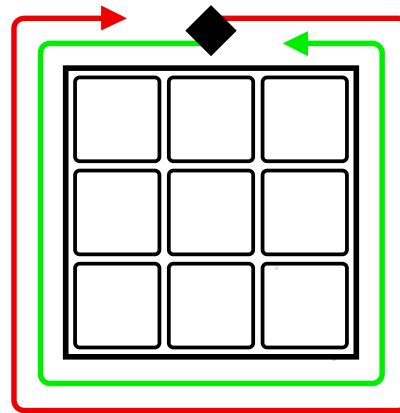


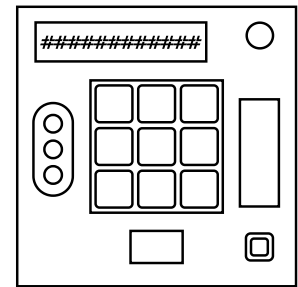

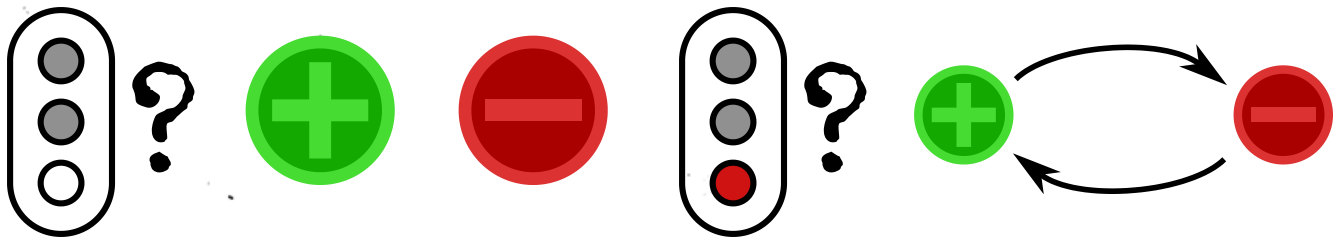


On the Subject of Technical Keypad

Unfortunately, our writers at KTaNE Inc. are currently on strike, so we are only able to provide visual aids defusing this module. In any case, follow the directions and examples below. Good luck.





	1	2	3	4	5	6	7	8	9	
1	G	Y	T	B		O	P	R		1
2	R	O	Y	G	T		B	P		2
3	Y	P	B	T	O	R			G	3
4		R	O	Y		T	G	B	P	4
5	T		G	P	Y	B	O		R	5
6	O	G	P		R		T	Y	B	6
7		B		O	P	G	R	T	Y	7
8	B			R	G	P	Y	O	T	8
9	P	T	R		B	Y		G	O	9
	1	2	3	4	5	6	7	8	9	

