

SALES PERFORMANCE

Total Revenue

6M

Total Profit

2M

Total Quantity Sold

13K

Profit Margin (%)

26.05

Category

All

Year

All

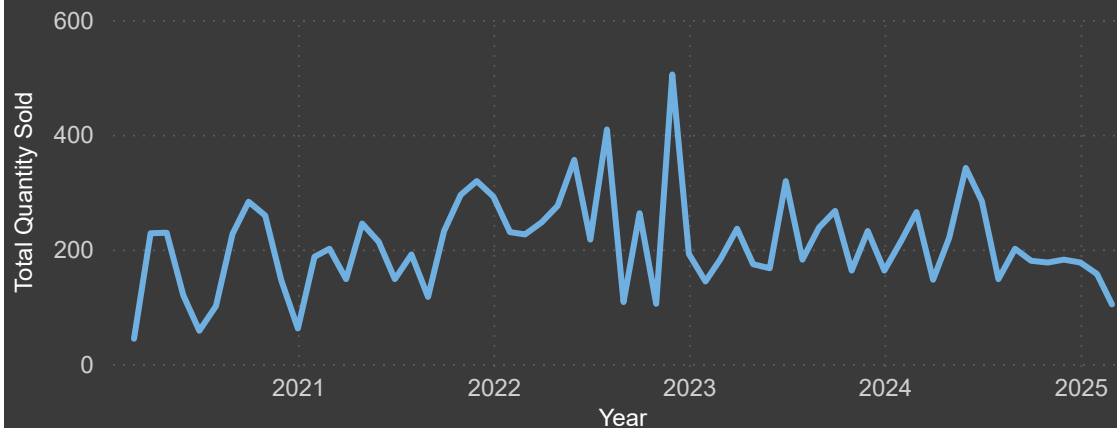
State

All

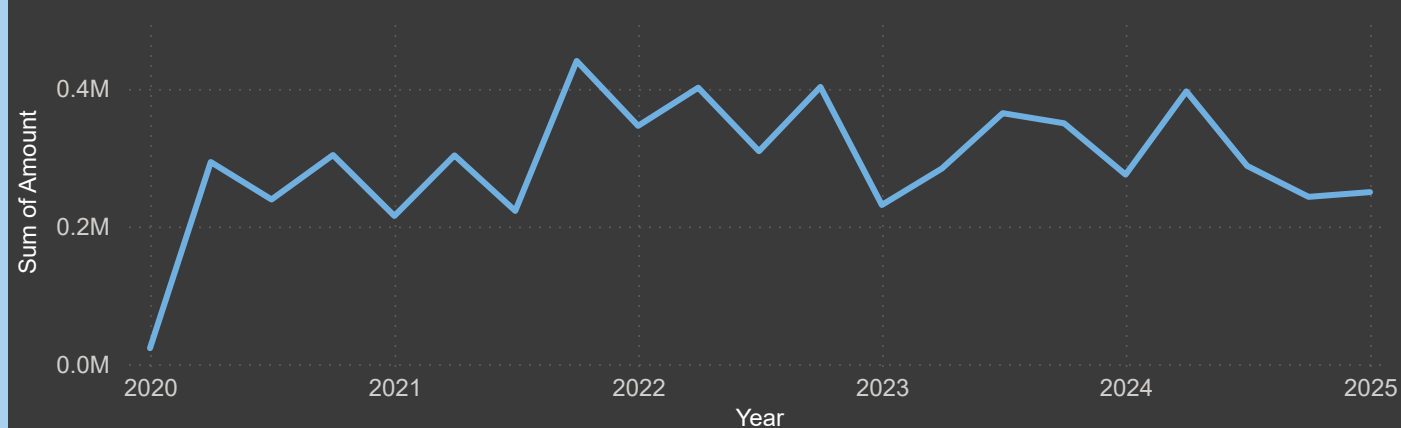
Month

All

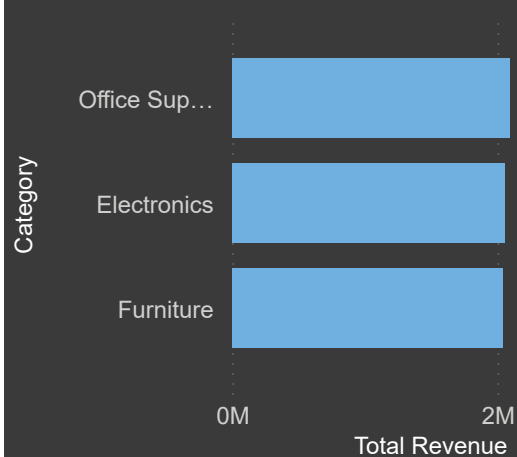
Quantity Sold Over Time



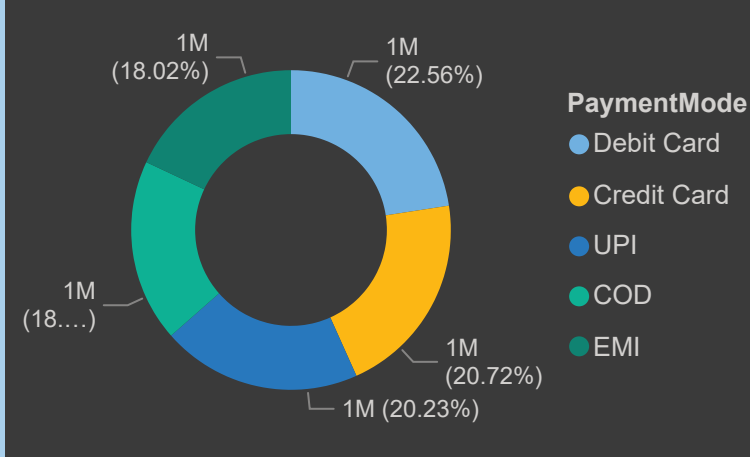
Revenue Growth Over Time



Total Revenue by Category



Total Revenue by PaymentMode



CustomerName	Sum of Amount	Sum of Profit	Year	Quarter	Month	Day
Aaron Dunn	7644	2428	2022	Qtr 1	January	20
Abigail Brown	3522	898	2022	Qtr 1	January	14
Adam James	8769	3178	2023	Qtr 1	January	20
Alisha Saunders	8649	2631	2024	Qtr 1	January	10
Amy Williams	3423	804	2024	Qtr 1	January	24
Ashley Freeman	5410	2456	2022	Qtr 1	January	4
Becky Hodges	8111	1605	2023	Qtr 1	January	28
Bethany Harrison	3265	1390	2024	Qtr 1	January	17
Brandon Alvarado	714	232	2023	Qtr 1	January	18
Brandon Anderson	706	197	2022	Qtr 1	January	2
Brian Young	3661	436	2023	Qtr 1	January	26
Brittany Jenkins	8765	2812	2023	Qtr 1	January	12
Total	6182639	1610697				