

Credit Card Transaction Report

Select Quarter

Q4

Q3

Q2

Q1

Select Week

All

Choose Card Type

Gold

Silver

Blue

Platinum

Salary Group

Low

Med

High

Select Gender

F

M

Revenue

57M

Intereset

8.0M

Transaction

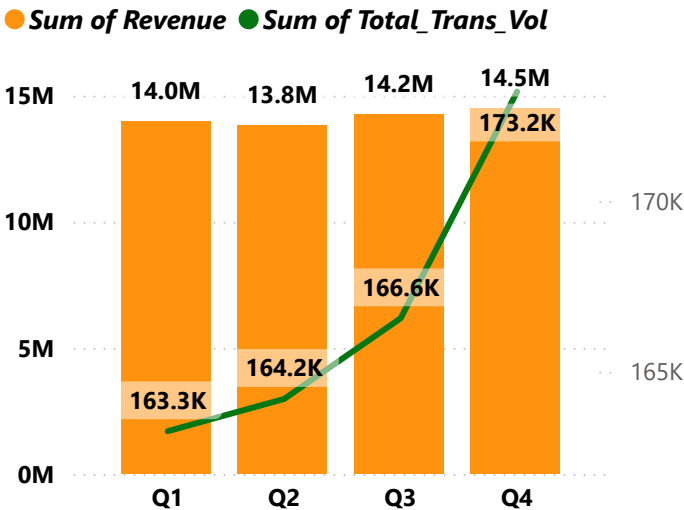
46M

Count

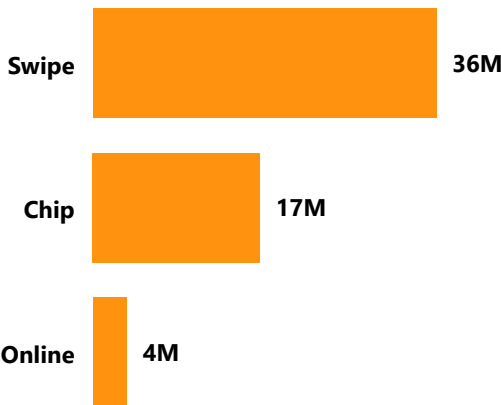
667K

Card_Category	Sum of Revenue	Sum of Total_Trans_Amt	Sum of Interest_Earned
Blue	4,71,88,611.62	37840749	66,14,172.62
Gold	25,33,682.16	2091362	3,84,755.16
Platinum	11,35,608.05	953314	1,61,629.05
Silver	56,59,108.98	4647596	8,21,922.98
Total	5,65,17,010.81	45533021	79,82,479.81

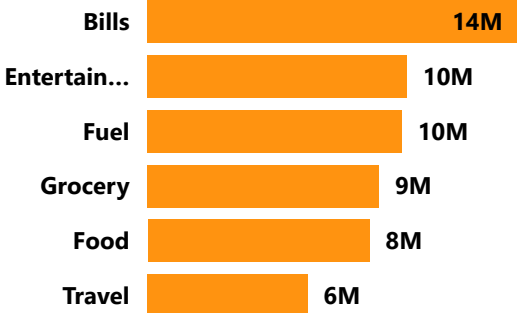
QTR Revenue and total Trans Count



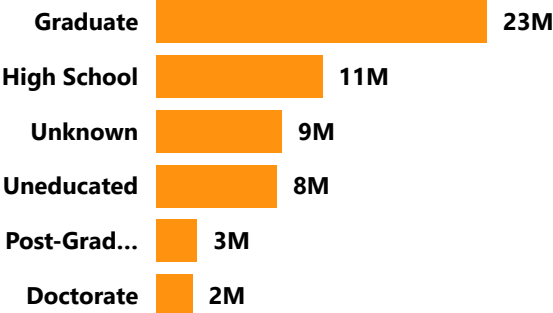
Sum of Revenue by Use Chip



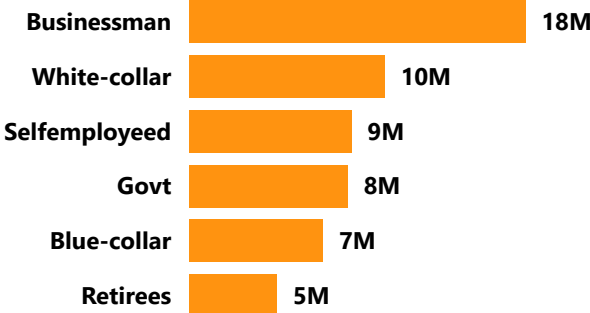
Sum of Revenue by Exp Type



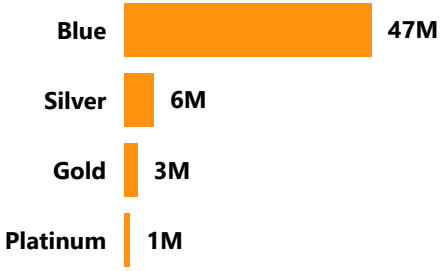
Sum of Revenue by Education_Level



Sum of Revenue by Customer_Job



Sum of Revenue by Card_Category



Credit Card Customer Report

Choose Card Type

Gold

Silver

Blue

Platinum

Select Quarter

Q4

Q3

Q2

Q1

Salary Group

Low

Med

High

Select Week

All



CSS

3.19

Revenue

57M

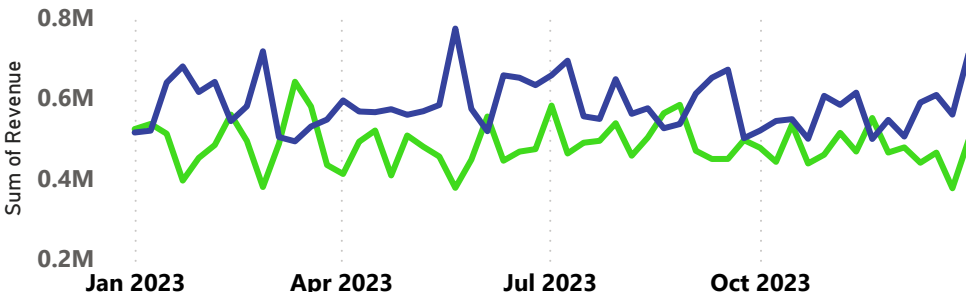
Income

588M

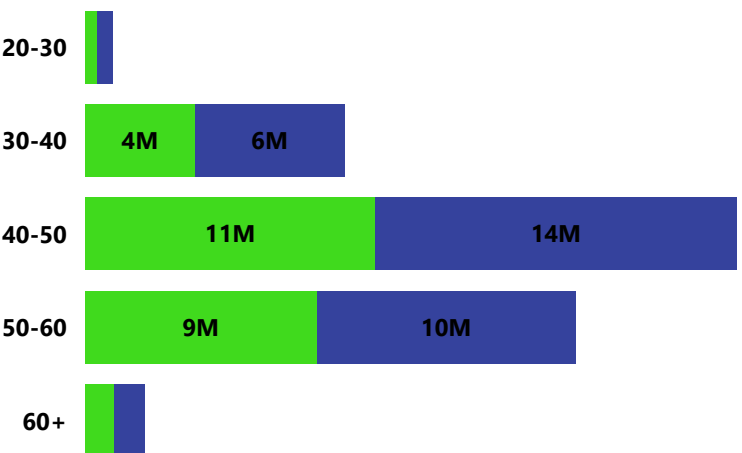
Intereset

8.0M

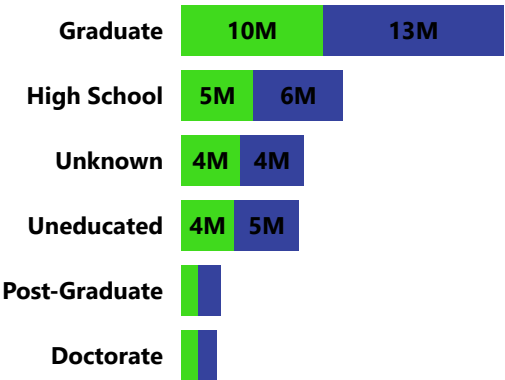
Revenue by Week



Sum of Revenue by Age Group and Gender




Sum of Revenue by Education_Level and Gender

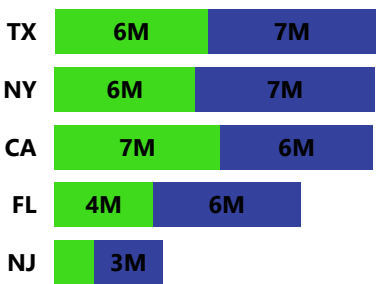


Customer_Job	Sum of Revenue	Sum of Interest_Earned	Sum of Income
Blue-collar	70,40,606.42	9,67,751.42	73516911
Businessman	1,76,97,472.01	25,84,604.01	190350431
Govt	83,35,533.84	11,82,230.84	90834727
Retirees	46,17,448.22	6,41,692.22	49619308
Selfemployeed	85,42,826.40	11,41,510.40	77659931
White-collar	1,02,83,123.92	14,64,690.92	105618475
Total	5,65,17,010.81	79,82,479.81	587599783

Sum of Revenue by Income Group and Gender



Sum of Revenue by top 5 States



Sum of Revenue by Marital_Status and Gender

