

HR ANALYTICS DASHBOARD

Human Resources

Research & Development

Sales

Gender Ratio

Male

Female

Count of Employees

1410

Attrition

229

Attrition Rate

16.2%

Average Age

37

Average Salary

6.5K

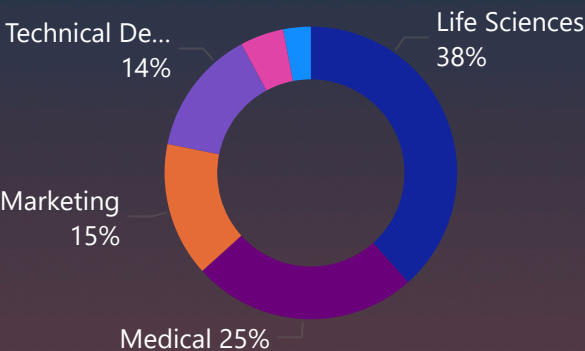
Average Years

7.1

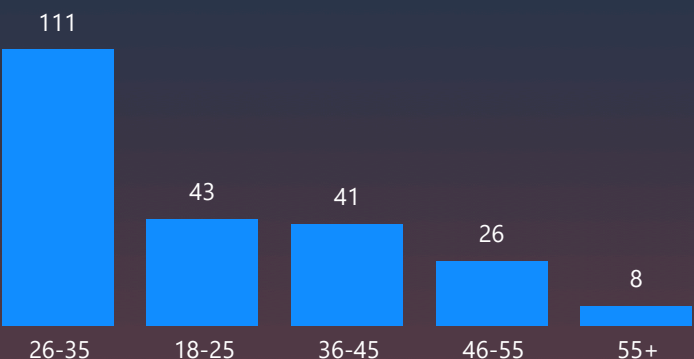
136

76

Attrition by Education



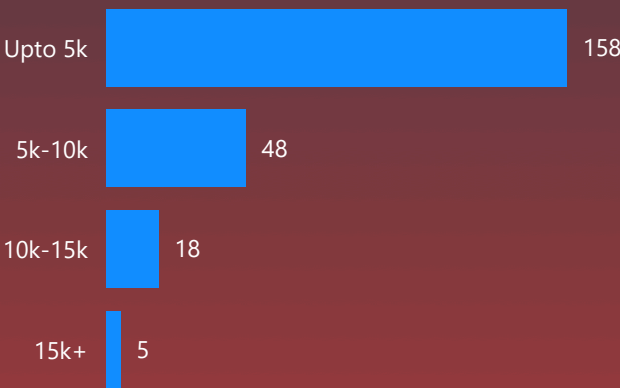
Attrition by Age



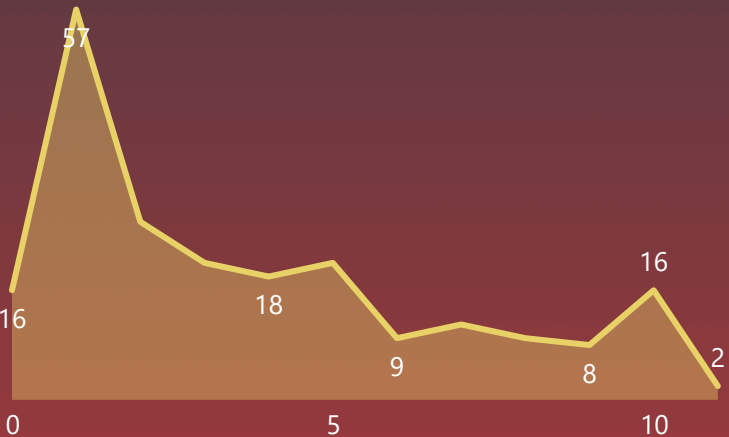
Attrition by Job Role



Attrition by Salary Slab



Attrition by Years at Company



Job Satisfaction By Role

JobRole	1	2	3	4	Total
Healthcare Representative	2	2	1	4	9
Human Resources	5	2	3	2	12
Laboratory Technician	18	8	21	13	60
Manager	1	2	1	1	5
Manufacturing Director	2	2	3	2	9
Research Director	0	1	1	0	2
Research Scientist	11	10	14	9	44
Sales Executive	16	9	18	12	55
Sales Representative	7	10	9	7	33
Total	62	46	71	50	229