

Food & Beverage Sale Analysis Dashboard

ProductCateg...

Drink

Food

Channel

Distributor

Online

Retail

Quarter

Qtr 1

Qtr 2

Qtr 3

Qtr 4

Total Revenue

\$17.9M

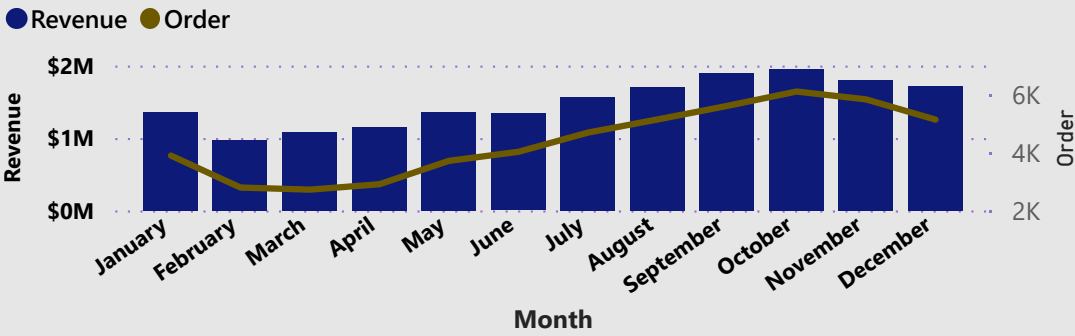
ATP

\$340.7

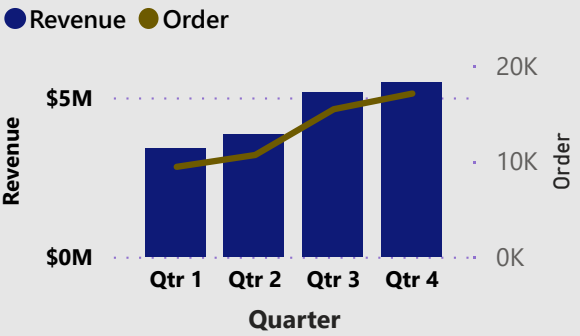
Order

52.6K

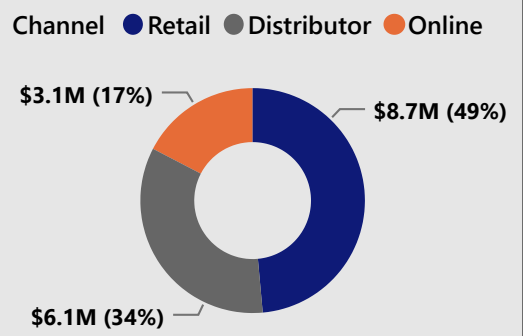
Revenue and Order by Month



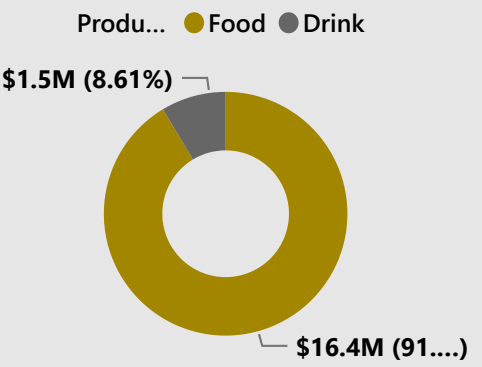
Revenue and Order by Quarter



Revenue by Channel



Revenue by ProductCategory




Salesperson	Order	ATP	Revenue
Carla Ferreira	9570	\$491.9	\$4,707,402.6
Julio Lima	10022	\$329.4	\$3,301,482.3
Gustavo Gomes	6790	\$360.4	\$2,447,136.2
Felipe Goncalves	6285	\$266.7	\$1,676,337.1
Leonardo Cardoso	5901	\$272.4	\$1,607,711.7
Isabella Sousa	1772	\$491.1	\$870,301.8
Kaua Araujo	2429	\$338.2	\$821,424.6
Mateus Costa	2767	\$283.8	\$785,240.6
Gustavo Gomes	3487	\$366.8	\$664,173.3
Total	52560	\$340.7	\$17,909,232.5

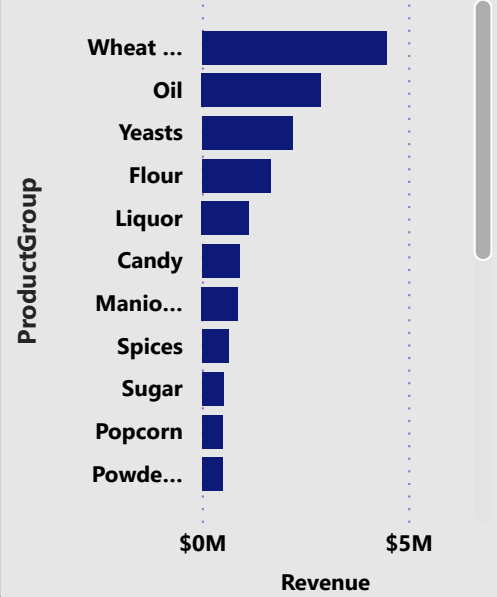
Revenue by Salesperson



Order by Salesperson



Revenue by ProductGroup



Order by ProductCategory

