



SALES DASHBOARD

2019



City

All



Revenue

34,492.04K



Sales Qty

209K



Profit Margin

58.83%

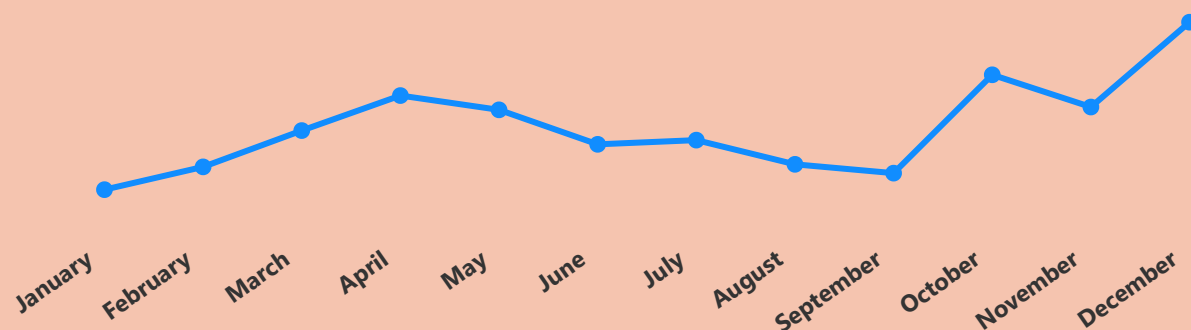
Product

All

Month

- ☐ January
- ☐ February
- ☐ March
- ☐ April
- ☐ May
- ☐ June
- ☐ ...

Sales by Month



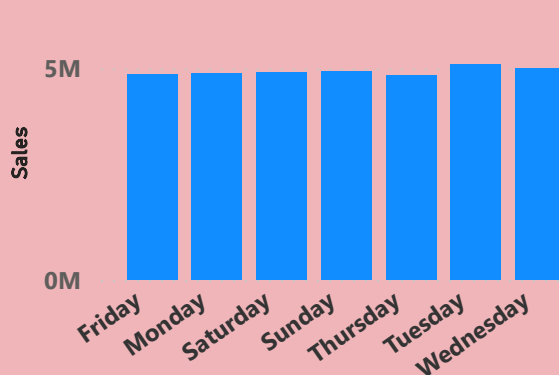
Top 5 Cities by Sales



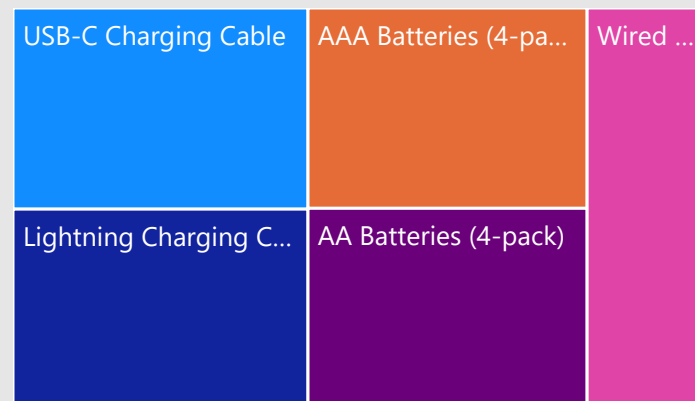
Day Name

- ☐ Wednesday
- ☐ Tuesday
- ☐ Thursday
- ☐ Sunday
- ☐ Saturday
- ☐ Monday
- ☐ Friday

Sum of Sales by Day Name



Top 5 Product by Sales Count



Top 5 Best Selling Product

