



Tata Open  
3.28M

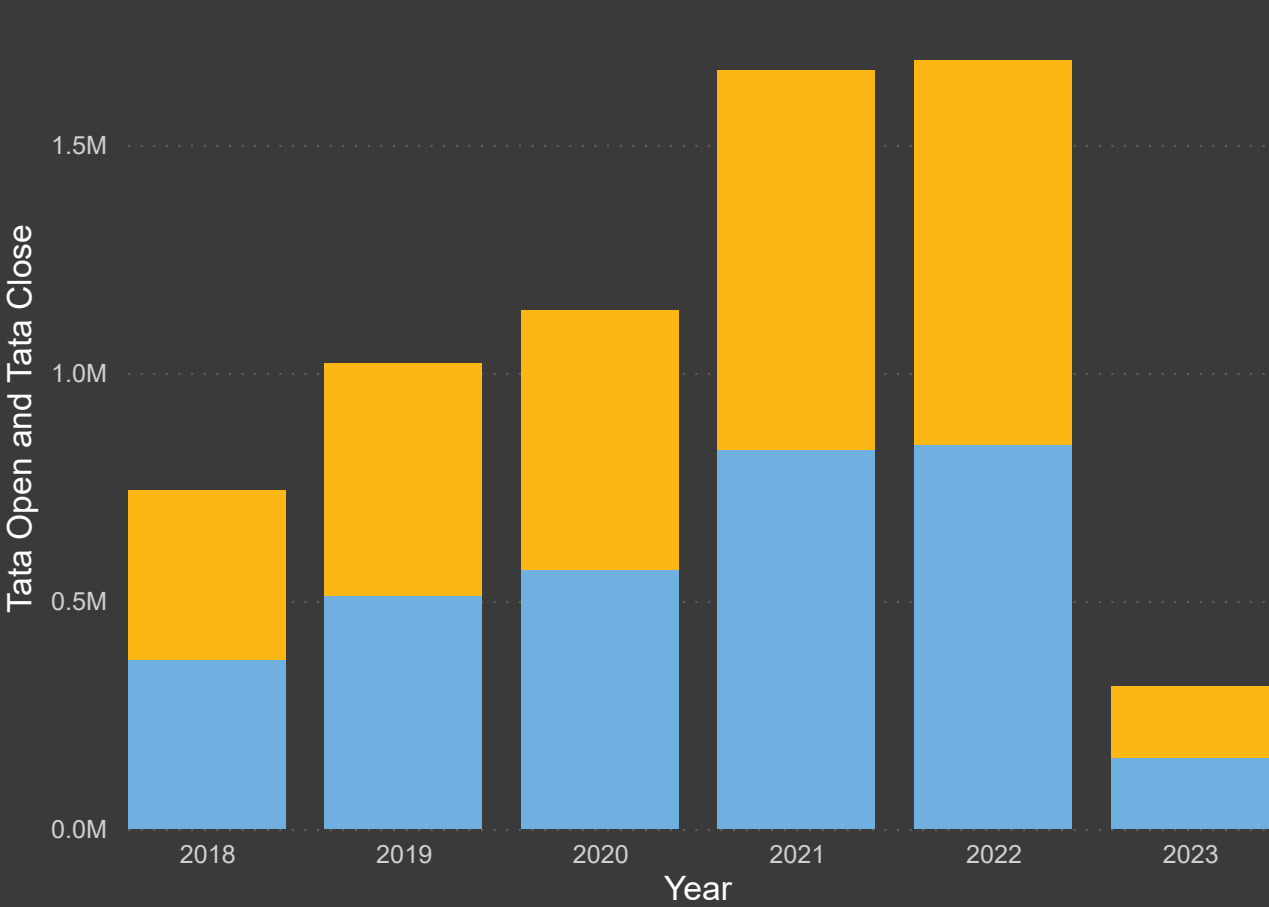
Tata Close  
3.28M

Tata High  
3.32M

Tata Low  
3.25M

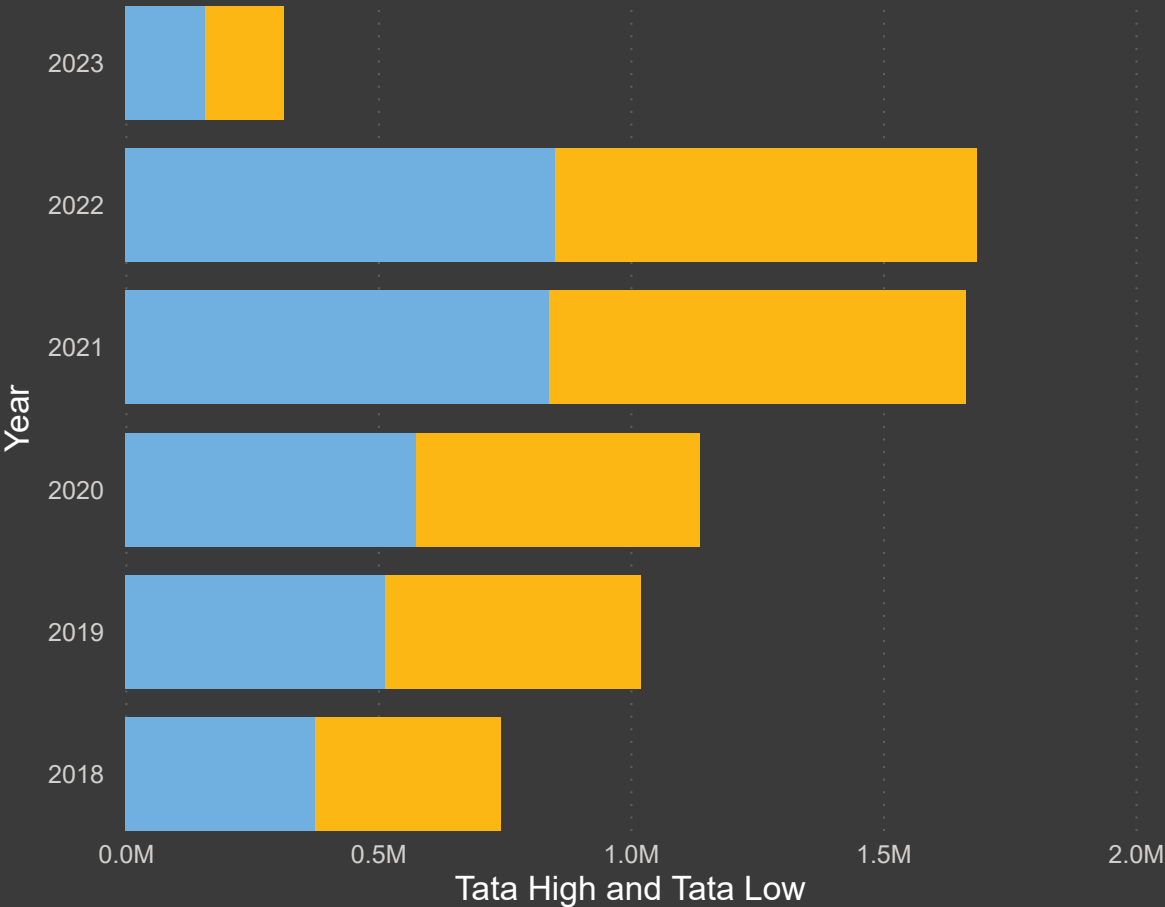
Tata Consultancy Market Summary

Tata Open Tata Close

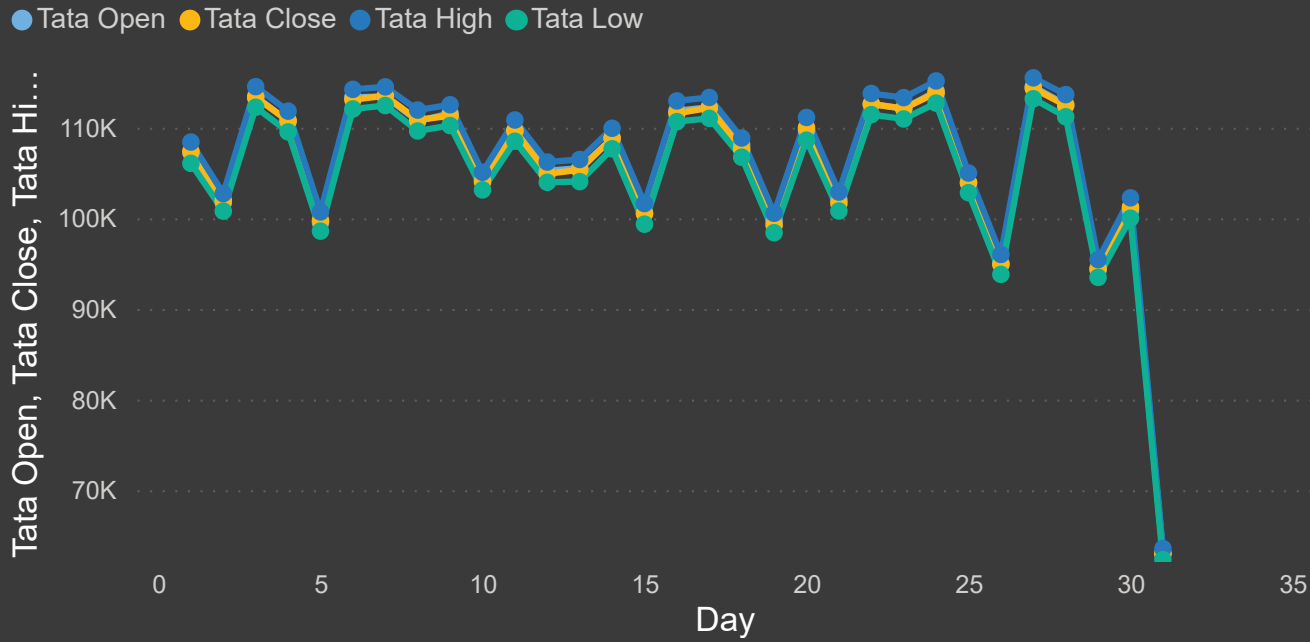


Tata Consultancy Market Summary

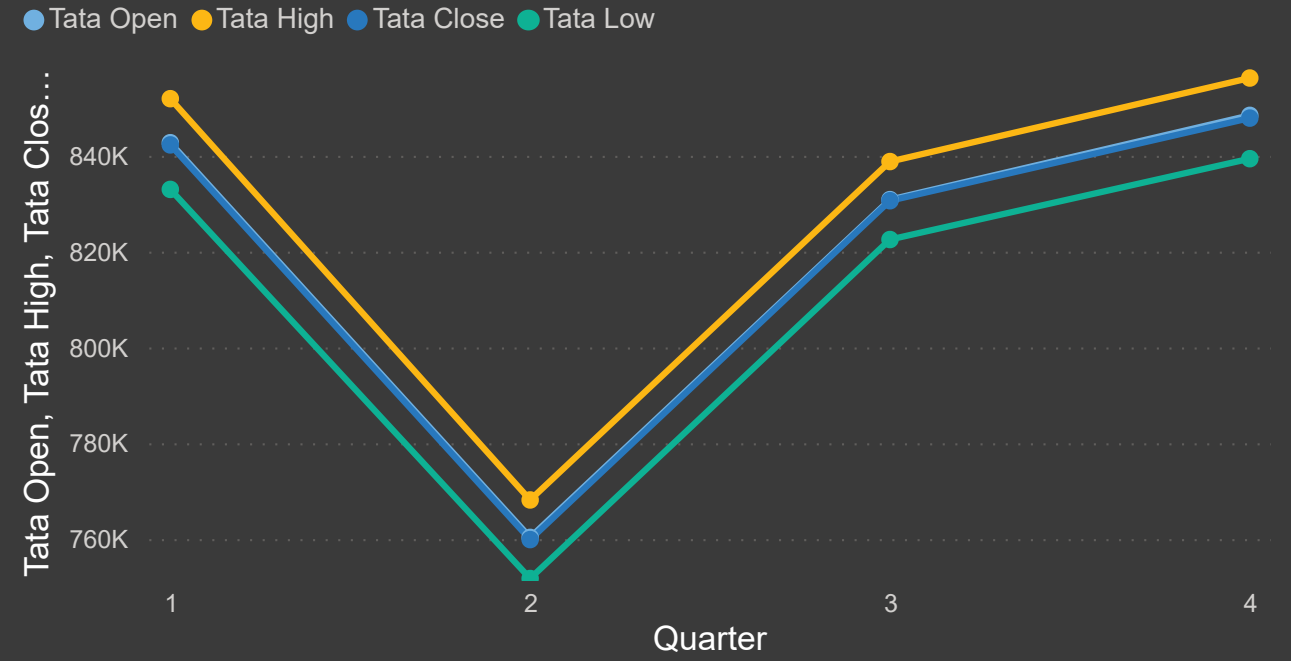
Tata High Tata Low



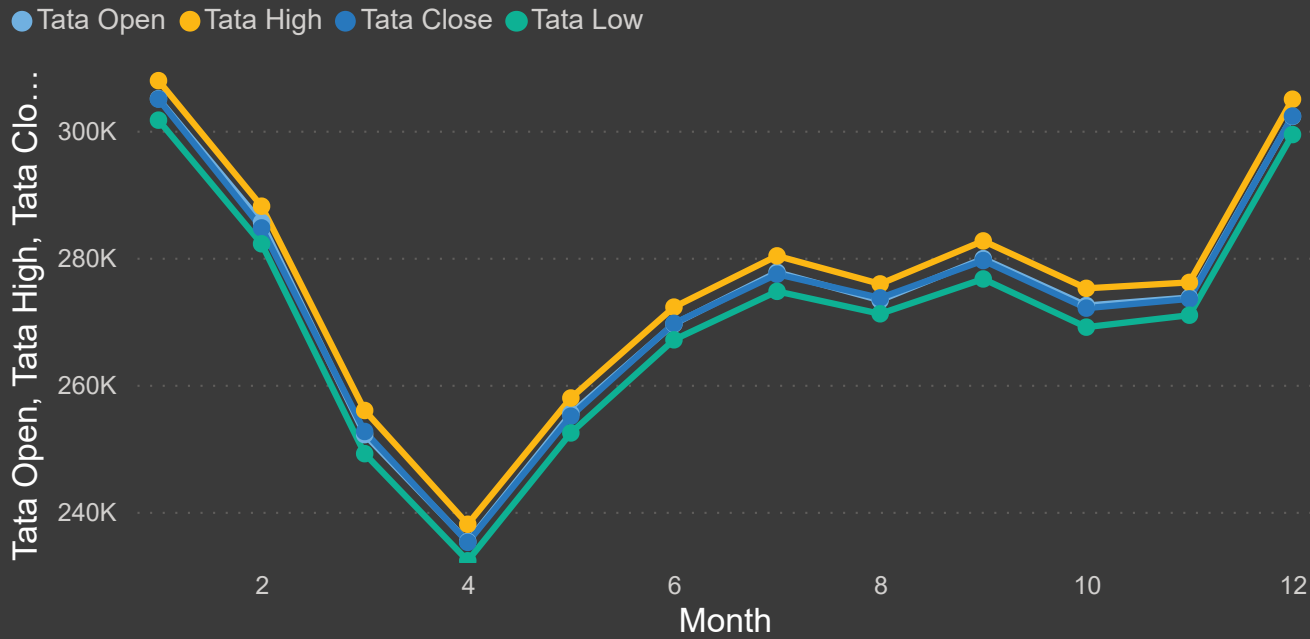
Tata Stock Day



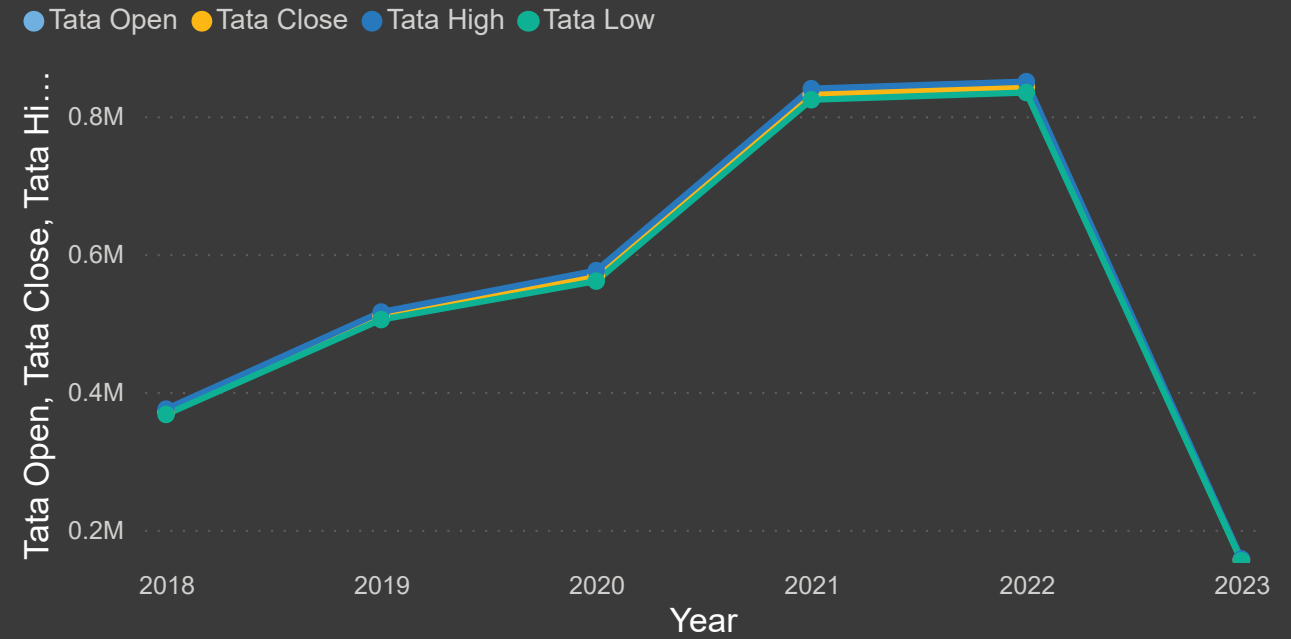
Tata Stock Quarter



Tata Stock Month



Tata Stock Year



Date	Year	Quarter	Month	Day	Tata Open	Tata Close	Tata High	Tata Low
1/17/2022	2022	1	1	17	3,992.70	4,019.15	4,043.00	3,962.30
1/18/2022	2022	1	1	18	4,033.95	3,990.60	4,041.70	3,980.00
1/14/2022	2022	1	1	14	3,877.85	3,968.15	3,977.00	3,860.05
9/15/2021	2021	3	9	15	3,882.10	3,954.55	3,980.00	3,866.00
10/8/2021	2021	4	10	8	3,925.00	3,935.65	3,989.90	3,900.00
1/11/2022	2022	1	1	11	3,856.00	3,915.90	3,925.00	3,856.00
1/19/2022	2022	1	1	19	4,012.00	3,914.65	4,012.00	3,910.50
9/16/2021	2021	3	9	16	3,930.00	3,903.30	3,981.75	3,892.10
1/13/2022	2022	1	1	13	3,918.00	3,897.90	3,923.00	3,857.00
10/7/2021	2021	4	10	7	3,830.00	3,892.90	3,899.00	3,820.05
9/14/2021	2021	3	9	14	3,849.95	3,885.90	3,896.50	3,825.00
1/4/2022	2022	1	1	4	3,831.10	3,884.75	3,889.15	3,811.70
1/10/2022	2022	1	1	10	3,978.00	3,879.85	3,978.00	3,861.00
9/24/2021	2021	3	9	24	3,890.00	3,871.30	3,944.40	3,855.00
9/23/2021	2021	3	9	23	3,870.00	3,869.25	3,879.00	3,835.00
9/21/2021	2021	3	9	21	3,858.00	3,862.95	3,871.55	3,821.65
9/22/2021	2021	3	9	22	3,862.50	3,862.15	3,896.85	3,852.45
1/5/2022	2022	1	1	5	3,865.00	3,860.95	3,870.00	3,812.40
1/12/2022	2022	1	1	12	3,925.00	3,859.90	3,929.00	3,836.55
2/2/2022	2022	1	2	2	3,827.90	3,856.20	3,864.00	3,800.65
1/7/2022	2022	1	1	7	3,820.00	3,853.50	3,864.90	3,796.40
Total		3102	8072	19491	3,282,408.75	3,280,687.32	3,315,146.94	3,246,703.48