

# Churn Analysis Dashboard



20.37%

Churn Rate

2037

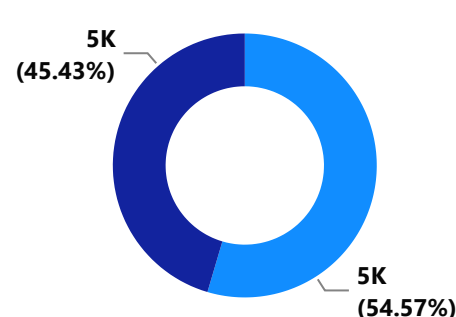
lost customers

10000

customers

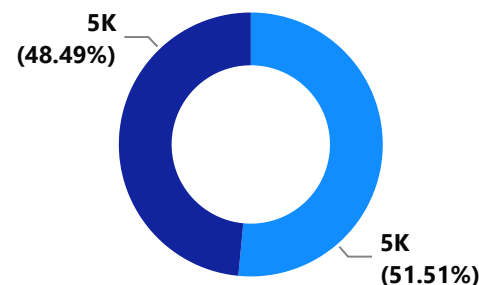
customers by Gender

Gender: Male (Blue), Female (Dark Blue)



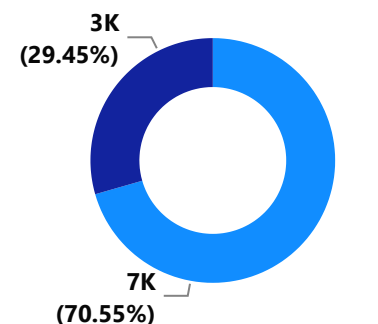
customers by Active Member

Active Member: Active (Blue), Inactive (Dark Blue)



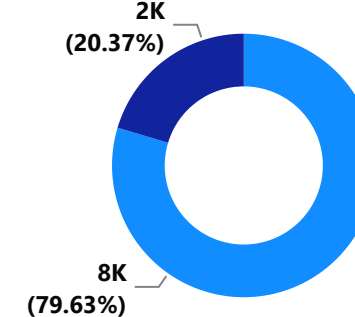
customers by Credit Card Holder

Credit Card Holder: Owns (Blue), Not Owns (Dark Blue)



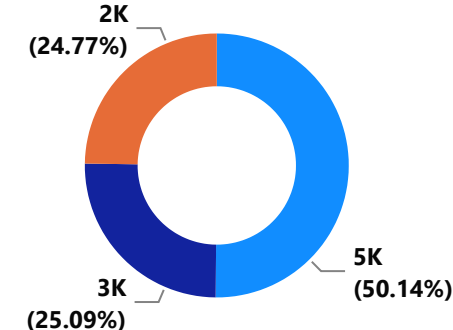
customers by Churn Status

Churn Status: Not Churned (Blue), Churned (Dark Blue)



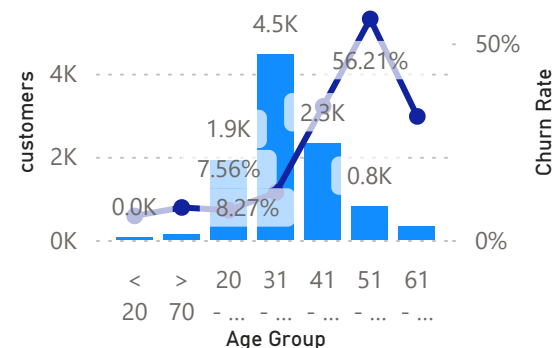
customers by Country

Country: France (Blue), Germany (Dark Blue), Spain (Orange)



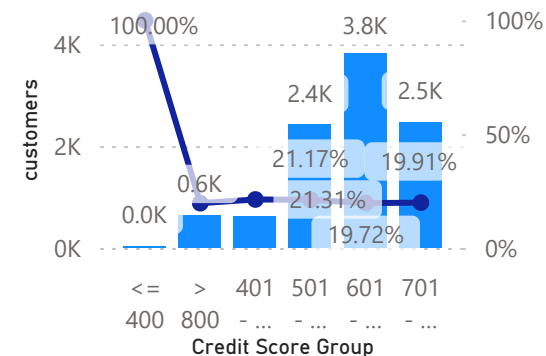
customers and Churn Rate by Age Group

Legend: customers (Blue bars), Churn Rate (Dark Blue line)



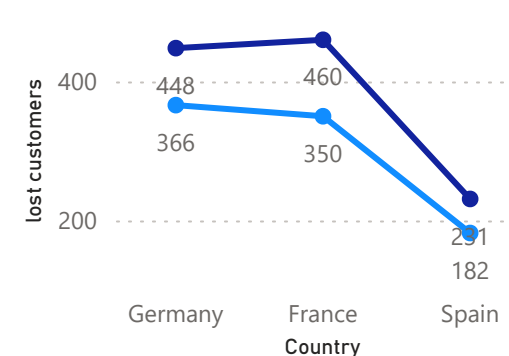
customers and Churn Rate by Credit Score Group

Legend: customers (Blue bars), Churn Rate (Dark Blue line)



lost customers by Country and Gender

Gender: Female (Dark Blue line), Male (Blue line)



customers by Product Name

