

E-commerce Performance Analytics Dashboard

3660

Number of Customers

757.28K

Total Revenue (\$)

3660

Total Sales

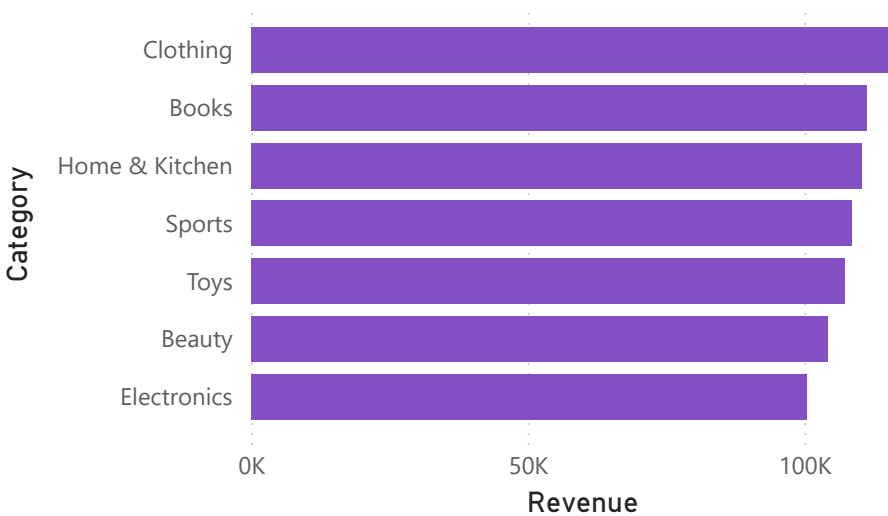
18.83

Average Discount (%)

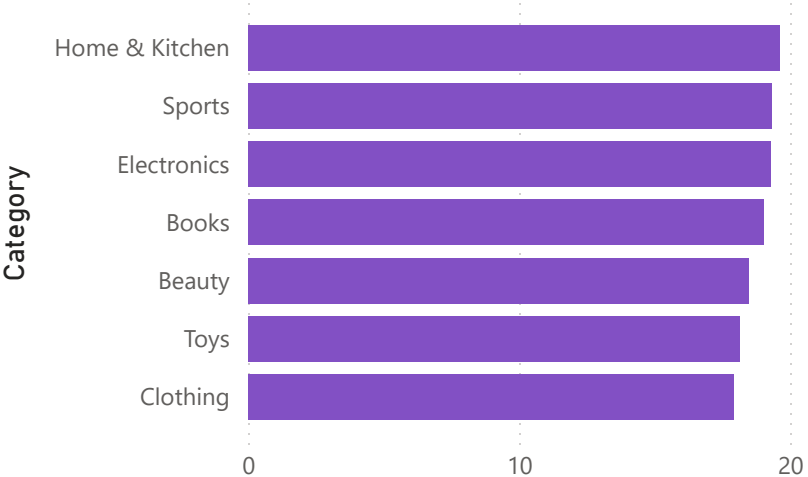
206.91

Average Order Value

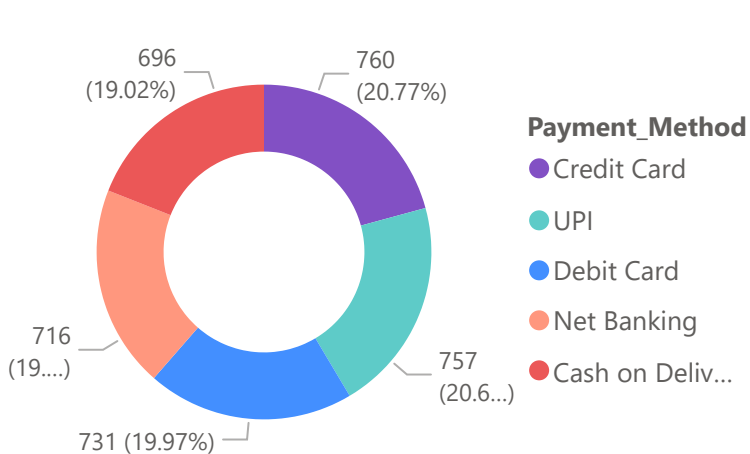
Revenue by Category



Average of Discount (%) by Category



Customers by Payment_Method



Day	January	February	March	April	May	June	July	August	September	October	November	Total
1	7	10	13	9	8	19	11	3	12	11	9	112
2	17	6	9	11	11	13	6	11	10	14	12	120
3	9	11	8	9	10	10	11	8	13	9	12	110
4	10	10	11	14	7	19	5	11	10	15	12	124
5	12	13	13	15	8	11	7	9	9	13	13	123
6	8	6	7	9	8	8	5	17	7	10	8	93
7	14	9	10	13	10	12	15	13	12	14	9	131
8	9	9	11	13	16	8	10	14	9	9	12	120
Total	340	308	355	362	333	323	346	344	342	362	245	3660

Average of Discount (%)

Revenue (\$) by Month

