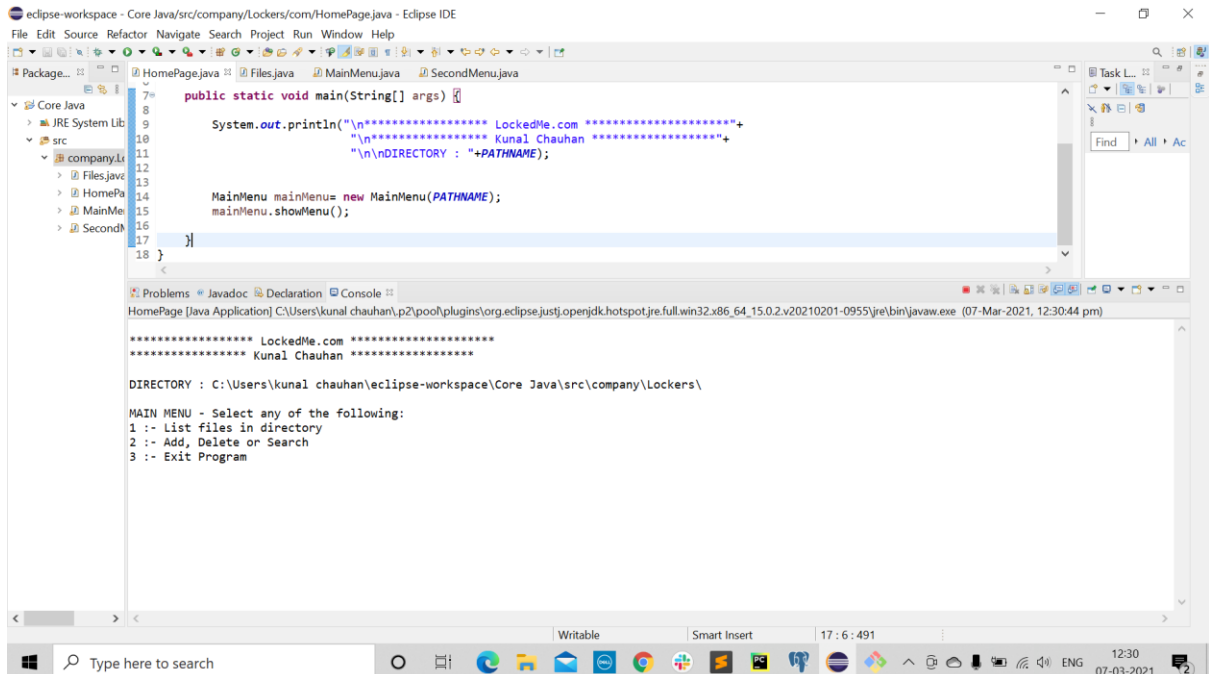


Project Phase 1

Home Page of my Project



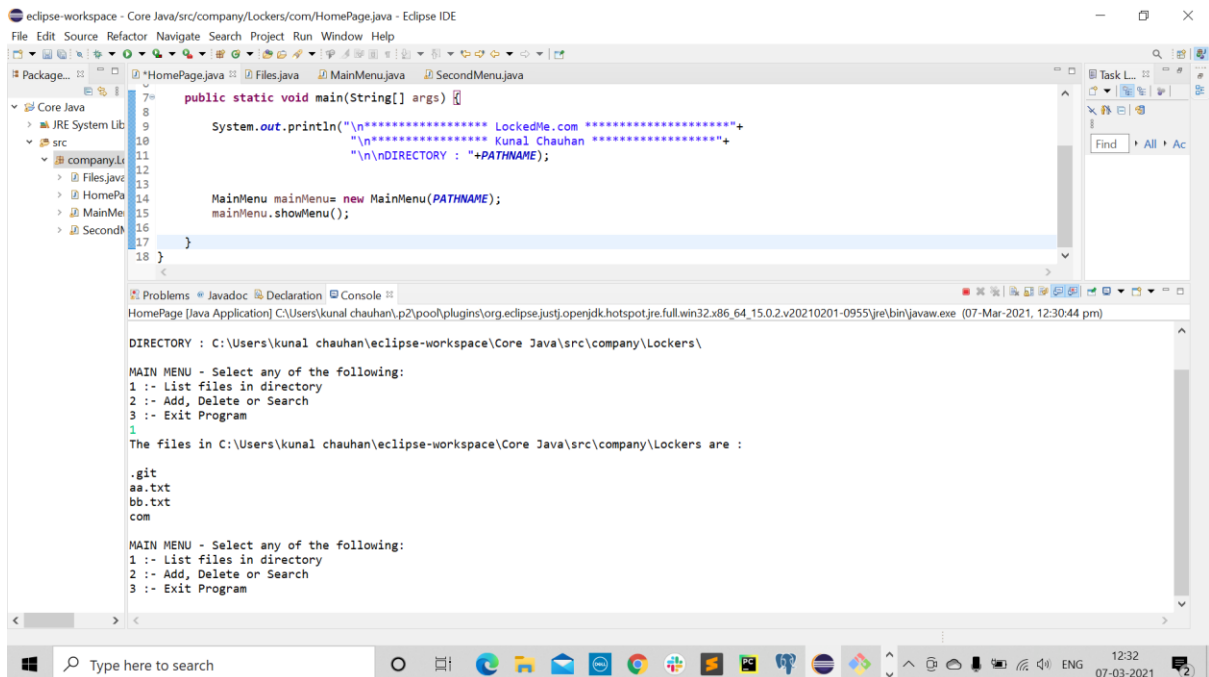
The screenshot shows the Eclipse IDE with the `HomePage.java` file open. The code defines a `MainMenu` class and a `main` method. The console output shows the program's execution, including the directory path and the main menu options.

```
public static void main(String[] args) {  
    System.out.println("\n***** LockedMe.com *****"+  
        "\n***** Kunal Chauhan *****"+  
        "\n\nDIRECTORY : "+PATHNAME);  
  
    MainMenu mainMenu= new MainMenu(PATHNAME);  
    mainMenu.showMenu();  
}
```

Console Output:

```
***** LockedMe.com *****  
***** Kunal Chauhan *****  
  
DIRECTORY : C:\Users\kunal chauhan\workspace\Core Java\src\company\Lockers\  
  
MAIN MENU - Select any of the following:  
1 :- List files in directory  
2 :- Add, Delete or Search  
3 :- Exit Program
```

List of files in the Directory



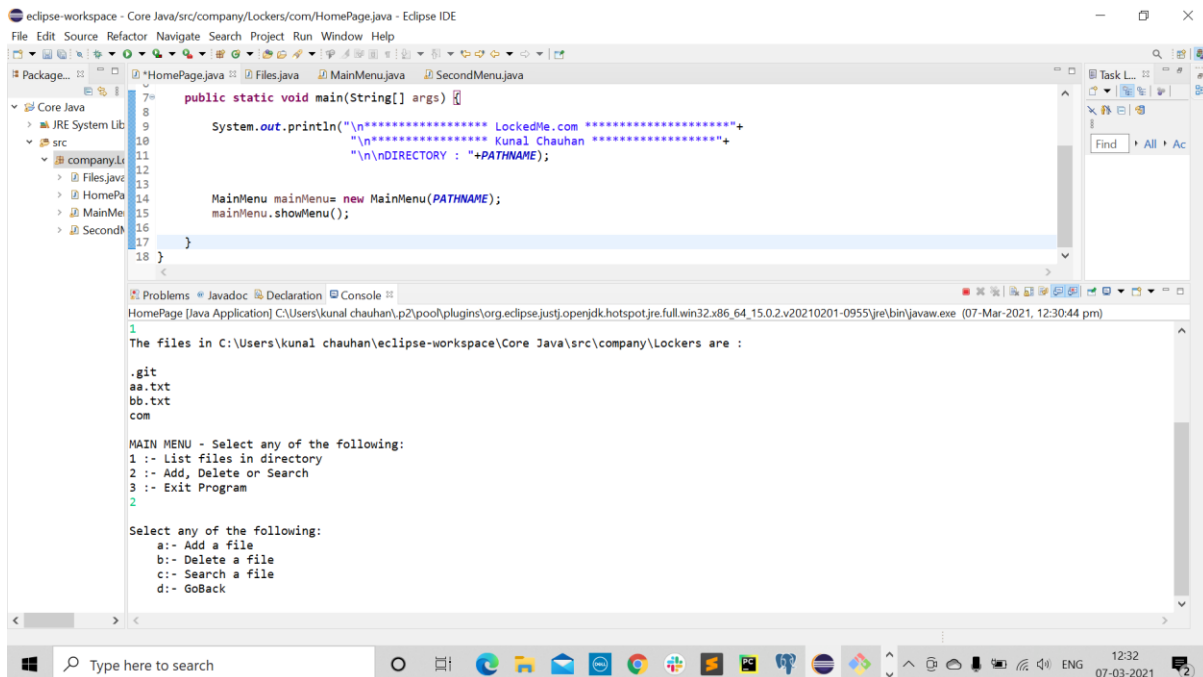
The screenshot shows the Eclipse IDE with the `HomePage.java` file open. The console output shows the program's execution, including the directory path and the main menu options. The output also lists the files in the directory: `.git`, `aa.txt`, `bb.txt`, and `com`.

```
public static void main(String[] args) {  
    System.out.println("\n***** LockedMe.com *****"+  
        "\n***** Kunal Chauhan *****"+  
        "\n\nDIRECTORY : "+PATHNAME);  
  
    MainMenu mainMenu= new MainMenu(PATHNAME);  
    mainMenu.showMenu();  
}
```

Console Output:

```
DIRECTORY : C:\Users\kunal chauhan\workspace\Core Java\src\company\Lockers\  
  
MAIN MENU - Select any of the following:  
1 :- List files in directory  
2 :- Add, Delete or Search  
3 :- Exit Program  
1  
The files in C:\Users\kunal chauhan\workspace\Core Java\src\company\Lockers are :  
  
.git  
aa.txt  
bb.txt  
com  
  
MAIN MENU - Select any of the following:  
1 :- List files in directory  
2 :- Add, Delete or Search  
3 :- Exit Program
```

List of actions you can perform



```
public static void main(String[] args) {  
    System.out.println("\n***** LockedMe.com *****"  
        + "\n***** Kunal Chauhan *****"  
        + "\n\nDIRECTORY : "+PATHNAME);  
  
    MainMenu mainMenu= new MainMenu(PATHNAME);  
    mainMenu.showMenu();  
}
```

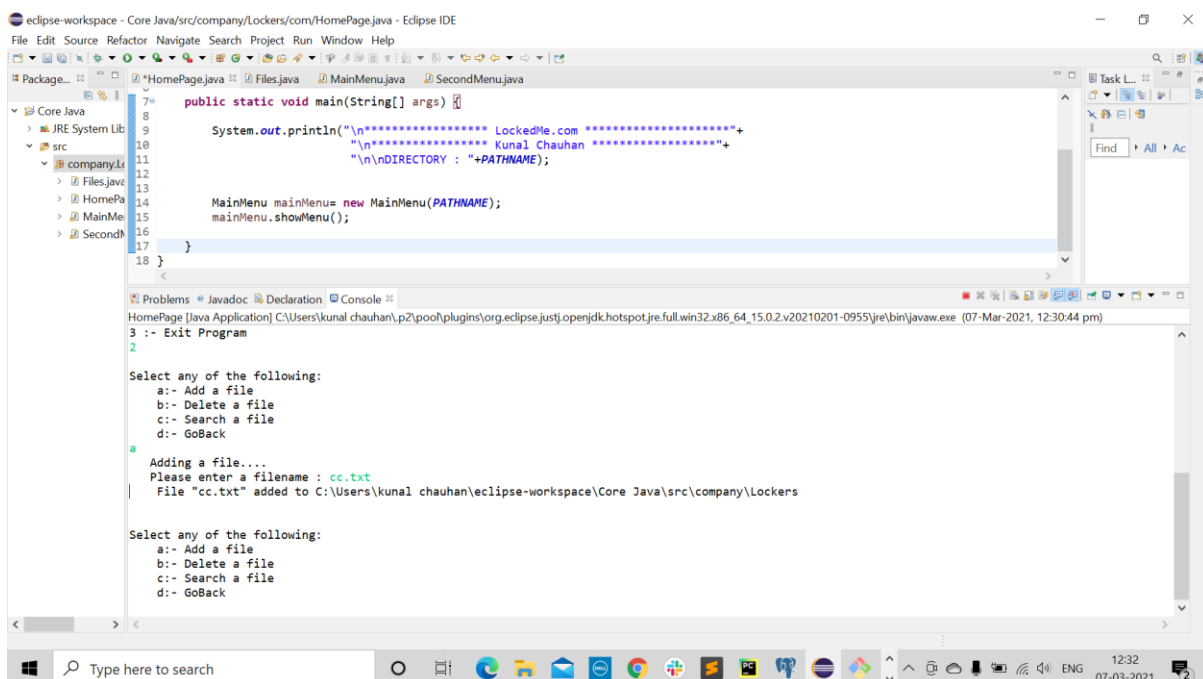
The files in C:\Users\kunal chauhan\workspace\Core Java\src\company\Lockers are :

.git
aa.txt
bb.txt
com

MAIN MENU - Select any of the following:
1 :- List files in directory
2 :- Add, Delete or Search
3 :- Exit Program
2

Select any of the following:
a:- Add a file
b:- Delete a file
c:- Search a file
d:- GoBack

Select the action for adding files to your directory and give the desired name to your files



```
public static void main(String[] args) {  
    System.out.println("\n***** LockedMe.com *****"  
        + "\n***** Kunal Chauhan *****"  
        + "\n\nDIRECTORY : "+PATHNAME);  
  
    MainMenu mainMenu= new MainMenu(PATHNAME);  
    mainMenu.showMenu();  
}
```

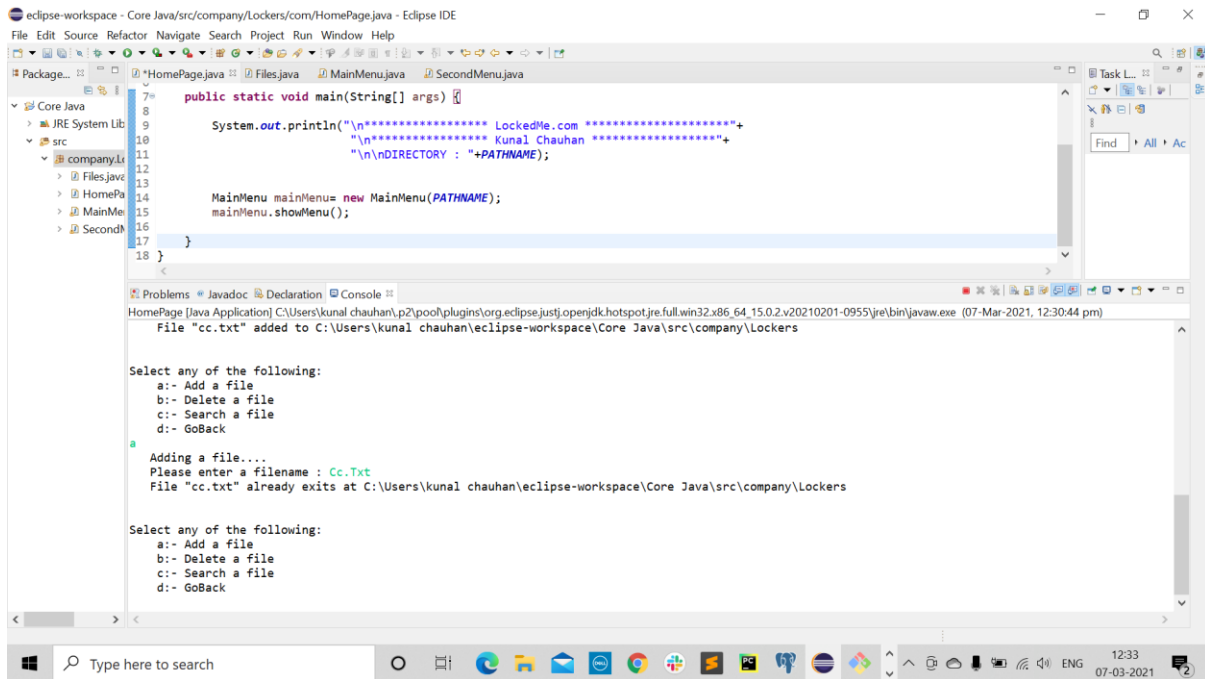
3 :- Exit Program

Select any of the following:
a:- Add a file
b:- Delete a file
c:- Search a file
d:- GoBack

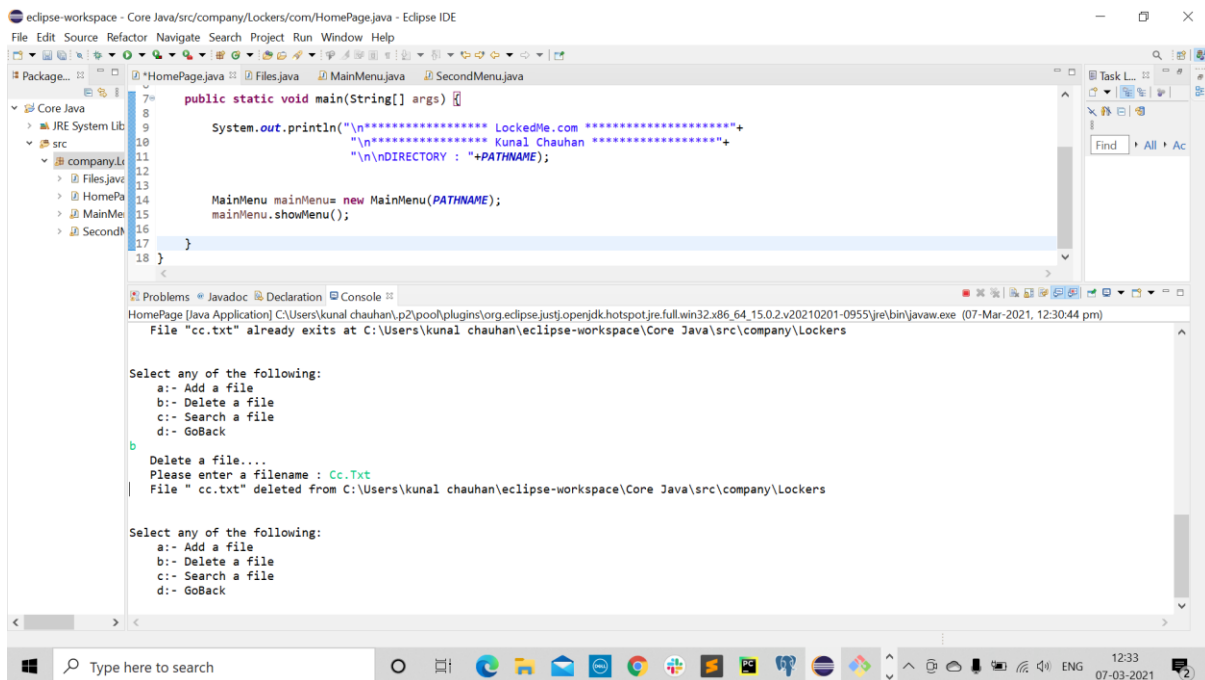
Adding a file....
Please enter a filename : cc.txt
File "cc.txt" added to C:\Users\kunal chauhan\workspace\Core Java\src\company\Lockers

Select any of the following:
a:- Add a file
b:- Delete a file
c:- Search a file
d:- GoBack

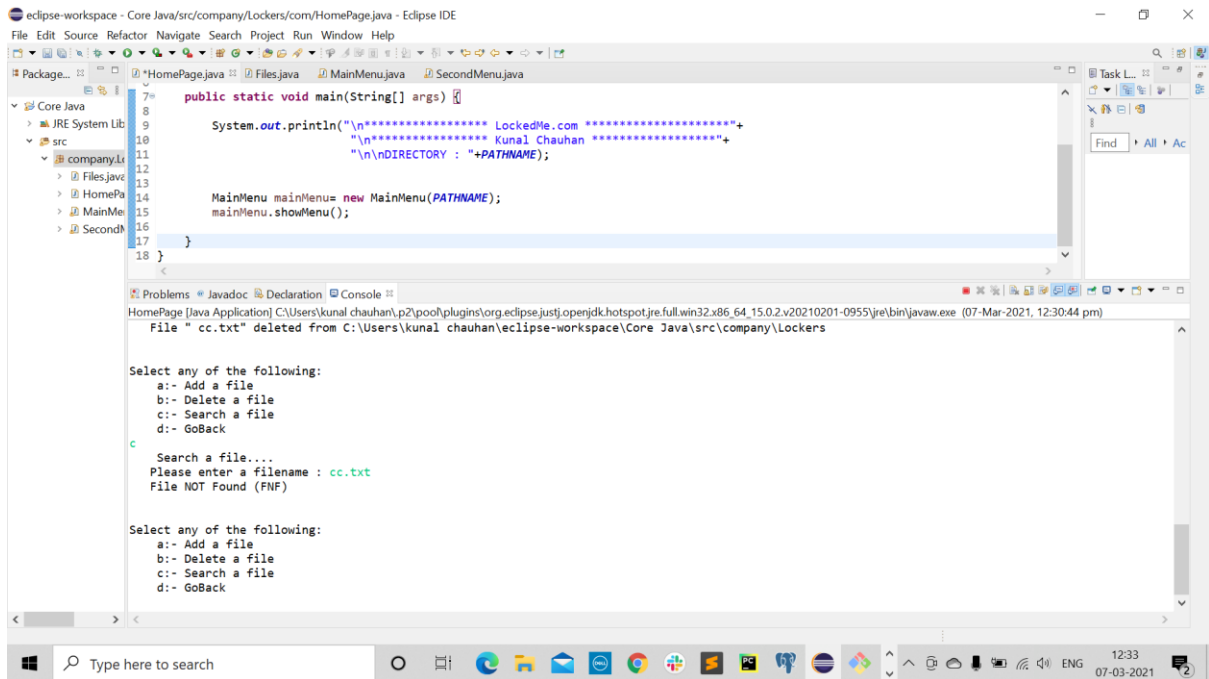
Select the action for “searching” the existing files



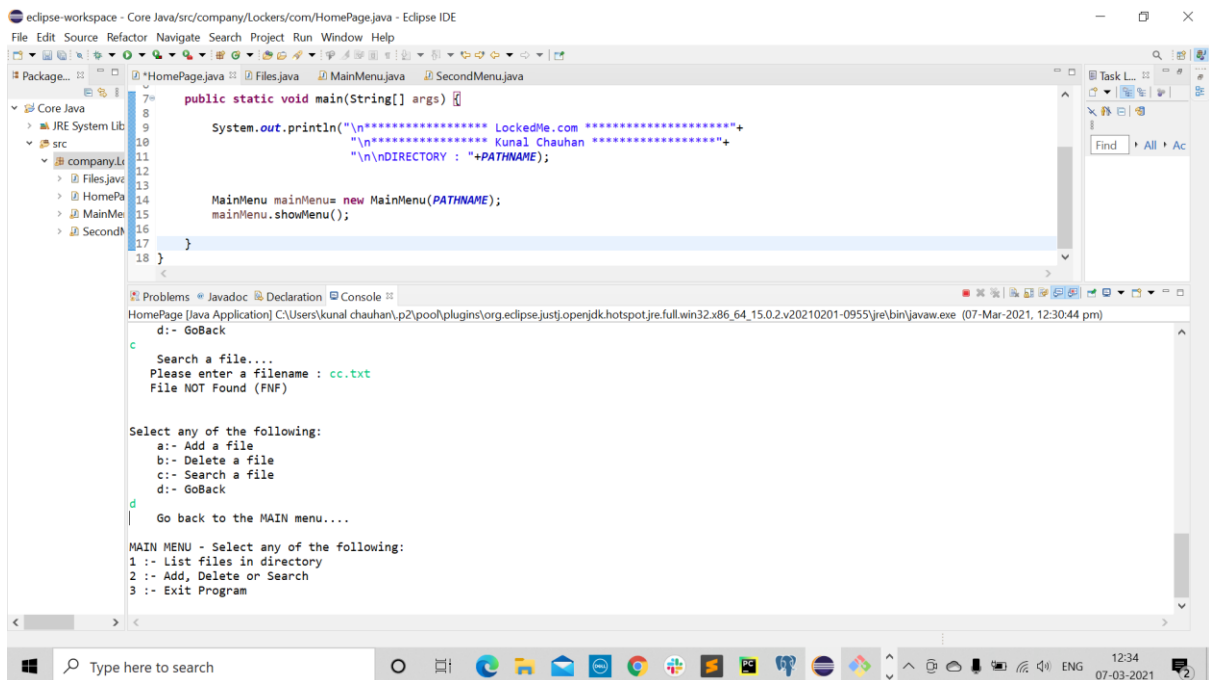
Select the action for “delete” file



Search for the deleted file



Select the action of “Go Back”



Select the option of “Exit Program”

