

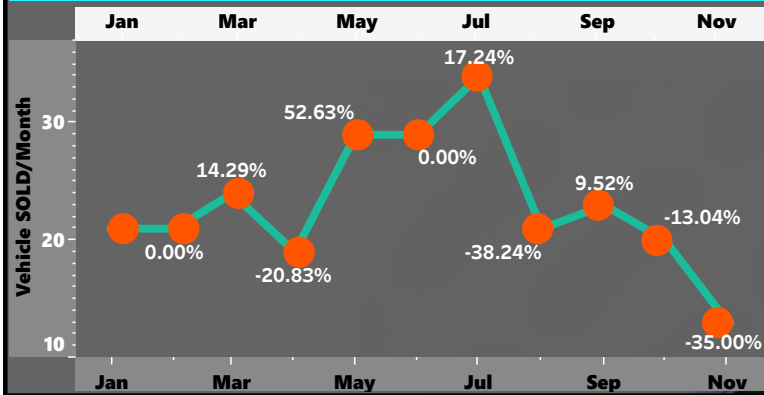


# EV SALES DASHBOARD (2023)




Total Car Sold 2023	AVG. MONTHLY SALES	AVG. WEEKLY SALES	AVG. DAILY SALES	TOTAL BRANDS	TOTAL REGIONS
275	23	5	1	9	6

## TOTAL EV'S SOLD IN 2023



Region	SUV	Hatchback	Truck	Crossover	Coupe	Sedan
Africa	13	24	13	9	7	8
North America	11	22	13	7	13	5
Oceania	17	17	12	11	11	10
Asia	6	12	6	2	2	4
South America	3	6	1		1	2
Europe	1	4				2

## Vehicle Sold by Brand



### Vehicle Solds



### Brand

- BMW
- BYD
- Ford
- Hyundai
- Kia
- Nissan
- Tesla
- Toyota
- Volkswagen

### Choose Month

- ☒ January 2023
- ☒ February 2023
- ☒ March 2023
- ☒ April 2023
- ☒ May 2023
- ☒ June 2023
- ☒ July 2023
- ☒ August 2023
- ☒ September 2023
- ☒ October 2023
- ☒ November 2023
- ☒ December 2023

### Choose Month

January 2023 to Novembe..



### Total Car Sold 2023

**AVG. MONTHLY SALES****AVG. WEEKLY SALES****AVG. DAILY SALES**

TOTAL BRANDS

TOTAL REGIONS

275

23

5

1

9

6

## Fast Charging

☐ No  
☐ Yes

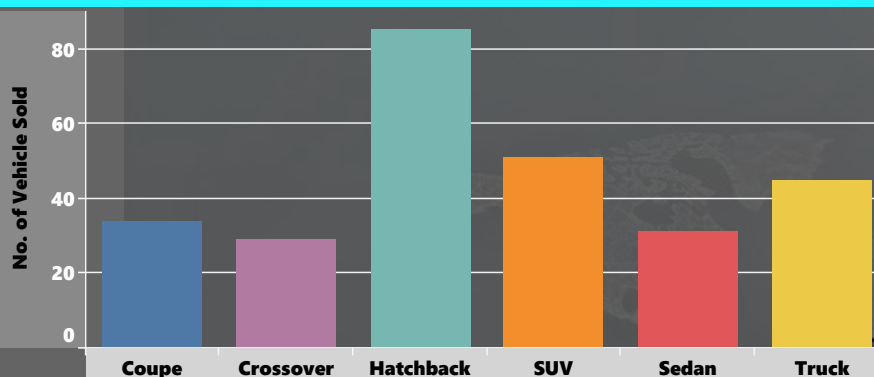
### Vehicle Type

- ☒ Coupe
- ☒ Crossover
- ☒ Hatchback
- ☒ Sedan
- ☒ SUV
- ☒ Truck

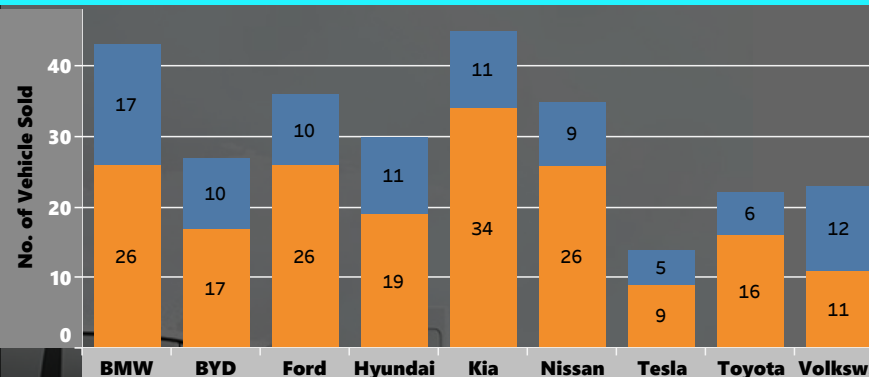
## Choose Charging

- ☒ No
  - ☒ Yes

### Type of EV's Sold in 2023



## Fast vs Slow Charging by Brand



### Charging Speed by Brand (Fast vs Slow)

